LCFF Budget Overview for Parents

Local Educational Agency (LEA) Name: Sanger Academy Charter

CDS Code: 10-62414-6117873

School Year: 2021-22 LEA contact information:

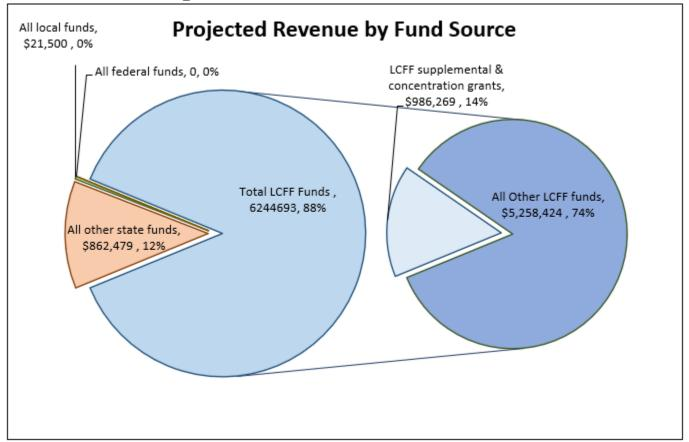
Mark Coleman

Principal

(559) 524-6521

School districts receive funding from different sources: state funds under the Local Control Funding Formula (LCFF), other state funds, local funds, and federal funds. LCFF funds include a base level of funding for all LEAs and extra funding - called "supplemental and concentration" grants - to LEAs based on the enrollment of high needs students (foster youth, English learners, and low-income students).

Budget Overview for the 2021-22 School Year

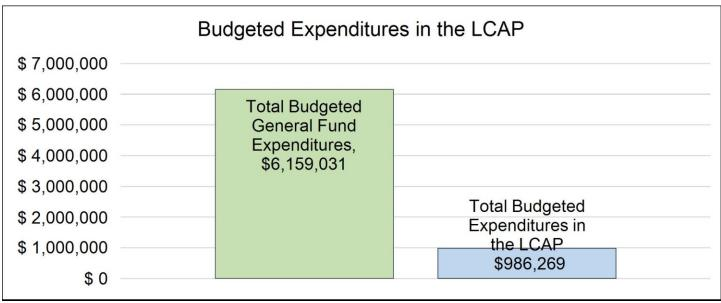


This chart shows the total general purpose revenue Sanger Academy Charter expects to receive in the coming year from all sources.

The total revenue projected for Sanger Academy Charter is \$7,128,672, of which \$6,244,693 is Local Control Funding Formula (LCFF), \$862,479 is other state funds, \$21,500 is local funds, and \$0 is federal funds. Of the \$6,244,693 in LCFF Funds, \$986,269 is generated based on the enrollment of high needs students (foster youth, English learner, and low-income students).

LCFF Budget Overview for Parents

The LCFF gives school districts more flexibility in deciding how to use state funds. In exchange, school districts must work with parents, educators, students, and the community to develop a Local Control and Accountability Plan (LCAP) that shows how they will use these funds to serve students.



This chart provides a quick summary of how much Sanger Academy Charter plans to spend for 2021-22. It shows how much of the total is tied to planned actions and services in the LCAP.

Sanger Academy Charter plans to spend \$6,159,031 for the 2021-22 school year. Of that amount, \$986,269 is tied to actions/services in the LCAP and \$5,172,762 is not included in the LCAP. The budgeted expenditures that are not included in the LCAP will be used for the following:

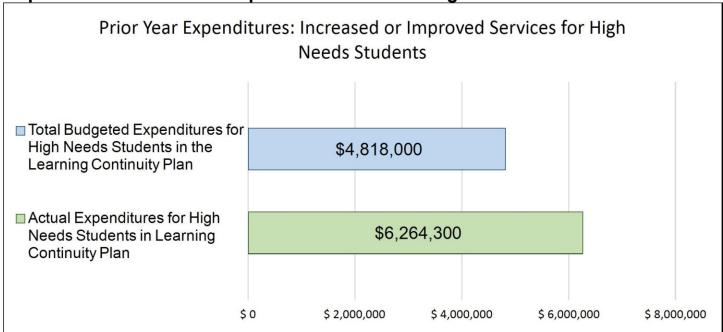
Base Services for Sanger Unified include on-going operating costs to maintain existing programs and services to students such as teachers; administrators; instructional supplies; technology; clerical support; salaries, statutory costs and benefits; co-curricular and extra-curricular programs; Alternative Education; and pupil assessment. On-going operating costs to maintain existing programs and support services to students such as Special Friends, Guidance Learning Specialists, Counselors, Psychologists, Nurses and Health assistants. Provide services to students with Individual Education Plans (IEPs) or otherwise qualifying for special education programs/services. Elementary and Secondary Athletic Programs, including coaches, supplies and equipment, and transportation to and from game venues Provide initial career technical education courses at high school including supplies, equipment, facilities and some staff. District Operations including Business, Human Resources, Facilities and Grounds Maintenance, Data Management, and other centralized district operations

Increased or Improved Services for High Needs Students in the LCAP for the 2021-22 School Year

In 2021-22, Sanger Academy Charter is projecting it will receive \$986,269 based on the enrollment of foster youth, English learner, and low-income students. Sanger Academy Charter must describe how it intends to increase or improve services for high needs students in the LCAP. Sanger Academy Charter plans to spend \$986,269 towards meeting this requirement, as described in the LCAP.

LCFF Budget Overview for Parents

Update on Increased or Improved Services for High Needs Students in 2020-21



This chart compares what Sanger Academy Charter budgeted last year in the Learning Continuity Plan for actions and services that contribute to increasing or improving services for high needs students with what Sanger Academy Charter estimates it has spent on actions and services that contribute to increasing or improving services for high needs students in the current year.

In 2020-21, Sanger Academy Charter's Learning Continuity Plan budgeted \$4,818,000 for planned actions to increase or improve services for high needs students. Sanger Academy Charter actually spent \$6,264,300 for actions to increase or improve services for high needs students in 2020-21.



Annual Update for Developing the 2021-22 Local Control and **Accountability Plan**

Annual Update for the 2019–20 Local Control and Accountability Plan Year

LEA Name	Contact Name and Title	Email and Phone
Sanger Academy Charter	Mark Coleman Principal	mark_coleman@sangerusd.net (559) 524-6521

The following is the local educational agency's (LEA's) analysis of its goals, measurable outcomes and actions and services from the 2019-20 Local Control and Accountability Plan (LCAP).

Goal 1

Goal 1

The district will provide a high quality educational system to raise the academic achievement of ALL students.

State and/or Local Priorities addressed by this goal:

State Priorities: Priority 1: Basic (Conditions of Learning)

Priority 2: State Standards (Conditions of Learning)

Priority 4: Pupil Achievement (Pupil Outcomes)

Priority 7: Course Access (Conditions of Learning)

Priority 8: Other Pupil Outcomes (Pupil Outcomes)

Local Priorities:

Annual Measurable Outcomes

Expected	Actual
Metric/Indicator 1. Students provided sufficient access to standards aligned curricular materials as measured by local indicator self-reflection tool.	Goal Met: 100% of students have access to standards aligned curricular materials as measured by local indicator self-reflection tool.
(Priority 1)	
19-20 100% sufficient access to standard aligned curricular materials	
Baseline 100% sufficient access to standard aligned curricular materials	
Metric/Indicator 2. Implementation of the CA state standards as measured by the state self-reflection tool.	Goal Met: Average score of all measures on the state reflection tool is 3.78
(Priority 2)	
19-20	

Expected	Actual
Positive growth from 2018-19 LCAP data	
Metric also measures EL access to standards including ELD standards.	
Baseline Average score of all measures state reflection tool is 3.76	
Metric/Indicator 3. CAASPP Student Average Distance from Level 3 in English Language Arts (ELA) for all students including applicable Student Groups	N/A for 19-20 (CAASPP Waived)
(Priority 4)	
19-20 Positive Growth from 2018-19 LCAP data year for all students including applicable Student Groups	
Baseline CAASPP English Language Arts Average Distance from Level 3 • ALL - Low (-21.5) • African Am - Low (-33.9) • Asian - Medium (8.1) • EL - Low (-41.9) • Hispanic - Low (-31.9) • Homeless - *	
Metric/Indicator 4. CAASPP Student Average Distance from Level 3 in Mathematics for all students including applicable Student Groups	N/A for 19-20 (CAASPP Waived)

19-20 Positive Growth from 2018-19 LCAP data year for all students including applicable Student Groups Baseline CAASPP Mathematics Average Distance from Level 3 • ALL - Low (-34.6) • African Am - Low (-48)	Actual
 ALL - Low (-34.6) African Am - Low (-48) Asian - High (0.6) EL - Low (-54) Hispanic - Low (-46.1) Homeless - * Multiple - High (0.9) SED - Low (-44) 	
Metric/Indicator 5. A-G Completion rates for all students including applicable Student Groups	19-20 A-G Rates ALL: 48% African Am: 43%
(Priority 4)	Asian: 75% EL: 11%
19-20 Positive Growth from 2018-19 LCAP for all students including applicable Student Groups Baseline A-G Rates -	Hispanic: 43% Homeless: * Multiple: * SED: 45% SWD: 6% White: 58%
ALL: 48% African Am: 50% Asian: 75% EL: 45% Hispanic: 44% Homeless: *	* Not significant number of students in this group

Homeless: * Multiple: * SED: 95% SWD: * White: 96% * Not significant number of students in this group AP Pass Rates - ALL: 65%	Positive Growth from 2018-19 LCAP for all students including applicable Student Groups Baseline CTE Completion Rates - ALL: 77% African Am: 68% Asian: 80% EL: 62% Hispanic: 75% Homeless: 50% Multiple: 82% SED: 74% SWD: 62% White: 87% Metric/Indicator 7. Advanced Placement pass rate for all students scoring 3 or bis by a continuous rate for all students scoring 3 or bis by a continuous rate for all students scoring 3 or bis by a continuous rate for all students scoring 3 or bis by a continuous rate for all students scoring 3 or bis by a continuous rate for all students scoring 3 or bis by a continuous rate for all students scoring 3 or bis by a continuous rate for all students scoring 3 or by a continuous rate for all students scoring 3 or bis by a continuous rate for all students scoring 3 or by a continuous rate for all students scoring 3 or by a continuous rate for all students scoring 3 or by a continuous rate for all students scoring 3 or by a continuous rate for all students scoring 3 or by a continuous rate for all students scoring 3 or by a continuous rate for all students scoring 3 or by a continuous rate for all students scoring 3 or by a continuous rate for all students scoring 3 or by a continuous rate for all students scoring 3 or by a continuous rate for all students scoring 3 or by a continuous rate for all students scoring 3 or by a continuous rate for all students scoring 3 or by a continuous rate for all students scoring 3 or by a continuous rate for all students rate for a
19-20 CTE Completion Rates - ALL: 96% African Am: * Asian: 97% EL: *	Metric/Indicator 6. Career Tech Education Pathway Completion rate for all students including applicable Student Groups (Priority 4)
Actual	Multiple: 60% SED: 45% SWD: * White: 51% * Not significant number of students in this group
Actual	Expected

Expected	Actual
(Priority 4)	African Am: * Asian: * EL: *
19-20 Positive Growth from 2018-19 LCAP for all students including applicable Student Groups Baseline AP Pass Rates -	Hispanic: Homeless: * Multiple: * SED: SWD: * White: *
ALL: 52% African Am: * Asian: 45% EL: * Hispanic: 50% Homeless: * Multiple: * SED: 50% SWD: * White: 66%	* Not significant number of students in this group
* Not significant number of students in this group	
Metric/Indicator 8. Early Assessment Program English Language Arts (ELA) pass rate for students meeting Conditionally Ready or higher status for all students including applicable Student Groups.	N/A for 19-20 (CAASPP Waived)
(Priority 4)	
19-20 Positive Growth from 2018-19 LCAP Baseline for all students including applicable Student Group	
Baseline EAP ELA Rates ELA	

Expected	Actual
Ready and Conditionally Ready	
ALL: 56% African Am: * Asian: 82% EL: 2% Hispanic: 50% Homeless: * Multiple: * SED: 52% SWD: 11%	
* Not significant number of students in t	
Metric/Indicator 9. Early Assessment Program Mathematics pass rate for students meeting Conditionally Ready or higher status for all students including applicable Student Groups.	N/A for 19-20 (CAASPP Waived)
(Priority 4)	
19-20 Positive Growth from 2018-19 LCAP Baseline for all students including applicable Student Group	
Baseline EAP Mathematic Rates Ready and Conditionally Ready	
ALL: 22% African Am: * Asian: 43%	
Hispanic: 15% Homeless: *	

Expected	Actual
Multiple: * SED: 17% SWD: 3% White: 32%	
* Not significant number of students in	
Metric/Indicator 10. Student access to a broad course of study as measured by the analysis of school site master schedule	100% access to a broad course of study
(Priority 7)	
19-20 100% access to a broad course of study	
Baseline 100% access to a broad course of study	
Metric/Indicator 11. Other Pupil Outcome - Student Met or Exceeded rate on SUSD TK-2 District Progress Assessments in English Language Arts (ELA) and CDE Interim Comprehensive Assessments for English Language Arts (ELA)	DPA (District Waived)
(Priority 8)	
19-20 Positive Growth from 2018-19 LCAP Baseline for all students including applicable Student Group	
Baseline TK-2 DPA ELA Mastery Rates	

Homeless: *	Homeless: * Multiple: * SED: 54.0% SWD: 29.5%
Metric/Indicator 12. Other Pupil Outcome - Student Met or Exceeded rate on SUSD TK-2 District Progress Assessments in Mathematics and CDE Interim Comprehensive Assessments for Mathematics (Priority 8) 19-20 Positive Growth from 2018-19 LCAP for all students including applicable Student Groups Baseline TK-2 DPA Math Mastery Rates ALL: 73.6% All: 73.7% EL: 60.6% Hispanic: 50% Homeless: *	//Indicator her Pupil Outcome - Student Met or Exceeded rate on TK-2 District Progress Assessments in Mathematics and nterim Comprehensive Assessments for Mathematics ty 8) // Growth from 2018-19 LCAP for all students including able Student Groups ine DPA Math Mastery Rates 78.7% 78.7% 1.6% less: * le: * le: * 29.5%
her Pupil Outcome - Student Met or Exceeded rate on TK-2 District Progress Assessments in Mathematics and nterim Comprehensive Assessments for Mathematics ty 8) ty 8) // Growth from 2018-19 LCAP for all students including able Student Groups ine DPA Math Mastery Rates 73.6% 78.7% 7.6% nic: 50% less: *	Her Pupil Outcome - Student Met or Exceeded rate on TK-2 District Progress Assessments in Mathematics and nterim Comprehensive Assessments for Mathematics ty 8) ty 8) re Growth from 2018-19 LCAP for all students including able Student Groups ine DPA Math Mastery Rates 73.6% 78.7% 78.7% 1.6% less: * le: * le: * 54.0% 29.5%
(Priority 8) 19-20 Positive Growth from 2018-19 LCAP for all students including applicable Student Groups Baseline TK-2 DPA Math Mastery Rates ALL: 73.6% African Am: * Asian: 78.7% EL: 60.6% Hispanic: 50% Homeless: *	19-20 Positive Growth from 2018-19 LCAP for all students including applicable Student Groups Baseline TK-2 DPA Math Mastery Rates ALL: 73.6% African Am: * Asian: 78.7% EL: 60.6% Hispanic: 50% Homeless: * Multiple: * SED: 54.0% SWD: 29.5%
19-20 Positive Growth from 2018-19 LCAP for all students including applicable Student Groups Baseline TK-2 DPA Math Mastery Rates ALL: 73.6% African Am: * Asian: 78.7% EL: 60.6% Hispanic: 50% Homeless: *	19-20 Positive Growth from 2018-19 LCAP for all students including applicable Student Groups Baseline TK-2 DPA Math Mastery Rates ALL: 73.6% African Am: * Asian: 78.7% EL: 60.6% Hispanic: 50% Homeless: * Multiple: * SED: 54.0% SWD: 29.5%
ALL: 73.6% African Am: * Asian: 78.7% EL: 60.6% Hispanic: 50% Homeless: *	ALL: 73.6% African Am: * Asian: 78.7% EL: 60.6% Hispanic: 50% Homeless: * Multiple: * SED: 54.0% SWD: 29.5%
ALL: 73.6% African Am: * Asian: 78.7% EL: 60.6% Hispanic: 50% Homeless: *	ALL: 73.6% African Am: * Asian: 78.7% EL: 60.6% Hispanic: 50% Homeless: * Multiple: * SED: 54.0% SWD: 29.5%
	Multiple: * SED: 54.0% SWD: 29.5%

* Not significant number of students in this group	White: 81.5%	Expected	
		Actual	

Actions / Services

Planned Actions/Services	Budgeted Expenditures	Actual Expenditures
Base Services On-going operating costs to maintain existing programs and services to	0000: Unrestricted Base \$54,000,000	0000: Unrestricted Base 62 266 412 19
On-going operating costs to maintain existing programs and services to students such as teachers; administrators; instructional supplies; technology; clerical support; salaries, statutory costs and benefits; cocurricular and extra-curri	\$54,000,000 0000: Unrestricted Base \$90,000	62,266,412.19
Additional Programs On-going operating costs to maintain existing programs and support services to students such as Special Friends, Guidance Learning Specialists, Counselors, Psychologists, Nurses and Health assistants. Pupil Transportation is also	0000: Unrestricted Base \$10,850,000	0000: Unrestricted Base 7,843,442.00
Special Education Provide services to students with Individual Education Plans (IEPs) or	0000: Unrestricted Base \$4,200,000	0000: Unrestricted Base 4,139,198.20
otherwise qualifying for special education programs/services. Transfer LCFF funding to Fresno County Office of Education for	0000: Unrestricted Base \$750,000	0000: Unrestricted Base 611,279.00
Athletics and VROP	0000: Unrestricted Base	0000: Unrestricted Base
Elementary and Secondary Athletic Programs, including coaches, supplies and equipment, and transportation to and from game venues	\$2,500,000 0000: Unrestricted Base \$900,000	1,328,432.84 0000: Unrestricted Base 1,003,150,41
Provide initial career technical education courses at high school		

including supplies, equipme

Planned Actions/Services	Budgeted Expenditures	Actual Expenditures
Administrative Services District Operations including Business, Human Resources, Facilities and Grounds Maintenance, Data Management, and other centralized district operations	0000: Unrestricted Base \$16,400,000	0000: Unrestricted Base 19,089,251.70
Additional School Site Allocation Sanger Unified's CA School Dashboard ELA and Mathematics Performance Indicators shows improvement is needed with respect to our English Learners and Socioeconomically Disadvantaged Students.	1000-1999: Certificated Personnel Salaries Local Supplemental/Concentration \$1,100,000	1000-1999: Certificated Personnel Salaries Local Supplemental/Concentration 462,762.15
Our CAASPP unduplicated p		4000-4999: Books And Supplies Local Supplemental/Concentration 316,545.26
		5000-5999: Services And Other Operating Expenditures Local Supplemental/Concentration 200,895.96
		2000-2999: Classified Personnel Salaries Local Supplemental/Concentration 196,227.58
		6000-6999: Capital Outlay Local Supplemental/Concentration 3066.28
Technology Sanger Unified's CA School Dashboard ELA and Mathematics Performance Indicators shows improvement is needed with respect to our English Learners and Socioeconomically Disadvantaged Students.	N/A Not Applicable \$0	5000-5999: Services And Other Operating Expenditures Local Supplemental/Concentration - 36.80
Our CAASPP unduplicated pupil data indicators sh	2000-2999: Classified Personnel Salaries Local Supplemental/Concentration \$730,000	2000-2999: Classified Personnel Salaries Local Supplemental/Concentration 723,641.75
Early Literacy Sanger Unified's CA School Dashboard ELA and Mathematics Performance Indicators shows improvement is needed with respect to	1000-1999: Certificated Personnel Salaries Local	1000-1999: Certificated Personnel Salaries Local
Annual Update for Developing the 2021-22 Local Control and Accountability Plan Sanger Academy Charter		Page 14 of 124

			unduplicated pupil data indicator	College and Career Readiness Skills Sanger Unified's CA School Dashboard ELA and Mathematics Performance Indicators shows improvement is needed with respect to our English Learners and Low Income Students. Our CAASPP				our English Learners and Socioeconomically Disadvantaged Students. Our CAASPP unduplicated pupil data indicator	Planned Actions/Services
5000-5999: Services And Other Operating Expenditures Local Supplemental/Concentration \$10,000	1000-1999: Certificated Personnel Salaries Local Supplemental/Concentration \$1,408,135	5000-5999: Services And Other Operating Expenditures Local Supplemental/Concentration \$30,000	5000-5999: Services And Other Operating Expenditures Local Supplemental/Concentration \$45,000	4000-4999: Books And Supplies Local Supplemental/Concentration \$65,000		2000-2999: Classified Personnel Salaries Local Supplemental/Concentration \$725,000	Not Applicable \$0	Supplemental/Concentration \$1,491,416	Budgeted Expenditures
	1000-1999: Certificated Personnel Salaries Local Supplemental/Concentration 445,183.77	7000-7439: Other Outgo Local Supplemental/Concentration 691,519.89	4000-4999: Books And Supplies Local Supplemental/Concentration 99,144.28	5000-5999: Services And Other Operating Expenditures Local Supplemental/Concentration 21,710.91	5000-5999: Services And Other Operating Expenditures Local Supplemental/Concentration 97.71	2000-2999: Classified Personnel Salaries Local Supplemental/Concentration 735,355.52	4000-4999: Books And Supplies Local Supplemental/Concentration 8,202.61	Supplemental/Concentration 1,535,961.20	Actual Expenditures

Enrichment Sanger Unified's State Assessment ELA & mathematics performance indicators show improvement is needed with respect to English Learners, SED and Homeless subgroups.Our Dashboard indicates "Low" level performance for all three subgroups As			Our CAASPP unduplicated pupil data in	Professional Learning Sanger Unified's CA School Dashboard ELA and Mathematics Performance Indicators shows improvement is needed with respect to our English Learners and Socioeconomically Disadvantaged Students.			Planned Actions/Services
1000-1999: Certificated Personnel Salaries Local Supplemental/Concentration \$50,000 1000-1999: Certificated Personnel Salaries Local Supplemental/Concentration \$215,000	1000-1999: Certificated Personnel Salaries Local Supplemental/Concentration \$10,000 1000-1999: Certificated Personnel Salaries Local Supplemental/Concentration \$370,000	1000-1999: Certificated Personnel Salaries Local Supplemental/Concentration \$32,500	1000-1999: Certificated Personnel Salaries Local Supplemental/Concentration \$90,000	1000-1999: Certificated Personnel Salaries Local Supplemental/Concentration \$257,000	4000-4999: Books And Supplies Local Supplemental/Concentration \$1,363,047	4000-4999: Books And Supplies Local Supplemental/Concentration \$70,000	Budgeted Expenditures
1000-1999: Certificated Personnel Salaries Local Supplemental/Concentration 293,778.99 4000-4999: Books And Supplies Local Supplemental/Concentration 31,916.62	5000-5999: Services And Other Operating Expenditures Local Supplemental/Concentration 73,616.16	4000-4999: Books And Supplies Local Supplemental/Concentration 56,462.67	2000-2999: Classified Personnel Salaries Local Supplemental/Concentration 118.525.51	1000-1999: Certificated Personnel Salaries Local Supplemental/Concentration 723,229.77			Actual Expenditures

Planned Actions/Services	Budgeted Expenditures	Actual Expenditures
	5000-5999: Services And Other Operating Expenditures Local Supplemental/Concentration \$60,062	5000-5999: Services And Other Operating Expenditures Local Supplemental/Concentration 90,077.82
	4000-4999: Books And Supplies Local Supplemental/Concentration \$40,000	2000-2999: Classified Personnel Salaries Local Supplemental/Concentration 133,524.55
	5000-5999: Services And Other Operating Expenditures Local Supplemental/Concentration \$180,000	
Removed Action and combined with College and Career Readiness Action		
Library/Media Services Sanger Unified's State Assessment ELA performance indicators show improvement is needed with respect to English Learners, SED and Homeless subgroups.Our Dashboard indicates "Low" level performance for all three subgroups. As a	N/A Not Applicable \$0 2000-2999: Classified Personnel Salaries Local Supplemental/Concentration \$5,200	2000-2999: Classified Personnel Salaries Local Supplemental/Concentration 19,177.10
	Not Applicable 0 4000-4999: Books And Supplies Local Supplemental/Concentration \$25,664	4000-4999: Books And Supplies Local Supplemental/Concentration 26,958.60
Class Size Reduction Sanger Unified's CA School Dashboard ELA and Mathematics Performance Indicators shows improvement is needed with respect to our English Learners and Socioeconomically Disadvantaged Students. Our CAASPP unduplicated pupil data ind	1000-1999: Certificated Personnel Salaries Local Supplemental/Concentration \$6,550,000	1000-1999: Certificated Personnel Salaries Local Supplemental/Concentration 6,547,018.13

Goal Analysis

and staff A description of how funds budgeted for Actions/Services that were not implemented were used to support students, families, teachers,

support students, families and teachers through the distance learning process All the Actions/Services were implemented with some limitations due to the safety protocols of COVID 19. Funds were used to

A description of the successes and challenges in implementing the actions/services to achieve the goal

School Site Allocation

Learners, Re-designated Fluent English Proficient Pupils, and Foster Youth, and other subgroups iden The entire action was fully implemented at each site and as a district. Site expenditures focused on low-income pupils, English

Goal 2

Goal 2

with a focus on narrowing the achievement gap for all Student Groups. The district will provide a high quality educational system for all students focusing on high academic rigor with a Multi-Tiered System

State and/or Local Priorities addressed by this goal:

State Priorities: Priority 4: Pupil Achievement (Pupil Outcomes)

Priority 5: Pupil Engagement (Engagement)

Priority 8: Other Pupil Outcomes (Pupil Outcomes)

Local Priorities:

Annual Measurable Outcomes

Metric/Indicator 14. English Learner Reclassification rate	No AMAO 2 for 2016, However: 31.3% EL students proficient on CELDT for students less than 5 years 46.3 % EL students proficient on CELDT for students great	Baseline No AMAO 1 for 2016, However: 59.97% percent EL students made progress on CELDT	19-20 Positive Growth from 2018-19	(Priority 4)	Metric/Indicator 13. English Learners making annual growth as measured by CELDT/ELPAC annual growth data	Expected
English Learner Reclassification rate 20.2%					Dashboard Waived 19-20 ELPI	Actual

	19-20 His Meet or be lower than the state and county rates for all and	16. High school dropout rates for all and applicable Student AL Groups Afi (Priority 5) AS FI	Baseline 0% for All and Student Groups Metric/Indicator	19-20 Maintain Middle School Dropout rate for All students and applicable Student Groups.	(Priority 5)	Metric/Indicator 15. Middle school dropout rates for all and applicable Student Groups	Baseline English Learner Reclassification rate 13.3%	19-20 Maintain reclassification rate	(Priority 4)	Expected	
White: *	Hispanic: 3.6% Homeless: * Multiple: * SED: 3.6% SWD: *	ALL: 3.4% African Am: 0% Asian: 0% EI: 4%	High School Dropout Rates			0% for All and Student Groups				Actual	

EL: 4%

ALL: 95.5% African Am: 100% Asian: 98.3% EL: 93.3% Hispanic: 95.7% Homeless: * Multiple: 83.3% SED: 95.3% SWD: 78.7% White: 92.2% * Not significant number of students in t	Metric/IndicatorHi17. High school graduation rates for all and applicable Student GroupsAI(Priority 5)Af19-20Meet or be higher than the state and county rates for all and applicable Student GroupsHIBaselineSIHigh School Graduation RatesW	Hispanic: 2.9% Homeless: * Multiple: 16.7% SED: 3.3% SWD: 6.4% White: 5.6% * Not significant number of students in this group
* Not significant number of students in this g	High School Graduation Rates ALL: 95.6% African Am: 93.8% Asian: 96.5% EL: 86.2% Hispanic: 95.3% Homeless: * Multiple: * SED: 95% SWD: 81.1% White: 96.1%	Actual

Actions / Services

Planned Actions/Services Academic Intervention and Support Sanger Unified's CA School Dashboard ELA and Mathematics	Budgeted Expenditures 1000-1999: Certificated Personnel Salaries Local Supplemental/Concentration	Actual Expenditures 1000-1999: Certificated Personnel Salaries Local Supplemental/Concentration
our English Learners and Socioeconomically Disadvantaged Students. Our CAASPP unduplica	5000-5999: Services And Other Operating Expenditures Local Supplemental/Concentration \$1,163,000 Not Applicable \$0	5000-5999: Services And Other Operating Expenditures Local Supplemental/Concentration 729,568.88 1000-1999: Certificated Personnel Salaries Local Supplemental/Concentration 44,306.92
	2000-2999: Classified Personnel Salaries Local Supplemental/Concentration \$775,000	2000-2999: Classified Personnel Salaries Local Supplemental/Concentration 811,177.43
	4000-4999: Books And Supplies Local Supplemental/Concentration \$35,000	4000-4999: Books And Supplies Local Supplemental/Concentration 57,651.82
	2000-2999: Classified Personnel Salaries Local Supplemental/Concentration \$1,535,000	1000-1999: Certificated Personnel Salaries Local Supplemental/Concentration 1,252,247.50
	5000-5999: Services And Other Operating Expenditures Local Supplemental/Concentration \$20,000	5000-5999: Services And Other Operating Expenditures Local Supplemental/Concentration 12,661.62
	Not Applicable \$0	Dept 9005 5000-5999: Services And Other Operating Expenditures Local Supplemental/Concentration 923.37

						Sanger Unified's CA School Dashboard ELA and Mathematics Performance Indicators shows improvement is needed with respect to our English Learners and Socioeconomically Disadvantaged Students. Our CAASPP unduplicated pupil data indicators show that English	Planned Actions/Services
	2000-2999: Classified Personnel Salaries Local Supplemental/Concentration \$70,000	1000-1999: Certificated Personnel Salaries Local Supplemental/Concentration \$87,500	1000-1999: Certificated Personnel Salaries Local Supplemental/Concentration \$250,000	4000-4999: Books And Supplies Local Supplemental/Concentration \$10,000	1000-1999: Certificated Personnel Salaries Local Supplemental/Concentration \$100,000	1000-1999: Certificated Personnel Salaries Local Supplemental/Concentration \$450,000	Budgeted Expenditures
5000-5999: Services And Other Operating Expenditures Local Supplemental/Concentration 316.00	2000-2999: Classified Personnel Salaries Local Supplemental/Concentration 62,058.45	1000-1999: Certificated Personnel Salaries Local Supplemental/Concentration 101,000.00	1000-1999: Certificated Personnel Salaries Local Supplemental/Concentration 257,938.60	4000-4999: Books And Supplies Local Supplemental/Concentration 6985.05	1000-1999: Certificated Personnel Salaries Local Supplemental/Concentration 104,054.17	1000-1999: Certificated Personnel Salaries Local Supplemental/Concentration 457,240.18	Actual Expenditures

Goal Analysis

and staff A description of how funds budgeted for Actions/Services that were not implemented were used to support students, families, teachers,

support students, families and teachers through the distance learning process. All the Actions/Services were implemented with some limitations due to the safety protocols of COVID 19. Funds were used to

A description of the successes and challenges in implementing the actions/services to achieve the goal.

Academic Intervention and Supports

Provided after school programs at Sanger High, Sequoia, and Quail Lake School, and additional funds for Washington Academic Middle School. Math RTI pilots were in year two of piloting software in five elementary scho

Goal 3

Goal 3

The District will operate with increasing efficiency and effectiveness in all areas of operation promoting a safe school environment.

State and/or Local Priorities addressed by this goal:

State Priorities: Priority 1: Basic (Conditions of Learning)

Priority 3: Parental Involvement (Engagement)

Priority 5: Pupil Engagement (Engagement)

Priority 6: School Climate (Engagement)

Local Priorities

Annual Measurable Outcomes

Expected	Actual
Metric/Indicator 19. Properly Credentialed teachers as measured by Misassignments of teachers of English Learners, total teacher misassignments and vacant teacher positions	
(Priority 1)	
19-20 Maintain and/or improve levels	
Baseline	

Properly Credentialed Teacher

86.5% (2015-16 Highly Qualified in core academic subjects Misassignments of teachers of English Learner - 0

Total teacher misassignments - 0

Vacant teacher positions - 2

Metric/Indicator

the Facilities Inspection Tool 20. Facilities maintained through

SED: 7.3% SWD: 15.6% White: 7.3%	ALL: 7.26% African Am: 7.9% Asian: 3.6% EL: 6.31% Hispanic: 7.9% Homeless: 28.4% Multiple: 3%	Baseline Chronic Absenteeism Rates	19-20 Maintain and/or improve levels for all and applicable Student Groups	(Priority 5)	Metric/Indicator 23. Chronic absenteeism rates for all and applicable Student Groups	EL: 95.5% Hispanic: 95.1% Homeless: 93% Multiple: 97.2% SED: 95.2% SWD: 93% White: 96.6%	Expected
		SED: 8.8% SWD: 11.2% White: 5.6%	EL: 6.5% Hispanic: 8.7% Homeless: 25.0% Multiple: 3%	ALL: 7.5% African Am: 11.7% Asian: 2.5%	Chronic Absenteeism Rates 18-19 (19-20 Data not Valid for Reporting)		Actual

Metric/Indicator Expected	Actual Suspension Rates - 2020
(Priority 6)	African Am: *% Asian: *% EL: 2.7%
19-20 Maintain and/or improve levels for all and applicable Student Groups	Hispanic: 2.5% Homeless: * Multiple: *% SED: 2.5%
Baseline Suspension Rates - 2015	SWD: 2.7% White: *%
ALL: 4.2% African Am: 7.2% Asian: 1.5% EL: 2.7% Hispanic: 4.8% Homeless: * Multiple: 1.6% SED: 4.1% SWD: 8.2% White: 3.1%	
Metric/Indicator 25. Student expulsion rates for all and applicable Student Groups (Priority 6)	0% for All and Student Groups
19-20 Maintain levels for All and applicable Student Groups at or below All student	
Baseline Student Expulsion Rates	

7th/9th/11th Grade School Engagement and Supports - All su	5th Grade School Engagement and Supports - All sub-areas High School Safety - 83% Disciplinary Environment - 90% Lifetime Substance Abuse - 2%	19-20 Maintain data from local indicator toolool Baseline From CHKS:	Metric/Indicator 26. School climate from locater indicator tool (Priority 6)	ALL: 0.18% African Am: 0% Asian: 0% EL: 0.04% Hispanic: 0.25% Homeless: 0% Multiple: 0% SED: 0.2% SWD: 0.8% White: 0.06%	Expected
					Actual

Actions / Services

Planned Actions/Services	Budgeted Expenditures	Actual Expenditures
Facilities The CA Dashboard the Sanger Unified student suspension rates show a Medium and Yellow (3.9%) for All students, Low and Green (2.4%) for English Learners, and a Medium and Orange (10%) level for Socioeconomically Disadvantaged students. The	6000-6999: Capital Outlay Local Supplemental/Concentration \$600,000	6000-6999: Capital Outlay Local Supplemental/Concentration 3,265,846.37
Additional Transportation The Sanger Unified School District is committed to providing quality education to its students; and student school attendance is vital to a student's academic success. In addition, the Sanger Unified attendance rate is high	2000-2999: Classified Personnel Salaries Local Supplemental/Concentration \$2,030,000	2000-2999: Classified Personnel Salaries Local Supplemental/Concentration 1,954,795.18

Goal Analysis

and staff. A description of how funds budgeted for Actions/Services that were not implemented were used to support students, families, teachers

support students, families and teachers through the distance learning process All the Actions/Services were implemented with some limitations due to the safety protocols of COVID 19. Funds were used to

A description of the successes and challenges in implementing the actions/services to achieve the goal

Facilities

The District will operate with increasing efficiency and effectiveness in all areas of operation promoting a safe school environment. The Sanger Unified School District is committed to providing quality education to its students that in

Annual Update for the 2020–21 Learning Continuity and Attendance Plan

The following is the local educational agency's (LEA's) analysis of its 2020-21 Learning Continuity and Attendance Plan (Learning Continuity Plan).

In-Person Instructional Offerings

Actions Related to In-Person Instructional Offerings

Signage includes messages regarding: Social distancing, Face mask signs, Self screening questions, and proper hand washing steps.	In order to provide a safe environment, work stations will adhere to physical distancing requirements. Work stations will include plexiglass partitions and safety precautions will be adhered to including proper PPE and cleaning supplies.	Total Budgeted Funds
,000	000	unds
83,000	1,111,000	Estimated Actual Expenditures
No	N _o	Contributing

what was implemented and/or expended on the actions A description of any substantive differences between the planned actions and/or budgeted expenditures for in-person instruction and

Maintenance and Operations department established a high caliber air purification and ventilation system that provided high standa Sanger Unified contributed substantial resources to the safety of the in-person offerings through the safe environment. The

Analysis of In-Person Instructional Offerings

A description of the successes and challenges in implementing in-person instruction in the 2020-21 school year

included the appropriate discussion of safety protocols and the development of the district Standard Operating Procedures (SOP Sanger Unified provided in-person instruction for the K-6 students starting in November of the school year. Many staff meetings

Distance Learning Program

Actions Related to the Distance Learning Program

er, homeless, foster youth, and y be at greater risk of learning loss SUSD will provide staff refresh and I his will ensure better instruction and families. This action increases pportunity and achievement gap by hese student groups.	Staff Device Refresh and Update: \$2,285,000	the opportunity and achievement gap by providing equitable resources to these student groups. Access to devices and connectivity. All students are issued an I pad and all families have access to hotspots. 2 Additional iPad Grade Level Purchases Estimated Cost: \$500,000	To best support our English learner, homeless, foster youth, and students with disabilities, who may be at greater risk of learning loss due to the COVID-19 pandemic, SUSD will provide all students an iPad and all families who do not have internet services will provided acess to hotspots. This action increases the level of support to close	Student access to Devices and Connectivity: \$500,0	Total Budgeted Fur
	,000			000	sbnu
	2,313,000			950,000	Estimated Actual Expenditures
	N _o			No	Contributing

Description	Total Budgeted Funds	Estimated Actual Expenditures	Contributing
Additional Equipment/Material:	\$257,000	365,000	No
To best support our English learner, homeless, foster youth, and students with disabilities, who may be at greater risk of learning loss due to the COVID-19 pandemic, SUSD will provide all students with headphones and additional material including whiteboards and dry erase markers which are critical for checking for understanding in a virtual classroom. This action increases the level of support to close the opportunity and achievement gap by providing equitable resources to these student groups.			
Equipment (\$180K) Headphones W/ Microphone (\$79K) Student(\$62K)Teachers (\$17K)			
Material (\$77K) Small white board (\$37k)			
Online Learning Supply Cost:	\$606 000	523 DOD	2
In an effort to ensure all students are equipped with essential school supplies, especially our English learner, homeless, foster youth, and students with disabilities, who may be at greater risk of learning loss due to the COVID-19, SUSD will provide school supplies at the cost of \$50 per student. This action increases the level of support to close			
the opportunity and achievement gap by providing equitable resources to these student groups.			
Online Learning Supply Cost			
12,526 TK-12 students			

Description	Total Budgeted Funds	Estimated Actual Expenditures	Contributing
Estimated Total: \$626,000			
Teaching Resources- Apps:	\$225,000	479,300	No
To ensure virtual learning capacity, SUSD is committed to providing the necessary teaching resources. These resources will provide accessibility for all students including English learner, homeless, foster youth, and students with disabilities, who may be at greater risk of learning loss due to the COVID-19. This action increases the level of support to close the opportunity and achievement gap by providing equitable resources to these student groups.			
Apps (\$225K) Seesaw Premium (\$31K) TK-6 Nearpod (\$49K) HMH (\$83K) Class Kick (\$25K) Reading A-Z (\$21K) Screencastify (\$14K) Boom Learning-TK (\$2K)			
Diagnostic Assessment:	\$210,000	210,000	No
To best support our English learner, homeless, foster youth, and students with disabilities, who may be at greater risk of learning loss due to the COVID-19 pandemic, SUSD will utilize the i-Ready Diagnostic Assessment to better understand and address the needs of our students.			
All students will take the i-Ready Diagnostic Assessment. Teachers will utilize the data to go through our barrier-based backwards mapping. All students will have access to individualized instruction via			

Description	Total Budgeted Funds	Estimated Actual Expenditures	Contributing
i-Ready mypath to provide targeted support. Teachers will provide targeted virtual small group instruction on grade-level standards for Tier 2 and Tier 3 students. This action increases the level of support to close the opportunity and achievement gap by providing equitable resources to these student groups.			
Professional Learning:	\$95,000	\$20,000	No
To best support our English learner, homeless, foster youth, and students with disabilities, who may be at greater risk of learning loss due to the COVID-19 pandemic, SUSD is committed to Professional Learning for staff to better serve our students during Distance Learning.			
All staff will receive the book, "The Distance Learning Playbook". The C & I Department will create training that coincides with the modules found in the book. The District Instructional Specialist (DIS) will be attending a professional learning opportunity with Corwin based on the book, "The Distance Learning Playbook". In addition, all staff also received the following trainings in preparation of opening the school year in a distance learning format:			
Online 101- Distance Learning Playbook Expectations from CDE regarding online learning Canvas training- Management of curriculum and instruction IReady training- Diagnostic Assessment for ELA and Math Mypath lessons created at student level based on assessment Grade Level Meetings-Monthly meetings led by Education Services Department			
This action increases the level of support to close the opportunity and achievement gap by providing equitable resources to these student groups.			

A description of any substantive differences between the planned actions and/or budgeted expenditures for the distance learning program and what was implemented and/or expended on the actions

student materials to support online learning as well as hybrid learning upon return. SUSD provided students with classroom supplies teachers, but this practice was limited during the distance learning environment. grades to contain safety issues due to sharing of equipment. Professional Learning expenditures typically are the result of substitute to use during distance learning to ensure students had the materials to complete assignments and during hybrid learning in the lower grade level lpads to functionally work in a remote setting with the new apps and other systems. Additional funds were also used for and the monthly access cost. Currently over 2,200 devices are used by students in the district. In addition, we had to upgrade two home, we increased the number of wireless devices to assist families with connection to the internet. The cost included the device The lack of connectivity to the internet was underestimated based on initial estimates. As a result of teacher outreach to each student

Analysis of the Distance Learning Program

2020-21 school year, as applicable: Continuity of Instruction, Access to Devices and Connectivity, Pupil Participation and Progress, A description of the successes and challenges in implementing each of the following elements of the distance learning program in the Distance Learning Professional Development, Staff Roles and Responsibilities, and Support for Pupils with Unique Needs

Continuity of Instruction:

were substantially taught. The first GVC survey was completed by the teachers in January and the second was completed in May Sanger Unified developed grade level Guaranteed and Viable Curriculum that identified the enduring standards for English Language Arts and Math for TK-12th grade students. Sanger Unified teachers completed a survey to determine the enduring standards that

Access to Devices and Connectivity:

provided those hotspots to any household that requested. We provided connectivity to over 1,000 students connectivity from home and identified households that needed additional support. The district purchased mobile hotspots and at home and we just needed to shift to the virtual platform. In terms of connectivity, our staff conducted an outreach to determine Sanger Unified is a one to one iPad district for all of our TK-12th grade students and has been over the last five years. However, we have only sent home the iPads in the past for 7-12th grade students. As a result, 100% of our students had access to an iPad to use

Pupil Participation and Progress:

district sites and grade levels. Sanger Unified's TK-6 students returned to a hybrid am/pm in-person setting in November of 2020 and and investigative of the barriers than punitive. The engagement and participation rates of the students remained high throughout the Sanger Unified provided guidance to school sites to develop student engagement logs to monitor student participation on a daily the teacher, parent meetings, home visits and a modified School Attendance Review Board (SARB) process that was more supportive years to include a tiered system of support for student engagement in the virtual instruction setting. The support included outreach by basis. In addition, sites enhanced their Multi-Tiered Systems of Supports (MTSS) that has been in place in the district over the last ten

starting in March of 2021 also allowed for some students to remain on distance learning if requested. The 7-12th grade students returned to a hybrid setting

Distance Learning Professional Development

development for teachers and administrators was modeled from the Distance Learning Playbook (Fisher and Frey, 2020) environment. The C and I staff also provided site level and grade level support on an as needed basis. The support and professional teachers and support staff. The approach was layered on the existing Guaranteed and Viable Curriculum provided to all students and through the Guaranteed and Viable Instruction (GVI). The GVI was modified to extend the learnings to the virtual instruction The Sanger Unified Curriculum and Instruction department provided professional learning support for all the grade level certified

Staff Roles and Responsibilities:

to in-person instruction. custodians, nurses, teachers and administrators followed appropriate guidelines to enhance the safety environment during the staff to ensure the working environment was clean, safe and monitored diligently. All employees from bus drivers, food workers, ensure the safety of our staff and students. Many different adjustments and protocols were set in motion by the entire Sanger Unified pandemic. The enhanced team effort for the safety environment allowed for the early return and high level of interest of our students In addition to the changes in teaching pedagogy to the virtual setting, the greatest adjustment and enhancement that occurred was to

Support for Pupils with Unique Needs

our students. The high level of student learning and teacher support for our students with disabilities continued to be strong virtual setting. IEP meetings for parents were conducted virtually and the appropriate instructional support minutes were provided to The Pupil Services Department continued to provide high quality instruction and support to our students despite the many barriers of a

Pupil Learning Loss

Actions Related to the Pupil Learning Loss

			All students take the i-Ready Diagnostic Assessment. This assessment will be taken three times a year to identify what students strengths and areas needing support are. It will also measure progress over the year. Teachers will utilize the data to go through our barrier-based backwards mapping. All students will have access to individualized instruction via i-Ready mypath to provide targeted support. This action increases the level of support to close the opportunity and achievement gap by providing equitable resources to these student groups.
No	210,000	\$210,000	To best support our English learner, homeless, foster youth, and students with disabilities, who may be at greater risk of learning loss due to the COVID-19 pandemic, SUSD is committed to diagnostic assessment to better serve our students during Distance Learning.
Contributing	Estimated Actual Expenditures	Total Budgeted Funds	Description

A description of any substantive differences between the planned actions and/or budgeted expenditures for addressing pupil learning loss and what was implemented and/or expended on the actions.

There was not a substantial difference between the budgeted and estimated actual expenses related to student learning loss.

Analysis of Pupil Learning Loss

effectiveness of the efforts to address Pupil Learning Loss to date A description of the successes and challenges in addressing Pupil Learning Loss in the 2020-21 school year and an analysis of the

September, January and May. Teachers used the diagnostic assessments to target support in the classroom and through the iReady enabled sites to pinpoint student growth and mastery of the California standards. The diagnostic assessments were complete in Sanger Unified implemented a new district-wide effort to limit the student learning loss this year. The use of iReady diagnostic system identified Guaranteed and Viable Curriculum for the school year by each grade. to the limited time from distance learning or hybrid learning models. The PLCs identified the degree of implementation of district myPath software. In addition, the teacher professional learning communities (PLCs) at each site monitored the instructional loss due

Analysis of Mental Health and Social and Emotional Well-Being

A description of the successes and challenges in monitoring and supporting mental health and social and emotional well-being in the 2020-21 school year.

support for all grade levels within the framework of routines, relationships and resiliency. Sanger Unified has continued to have success enhancing and expanding our continuum of SEL supports for students and staff in Tiers 1, 2, and 3. Due to the COVID-19 school shut down we created and trained all staff on a virtual toolkit of resources for SEL

met criteria for Platinum status. evaluation of PBIS strategies for all schools using the rubric from the California PBIS coalition and found that the majority of schools endorsements for student-teacher connections for all grade levels that participated in the survey. Finally Sanger completed a program administered the Panorama survey to students in Fall 2020 and in Spring 2021 and showed significant improvements in student expand AHA! as a student connections program at all our elementary schools and our middle school for grades 4 through 8. Sanger learning at WAMS, and a weekly digital "We Care" survey to all students attending Sanger High School. We have also continued to Tier 1 expansions have included a pilot program for Positivity Project at two elementary schools, daily SEL blocks during virtual

growth for student support. developed based on the student needs identified through the Panorama survey results at some sites. This is a continued area of increase student engagement and work completion. Finally, Student Assistant Program (SAP) groups have continued to be provided by counselors for topic-specific areas and student progress has been monitored using pre/post surveys. In addition, SAP groups were learning. Sanger Unified has also continued utilizing student advocates and Restorative Justice practices in secondary schools to Tier 2 services have continued and been enhanced by co-taught Second Step lessons with teachers and counselors during in-person

county-based mental health provider. Sanger completed ASIST training for staff, including student advocates, and continue to have a robust method for completing and reports suicide assessments that take place across the district psychologists at all elementary schools in the district. In addition, individual counseling and outside referrals to All 4 Youth as a Tier 3 services have expanded to include additional staff support groups through CARE team and for student support due to additional

employees that may be struggling with stress and anxiety during this time about any changes that were made to health and safety guidelines and about Employee Assistance Program services available to all that affect students and staff. Finally, through district leadership, including Human Resources, information was provided to employees SEL tools and techniques available through the SEL virtual toolkit. We also trained all staff on methods for including Beyond School Staff SEL support has consisted of Mindfulness videos produced by the CARE team, as well as professional development related to in Adverse Childhood Experiences (ACEs), mindfulness, and verbal de-escalation. ACEs and mindfulness were discussed as topics Connections in the daily or weekly schedule for students receiving in-person or virtual services. Secondary staff also received training

Analysis of Pupil and Family Engagement and Outreach

A description of the successes and challenges in implementing pupil and family engagement and outreach in the 2020-21 school year.

Successes and Challenges

weekly updates as schools planned to re-open in the early part of Fall. Powerschool, social media platforms, and newsletter to send vital messages and information. Our district superintendent delivered The success of our Distance Learning format was the amount of outreach done by the district and sites. Each site utilized Remind.

Site leaders and staff did a great job of establishing relationships with families via consistent communication. The foundation set by teachers, allowed for sites to be creative in selecting the small pods for interventions prior to re opening.

assistance in trouble shooting technology help were available. Students who needed mental health services received virtually SARB panel working with sites to provide additional services to families and students was key. Parents who needed additional Families that needed additional help with students in academics were assigned to intervention pods and or recieved tutoring within our

family resource centers.

specify trends that could be addressed by our resources. population were considered chronically truant by missing 10% or more for unexcused absences. SUSD closely monitored reasons to One of the challenges of distance learning was the amount of students who were chronically truant. Nearly 8% of our student The biggest success had to be our district's ability to maintain a 96% attendance rate for the district during distance learning.

Pupil Engagement and Outreach

component in assisting families. Both centers are located near Jefferson elementary and Wilson Elementary. The FRC helps with importance of daily attendance and healthy living habits. We partnered with Food-4-Thought to provide families with fruit boxes and a SARB panel is anchored by its participants that include: principals, counselors, psychologists, resource officers, probation officers support outreach. CWA generated flyers that were posted in our district newsletter, assisted with home visits to ensure connectivity, happenings at the sites and within the district. We utilized programs such as Remind, Powerschool, and social media outlets. The aimed at providing information in many outputs to ensure that parents, students, and our community are well informed about all the resources, and mental health. connecting families to outside resources or agencies for help with rehabilitation, physical health, living assistance, community presentation was given to inform parents about school avoidance barriers. Our Family Resource Centers (FRC) is also a key foster/homeless liaison, and community partners. This group helped create a Saturday workshop designed to help educate the partnered with Family Resource Center, and utilized our Student Attendance Review Board (SARB) to help conquer barriers. Child Welfare and Attendance (CWA) department monitored attendance from the beginning and partnered with the sites to help During the distance learning format, Sanger Unified School District strived to stay in touch with students and parents. The goal was

or other accommodations to help get to the barrier that was blocking students from engaging in their learning. Officers helped deliver our sites all collaborated to help families connect to school. Through all the home visits, we connected families with MiFi's, iPads, and new technology or even helped with transportation at times for students who qualified for small pods of interventions Our Truancy Intervention Probation officer, Sanger Police Department Resource Officers, SUSD District Campus Safety Officer, and

virtual and covered topics such as: parenting skills, behavior management skills, and home/school communication. Our Child Nutrition Department has set up lunch pick up spots at various locations around SUSD to provide meals for students since March 2020 In addition to various engagement and outreach programs with our CARE teams to provide various workshops. Workshops were

Tiered reengagement strategies

instruction and asynchronous assignments. for all students. Sanger Unified teachers will provide at least the minimum instructional minutes through both daily live synchronous In the distance learning format, Sanger Unified teachers will continue to provide an environment of high quality instruction and learning

support and promote student access and learning and re-engage the students. turned into the site leaders. The synchronous and asynchronous participation of the students will be monitored by the site leaders to each student. Weekly engagement records of the attendance and participation of the students will be completed by the teachers and In this distance learning format, teachers will take "attendance" based on the daily live interaction of the synchronous lessons with

during the week. create a connection to our SUSD resources. This first initial process begins after students miss 3 days and or 18 period absences outreach, social media platforms, and periodic outreach by the district superintendent. In addition, sites verify contact information to socio-emotionally, and technology support. The outreach occurs through district and site newsletters, district and site Remind expectations of the staff, students and parents, the schedules for student engagement, and the support opportunities academically, to promote a culture of attendance. SUSD provides district wide outreach summarizing the elements of SUSD distance learning, the The first tier of the re-engagement plan involves the communication from Sanger Unified to the students and parents to engage them Attendance (A2A) website for analyzing trends to provide intervention and support to grade levels, teachers, and individual students The site level Multi-Tiered Systems of Support teams will monitor the school-wide data from our Tableau Server and Attention to

student attendance and participation data to identify the need for academic, behavioral, or socio-emotional support. SARB 1 and or site intervention systems such as: daily check ins, intervention time, mandatory small pods intervention groups, and or technology SARB 2 letters that are sent to parents are created via A2A. Site MTSS teams support students and families with resources and or elementary schools and period absences for secondary schools. Site and district level Multi-tiered Systems of Support teams analyze coaching to parents and students. Remind, Classdojo, etc. In addition, the attendance office will complete parent contact through Remind for daily absences for lack of participation and establish early awareness of student chronic absence. Teachers will provide outreach through phone calls, Powerschool SIS system. Teachers will play an initial role in the analysis of student attendance for patterns of absenteeism and the The second tier of re-engagement outreach is to Identify the barriers and type of disengagement by site and student within the

recommend the return of the student to in person instruction when feasible per county health orders and for 5 x number of periods per day for the secondary schools. Following notification, the SARB 2 conference will occur at the site exhausted the resources of the school site. The SARB 1 notification will occur after 3+ daily truant events for elementary and for 3 x The SARB panel's goal is to re engage students into learning and not to distribute punitive consequences. AS well as if possible secondary schools. Chronic absenteeism letters will occur after 10% of the school year is missed by the students via our A2A system. level. The SARB 3 notification will occur after 7+ daily truant events for elementary and for 7 x number of periods per day for the number of periods per day for the secondary schools. The SARB 2 notification will occur after 5+ daily truant events for elementary The third tier of re-engagement is the School Attendance and Review Board (SARB) process and serves students who have

engaging in instruction Efforts of the LEA in reaching out of pupils and guardians when pupils were not meeting compulsory education requirements or

Site level MTSS teams report to the district in efforts to help support sites with additional services or focal areas of concerns providers help connect families to learning virtually. Counselors and psychologists help with home visits at times if students are needing levels of support for socio-emotional needs. Supervisor of CWA and district safety officer helps sites with home visits as well. Attendance clerks help verify contact information, part time intervention teachers help make phone calls, and curriculum support behavior support, attendance support, and or socio-emotional support. Within each tier, teachers initiate the discovery of patterns. Site MTSS teams collectively are responsible for aligning students to the appropriate intervention whether its academic support,

Analysis of School Nutrition

A description of the successes and challenges in providing school nutrition in the 2020-21 school year.

support a safe return of students through a hybrid learning model. Such service models allowed the provision of healthy meals while continuously modifying meal service delivery methods to comply with all COVID 19 safety parameters. The Child Nutrition through a wagon meal service which facilitated meals as the students were exciting campuses while ensuring 6 feet social distance. access by providing meals at bus stop locations in the community. As the year progressed, meal service models were incorporated to Sanger Unified School District has successfully prepared healthy food, adhere nutrition standards, navigate student food allergies Sanger USD school location. It was then expanded by collaboratively working with the Transportation Department to increase food Department started off the 20-21 school year with the delivery of meals through a "Grab N Go" curbside pick-up concept at every

meals during these unprecedented times. and staff. As schools reopen fully, Sanger Unified School District will continue to ensure all children 18 under have access to healthy School District has provided over 1.2 million school meals to children 18 and under while maintaining a safe environment for children nutrition program waivers that facilitated navigating through such challenges. Despite the challenges identified, Sanger Unified meals are available in schools. Certain challenges the department successfully navigated included increased food and operational School nutrition employees balance many roles and follow numerous federal, state and local regulations to ensure safe and healthy costs, staff shortages, and food supply and vendor chain disruptions. Sanger Unified School District participated in many school

Additional Actions and Plan Requirements

Additional Actions to Implement the Learning Continuity Plan

Section
Description
Total Budgeted Funds
Estimated Actual Expenditures
Contributing

A description of any substantive differences between the planned actions and budgeted expenditures for the additional plan requirements and what was implemented and expended on the actions.

No Additional Actions provided.

Overall Analysis

development of goals and actions in the 2021-24 LCAP An explanation of how lessons learned from implementing in-person and distance learning programs in 2020-21 have informed the

supported and validated the need to continue, but refine the Goals and Actions of the LCAP. district. The LCAP Goals and Actions supported the implementation of the Strategies and Initiatives and will continue in the 2021-24 Professional Development, Effective Instruction, Multi-Tiered Systems of Support, Balanced Literacy and College and Career increase in socio-emotional support was needed and will continue in the 2021-24 LCAP. Input from our stakeholders and survey LCAP. The increase in Health and Safety was complemented by the funding of the LCP for PPE, safety equipment, signage etc. The Readiness. Although we altered some of the methods of instruction, the Strategies and Initiatives provided the direction for our The implementation of in-person and distance learning programs in 2020-21 were supported by the SUSD Strategies and Initiatives of

An explanation of how pupil learning loss continues to be assessed and addressed in the 2021–24 LCAP, especially for pupils with

determine the status of the students grade level proficiency. The PLCs have analyzed the student data and are developing plans for proficiency of the students through iReady, BAS, DIBELs and other assessments to determine next steps to English Language Learners. The Pupil Services Department have analyzed the implementation of IEPs as well as the grade level for acceleration. To address the unique needs each school site is creating an EL Needs assessment to address learning loss specific each grade level and determine if any instructional loss occurred to support the need for brief remediation and appropriate scaffolds providing additional support. The PLCs at the school sites identified the implementation of the Guaranteed and Viable curriculum to The pupil learning loss has been assessed through multiple means. The iReady data provided three diagnostic assessments

services requirement. meeting the increased or improved services requirement and the actions or services implemented to meet the increased or improved A description of any substantive differences between the description of the actions or services identified as contributing towards

Program, and Learning Loss substantive differences were provided in each section. used to support students, families and teachers through the distance learning process. The In-Person instruction, Distance Learning All the Actions/Services on the LCAP were implemented with some limitations due to the safety protocols of COVID 19. Funds were

Attendance Plan Overall Analysis of the 2019-20 LCAP and the 2020-21 Learning Continuity and

A description of how the analysis and reflection on student outcomes in the 2019-20 LCAP and 2020-21 Learning Continuity and Attendance Plan have informed the development of the 21-22 through 23-24 LCAP.

- students and provided guidance for next steps. The actions included the following: 1. How did what we learned about what worked and didn't work the past two years inform the LCAP Development Sanger Unified analyzed all the actions in the previous LCAP and determined the effectiveness of each action on unduplicated
- 1.1: Balanced Literacy-District Pre-School
- Maintain with monitoring data of Action
- 1.2: College and Career Readiness-Career Technology Education, Program (VROP) Personnel Support, Advanced Placement Exams
- Maintain Action
- 1.3: Technology-Devices for 1:1 Program, Technology Site Support
- Maintain and Expand Action
- 1.4: Professional Learning-District Professional Learning Initiatives, Teacher Development and Retainment
- Maintain Action
- 1.5: Enrichment Opportunities-Summer School Enrichment, Visual and Performing Arts Support, Dual Language Enrichment Support
- Maintain and Expand Action
- 1.6: Parent and Family Engagement-Parent and Family Engagement Support, Parent Education Program Specialist
- Maintain and Expand Action
- 1.7: Additional Site Allocation- School Site Allocation
- Maintain with monitoring data of Action
- 2.1: Academic Intervention and Support-Additional site After School Program Support, Parent/Student Advocates
- 2.2: Social-Emotional and Behavioral Support-Psychologist at each site, Homeless/Foster Liaison, Restorative Practices Personnel Modify Action
- 2.3: English Learner Support-EL Program Specialist, English Learner PD

Maintain with monitoring data of Action and Expand

- Maintain with monitoring data of Action and Expand
- 3.1: Facilities, Safe School Environment
- Maintain with monitoring data of Action
- 3.2: Additional Transportation
- Maintain with monitoring data of Action
- 3.3: Class Size Reduction
- Maintain with monitoring data of Action

2. How did stakeholder input inform the LCAP development

trend data and progress monitoring, the following aspects of the LCAP were explored for adjustment: As a result of stakeholder input and the analysis of Hanover Research on the 20-21 LCAP Survey and Sanger Unified's analysis of

parents and staff. The addition of a Parent Education Program Specialist will add the needed support system for outreach and Parent and Family Engagement will continue to provide classes in a variety of settings and will include topics recommended by

English Learner Support will include a English Learner Program Specialist that will serve all sites in the district have fully implemented the guided reading program and have trained staff to continue to coach and support teachers in this area. Balanced Literacy will now only include District Pre-School. The Literacy Specialist Teachers will not be funded this year, as all sites

Actions to continue based on stakeholder input and supporting documents to ensure effectiveness include:

Goal 1- Raise Student Achievement for All Students

Balanced Literacy: District Pre- School

College and Career Readiness: AP Exam, CTE VROP Personnel

Technology: Tech Support Specialist to Support One-on-One, Tech Devices 1:1 Program

Professional Learning: District Professional Learning Initiatives, Teacher Development

Enrichment Opportunities: Summer School Enrichment, Visual and Performing Arts, Dual Language Site Support

Parent Engagement: Parent and Family Engagement Support

Additional Site Allocation: Will now include Intervention and Curriculum Support Providers and Site Professional Learning

Goal 2- Close the Achievement Gap

Social, Emotional and Behavioral Support: Psychologist at each site; expansion of services, Homeless/Foster Liaison, Restorative Academic Intervention and Support: SHS/Sequoia/Quail Lake/WAMS After School Programs, Parent Student Advocates

English Learner Support: English Learner Professional Development, English Learner Program Specialist

Justice Personnel, Teacher for Center for Behavioral Support, 7 Para Educators

Goal 3- Ensure a Safe Environment

Facilities, Additional Transportation, Class Size Reduction

There will be a continued focus on closing the achievement gap between all students, EL students and students with disabilities

stakeholders throughout the school year to explore and monitor the progress of implemented actions. Actions supporting this focus are reflected in Goal 2 of the LCAP. Sanger Unified School District will continue to collaborate with

including English Learners, foster youth, low-income students, and students with exceptional needs Stakeholders were supportive in maintaining the broad goals that captured specific actions intended to provide services to all students

In what other ways have the past two years experiences informed the LCAP

continue to maintain, monitor and in some cases expand our current LCAP Actions The stakeholder input including the LCAP Survey, LCAP Guidance Committee and evidence from our Actions verified the need to

Instructions: Introduction

the Annual Update will be completed using the LCAP template and expenditure tables adopted by the State Board of Education Learning Continuity and Attendance Plan must be completed as part of the development of the 2021-22 LCAP. In subsequent years, The Annual Update Template for the 2019-20 Local Control and Accountability Plan (LCAP) and the Annual Update for the 2020-21

lcff@cde.ca.gov. California Department of Education's (CDE's) Local Agency Systems Support Office by phone at 916-319-0809 or by email at For additional questions or technical assistance related to the completion of the LCAP template, please contact the local COE, or the

Year Instructions: Annual Update for the 2019–20 Local Control and Accountability Plan

Annual Update

verbatim from the approved 2019-20 Local Control and Accountability Plan (LCAP). Minor typographical errors may be corrected Duplicate the Goal, Annual Measurable Outcomes, Actions / Services and Analysis tables as needed The planned goals, state and/or local priorities, expected outcomes, actions/services, and budgeted expenditures must be copied

For each goal in 2019-20, identify and review the actual measurable outcomes as compared to the expected annual measurable brief explanation of why the actual measurable outcome is not available. If an alternative metric was used to measure progress towards outcomes identified in 2019-20 for the goal. If an actual measurable outcome is not available due to the impact of COVID-19 provide a the goal, specify the metric used and the actual measurable outcome for that metric

the actual expenditures to implement the actions/services Identify the planned Actions/Services, the budgeted expenditures to implement these actions toward achieving the described goal and

Goal Analysis

Using available state and local data and input from parents, students, teachers, and other stakeholders, respond to the prompts as instructed.

impact of COVID-19 that were not part of the 2019-20 LCAP. students, families, teachers and staff. This description may include a description of actions/services implemented to mitigate the of the school year, describe how the funds were used to support students, including low-income, English learner, or foster youth If funds budgeted for Actions/Services that were not implemented were expended on other actions and services through the end

Describe the overall successes and challenges in implementing the actions/services. As part of the description, specify which encouraged to include a description of the overall effectiveness of the actions/services to achieve the goal actions/services were not implemented due to the impact of COVID-19, as applicable. To the extent practicable, LEAs are

Plan Instructions: Annual Update for the 2020–21 Learning Continuity and Attendance

Annual Update

Plan. Minor typographical errors may be corrected The action descriptions and budgeted expenditures must be copied verbatim from the 2020-21 Learning Continuity and Attendance

Actions Related to In-Person Instructional Offerings

- In the table, identify the planned actions and the budgeted expenditures to implement actions related to in-person instruction and the estimated actual expenditures to implement the actions. Add additional rows to the table as needed
- what was implemented and/or expended on the actions, as applicable Describe any substantive differences between the planned actions and/or budgeted expenditures for in-person instruction and
- Using available state and/or local data and feedback from stakeholders, including parents, students, teachers and staff, describe person instruction was not provided to any students in 2020-21, please state as such. the successes and challenges experienced in implementing in-person instruction in the 2020-21 school year, as applicable. If in-

Actions Related to the Distance Learning Program

- In the table, identify the planned actions and the budgeted expenditures to implement actions related to the distance learning program and the estimated actual expenditures to implement the actions. Add additional rows to the table as needed
- program and what was implemented and/or expended on the actions, as applicable Describe any substantive differences between the planned actions and/or budgeted expenditures for the distance learning
- areas, as applicable: Using available state and/or local data and feedback from stakeholders, including parents, students, teachers and staff, describe the successes and challenges experienced in implementing distance learning in the 2020-21 school year in each of the following
- Continuity of Instruction
- Access to Devices and Connectivity,

- Pupil Participation and Progress,
- Distance Learning Professional Development
- Staff Roles and Responsibilities, and
- Supports for Pupils with Unique Needs, including English learners, pupils with exceptional needs served across the full continuum of placements, pupils in foster care, and pupils who are experiencing homelessness

date. If distance learning was not provided to any students in 2020-21, please state as such. To the extent practicable, LEAs are encouraged to include an analysis of the effectiveness of the distance learning program to

Actions Related to Pupil Learning Loss

- loss and the estimated actual expenditures to implement the actions. Add additional rows to the table as needed In the table, identify the planned actions and the budgeted expenditures to implement actions related to addressing pupil learning
- loss and what was implemented and/or expended on the actions, as applicable. Describe any substantive differences between the planned actions and/or budgeted expenditures for addressing pupil learning
- Using available state and/or local data and feedback from stakeholders, including parents, students, teachers and staff, describe the successes and challenges experienced in addressing Pupil Learning Loss in the 2020-21 school year, as applicable. To the are English learners; low-income; foster youth; pupils with exceptional needs; and pupils who are experiencing homelessness, extent practicable, include an analysis of the effectiveness of the efforts to address pupil learning loss, including for pupils who

Analysis of Mental Health and Social and Emotional Well-Being

Using available state and/or local data and feedback from stakeholders, including parents, students, teachers and staff, describe both pupils and staff during the 2020-21 school year, as applicable. the successes and challenges experienced in monitoring and supporting Mental Health and Social and Emotional Well-Being of

Analysis of Pupil and Family Engagement and Outreach

Using available state and/or local data and feedback from stakeholders, including parents, students, teachers and staff, describe the successes and challenges related to pupil engagement and outreach during the 2020-21 school year, including implementing pupils and their parents or guardians when pupils were not meeting compulsory education requirements or engaging in tiered reengagement strategies for pupils who were absent from distance learning and the efforts of the LEA in reaching out to instruction, as applicable

Analysis of School Nutrition

Sanger Academy Charter

Annual Update for Developing the 2021-22 Local Control and Accountability Plan

Using available state and/or local data and feedback from stakeholders, including parents, students, teachers and staff, describe year, whether participating in in-person instruction or distance learning, as applicable the successes and challenges experienced in providing nutritionally adequate meals for all pupils during the 2020-21 school

Analysis of Additional Actions to Implement the Learning Continuity Plan

- actual expenditures to implement the actions, as applicable. Add additional rows to the table as needed In the table, identify the section, the planned actions and the budgeted expenditures for the additional actions and the estimated
- Describe any substantive differences between the planned actions and/or budgeted expenditures for the additional actions to implement the learning continuity plan and what was implemented and/or expended on the actions, as applicable

Overall Analysis of the 2020-21 Learning Continuity and Attendance Plan

The Overall Analysis prompts are to be responded to only once, following an analysis of the Learning Continuity and Attendance Plan.

- have informed the development of goals and actions in the 2021–24 LCAP. Provide an explanation of how the lessons learned from implementing in-person and distance learning programs in 2020-21
- As part of this analysis, LEAs are encouraged to consider how their ongoing response to the COVID-19 pandemic has informed the development of goals and actions in the 2021–24 LCAP, such as health and safety considerations, distance learning, monitoring and supporting mental health and social-emotional well-being and engaging pupils and families
- continuum of placements, pupils in foster care, and pupils who are experiencing homelessness). pupils with unique needs (including low income students, English learners, pupils with disabilities served across the full Provide an explanation of how pupil learning loss continues to be assessed and addressed in the 2021–24 LCAP, especially for
- provided a description of substantive differences to actions and/or services identified as contributing towards meeting the actions and/or services that the LEA implemented to meet the increased or improved services requirement. If the LEA has increased or improved services requirement, pursuant to California Code of Regulations, Title 5 (5 CCR) Section 15496, and the Describe any substantive differences between the actions and/or services identified as contributing towards meeting the Additional Actions sections of the Annual Update the LEA is not required to include those descriptions as part of this description. increased or improved services requirement within the In-Person Instruction, Distance Learning Program, Learning Loss, or

Attendance Plan Overall Analysis of the 2019-20 LCAP and the 2020-21 Learning Continuity and

Learning Continuity and Attendance Plan. The Overall Analysis prompt is to be responded to only once, following the analysis of both the 2019-20 LCAP and the 2020-21

Describe how the analysis and reflection related to student outcomes in the 2019-20 LCAP and 2020-21 Learning Continuity and Attendance Plan have informed the development of the 21-22 through 23-24 LCAP, as applicable

California Department of Education January 2021

Annual Update for the 2019–20 Local Control and Accountability Plan Year **Expenditure Summary**

Total Expenditures by Funding Source		
Funding Source	2019-20 Annual Update Budgeted	2019-20 Annual Update Actual
All Funding Sources	111,838,524.00	119,110,560.00
	0.00	0.00
Base	89,690,000.00	96,371,166.34
Local Supplemental/Concentration	22,148,524.00	22,739,393.66

^{*} Totals based on expenditure amounts in goal and annual update sections.

Total Expenditures by Object Type		
Object Type	2019-20 Annual Update Budgeted	2019-20 Annual Update Actual
All Expenditure Types	111,838,524.00	119,110,560.00
0000: Unrestricted	89,690,000.00	96,371,166.34
1000-1999: Certificated Personnel Salaries	12,561,551.00	12,290,779.51
2000-2999: Classified Personnel Salaries	5,870,200.00	4,754,483.07
4000-4999: Books And Supplies	1,608,711.00	603,866.91
5000-5999: Services And Other Operating Expenditures	1,508,062.00	1,129,831.63
6000-6999: Capital Outlay	600,000.00	3,268,912.65
7000-7439: Other Outgo	0.00	691,519.89
Not Applicable	0.00	0.00

^{*} Totals based on expenditure amounts in goal and annual update sections.

L	Total Expenditures by Object Type and Funding Source	urce	
Object Type	Funding Source	2019-20 Annual Update Budgeted	2019-20 Annual Update Actual
All Expenditure Types	All Funding Sources	111,838,524.00	119,110,560.00
0000: Unrestricted	Base	89,690,000.00	96,371,166.34
1000-1999: Certificated Personnel Salaries	Local Supplemental/Concentration	12,561,551.00	12,290,779.51
2000-2999: Classified Personnel Salaries	Local Supplemental/Concentration	5,870,200.00	4,754,483.07
4000-4999: Books And Supplies	Local Supplemental/Concentration	1,608,711.00	603,866.91
5000-5999: Services And Other Operating Expenditures	Local Supplemental/Concentration	1,508,062.00	1,129,831.63
6000-6999: Capital Outlay	Local Supplemental/Concentration	600,000.00	3,268,912.65
7000-7439: Other Outgo	Local Supplemental/Concentration	0.00	691,519.89
Not Applicable		0.00	0.00

^{*} Totals based on expenditure amounts in goal and annual update sections.

	Total Expenditures by Goal	
	2019-20	2019-20
Goal	Annual Update	Annual Update
	Budgeted	Actual
Goal 1	104,613,024.00	109,925,730.33
Goal 2	4,595,500.00	3,964,188.12
Goal 3	2,630,000.00	5,220,641.55

^{*} Totals based on expenditure amounts in goal and annual update sections.

Annual Update for the 2020–21 Learning Continuity and Attendance Plan **Expenditure Summary**

Total Expe	Total Expenditures by Offering/Program	
Offering/Program	2020-21 Budgeted	2020-21 Actual
In-Person Instructional Offerings	\$410,000.00	\$1,194,000.00
Distance Learning Program	\$4,198,000.00	\$4,860,300.00
Pupil Learning Loss	\$210,000.00	\$210,000.00
Additional Actions and Plan Requirements		
All Expenditures in Learning Continuity and Attendance Plan	\$4,818,000.00	\$6,264,300.00

Expenditures by Offering/Progran	Expenditures by Offering/Program (Not Contributing to Increased/Improved requirement)	requirement)
Offering/Program	2020-21 Budgeted	2020-21 Actual
In-Person Instructional Offerings	\$410,000.00	\$1,194,000.00
Distance Learning Program	\$4,198,000.00	\$4,860,300.00
Pupil Learning Loss	\$210,000.00	\$210,000.00
Additional Actions and Plan Requirements		
All Expenditures in Learning Continuity and Attendance Plan	\$4,818,000.00	\$6,264,300.00

Expenditures by Offering/Progra	Expenditures by Offering/Program (Contributing to Increased/Improved requirement)	quirement)
Offering/Program	2020-21 Budgeted	2020-21 Actual
In-Person Instructional Offerings		
Distance Learning Program		
Pupil Learning Loss		
Additional Actions and Plan Requirements		
All Expenditures in Learning Continuity and Attendance Plan		



Local Control Accountability Plan

The instructions for completing the Local Control and Accountability Plan (LCAP) follow the template

Sanger Academy Charter P	Local Educational Agency (LEA) Name C
Mark Coleman Principal	Contact Name and Title
mark_coleman@sangerusd.net (559) 524-6521	Email and Phone

Plan Summary [2021-22]

General Information

A description of the LEA, its schools, and its students

as White and 2.9% Asian (July 2019 US Census Quick Facts). The median income for a household in the city was \$48,929 and 26.7% of the Sanger is located in the heart of the Central Valley, approximately 12 miles southeast of the City of Fresno, in Fresno County. The city of population living below the poverty line. Sanger is a rural, agriculturally based community with a population of 25,339. Of the total population, 83% are identified as Hispanic, 12.4 %

schools currently number 12,641 students. Of Sanger Unified students, 68% (8,589 students) of our students qualify for Free and Reduced Centerville, Del Rey, Fairmont, Lone Star, Tivy Valley and portions of the Sunnyside area of metropolitan Fresno. Attendance in the District's square miles and serves a population of 56,614. Within the boundaries of Sanger Unified are the city of Sanger and the communities of Sanger Unified has twenty schools, including three charter schools, a community day school, and an adult school. The district covers 180

Attendance rate, a rate we continually strive to improve Lunch, and 14% (1,788 students) are English Language learners. Despite the challenges our children face, Sanger has an 84% Daily

successful and achieve their dreams." Our district is centered on the educational practices that focus all efforts on three goals: Our district operates on the vision that "All students will have the options to demonstrate what they learn and the opportunities to be

- 1. Raise the achievement of ALL students
- 2. Close the achievement gap
- 3. Ensure a safe environment

We push to achieve those goals through the following Strategies and Initiatives:

Strategies:

- 1. Professional Learning Communities
- 2. Effective Instruction
- Multi-Tiered Systems of Support

Initiatives

- Balanced Literacy
- 2. College and Career Readiness

Unified Sanger Unified's success continues to be built on foundational Beliefs that have been consistent and are pervasive in the culture of Sanger

Hope is not a strategy

Every child can and must learn It's about learning Don't blame the kids

Reflections: Successes

A description of successes and/or progress based on a review of the California School Dashboard (Dashboard) and local data

disadvantaged student group increased in both ELA and Math Dashboards. The Hispanic student group increased in ELA and Math. In terms decreased in Suspension Dashboard. of specific schools, 13 out of 17 schools increased in the ELA Dashboard, 13 out of 17 increased in Math Dashboard, 5 out of 20 schools Mathematics Dashboard. The English Learner student group increased in English Language Arts Dashboard. The socioeconomically well as Student Groups. In terms of progress, the All student group increased in both the English Language Arts Dashboard and the Mathematics, Chronic Absenteeism, College and Career, Graduation Rate and Suspension Rate. We examined the data for all students as Sanger Unified focused on the analysis of the most recent release of the California Dashboards for English Language Arts,

Reflections: Identified Need

performance and significant performance gaps among student groups on Dashboard indicators, and any steps taken to address those areas. A description of any areas that need significant improvement based on a review of Dashboard and local data, including any areas of low

groups. For Chronic Absenteeism, the All group was at the Green level with a rate of 6.4% and the Homeless group was at the Red level with a rate of 21.3%. For Graduation, the All group was at the Blue level with a rate of 96.6% and the White student group at the Yellow level with Absenteeism and Graduation showed a discrepancy of two or more performance levels between the All students and targeted student Sanger Unified performed at an Orange level in English Language Arts and Math on the overall for the All student group. The English level was also the result of a minimal increase (1.5) in the average distance from the standard. In addition, the indicators of Chronic Language Arts performance level was due to a minimal increase (1.1) in the average distance from the standard and the Math performance

Plan of Action

- in our student data, by setting clear goals as identified by the standards while providing students options and choice Implement Universal Design for Learning- designed to provide access to all learners especially those on the margins as indicated
- Continue to focus on Academic Discourse in student discussion and lesson design, expand teacher and leadership capacity in implementing and monitoring Academic Discourse
- Teachers continue to use and refine Effective instruction to improve student achievement
- Professional development for new teachers and referred to teachers which focuses on best practices and effective instruction
- Professional Learning Communities utilize high leverage team actions to address instructional practices that analyze a unit (before, after and during) to improve student achievement
- progress monitoring of student performance data Multi Tiered Systems of Support (MTSS) improvement cycle process will be used for continual and consistent analysis and
- Supported MTSS improvement cycle process for targeted schools and/or student groups
- Differentiated supports will be provided to schools based on identified areas of need
- Include special education teachers in training aimed at unpacking standards and determination of essential standards
- RTI implemented with fidelity and utilizing a model that does not pull a student from core content to offer support.
- Modeled instruction by District Instructional Specialist (DIS) and Curriculum Support Provider (CSP)
- Lesson study opportunities at sites
- Math walks with DISs, administration, and CSPs supporting high quality math instruction using mathematical practices
- models of support. Maximize time in general education classroom accessing core instruction through expansion of co-teaching and other embedded
- Continued Professional Development on Designated (ELD) topics to build capacity of administration, coaches (e.g., EL Site Contacts), and teachers which will improve effectiveness of site ELD implementation.
- Push in extra support with DIS on a regular basis to support sites on how to utilize ELD resources available in Sanger Learns
- Refocus teachers on using Language Matrices aligned to ELD and CA standards for Speaking and Listening
- Peer observations/instructional rounds to observe ELD strategies and academic discourse Differentiated supports will be provided to schools based on identified areas of need
- Increase support in core content areas for Special Education Students

LCAP Highlights

A brief overview of the LCAP, including any key features that should be emphasized

of our first LCAP and have been the driving force behind the clarity of leadership and stability from the SUSD school board, Superintendent, principals, teachers and classified staff. The three goals that guide our decision making process include the following: Sanger Unified has maintained a clear and articulate focus on the goals of the district. The goals were established prior to the development

- 1. Raise the Achievement of ALL Students
- Close the Achievement Gap
- 3. Ensure a Safe Environment

initiatives (Balanced Literacy and College and Career Readiness). Sanger Unified leadership analyzed multiple measures of data including; the California Dashboards, the required LCAP metrics and other Unified strategies (Professional Learning Communities, Effective Instruction and Multi-tiered Systems of Support) and the Sanger Unified local measures at the district and site levels to determine student achievement. In addition, we focused on the implementation of our Sanger

Through the analysis we have determined to focus on the following actions

College and Career Readiness Skills

Academic Intervention and Support

Social-Emotional and Behavioral Support

Enrichment Arts and Science

Professional Learning

Technology

Additional School Site Allocation

Early Literacy

Class Size Reduction

Facilities

Additional Transportation

data and progress monitoring, the following aspects of the LCAP were explored for adjustment: As a result of stakeholder input and the analysis of Hanover Research on the 20-21 LCAP Survey and Sanger Unified's analysis of trend

staff. The addition of a Parent Education Program Specialist will add the needed support system for outreach and education. Parent and Family Engagement will continue to provide classes in a variety of settings and will include topics recommended by parents and

fully implemented the guided reading program and have trained staff to continue to coach and support teachers in this area Balanced Literacy will now only include District Pre-School. The Literacy Specialist Teachers will not be funded this year, as all sites have

English Learner Support will include a English Learner Program Specialist that will serve all sites in the district

and Performing Arts, Transportation and safety of Facilities as another top recommendation. Actions also high on the list this year include: Class Size Reduction, Enrichment Arts and Science, Visual include: Social Emotional Support, Academic Intervention and College and Career. Support Systems and Education for families is emerging including English Learners, foster youth, low-income students, and students with exceptional needs. The top 3 priorities of stakeholders Stakeholders were supportive in maintaining the broad goals that captured specific actions intended to provide services to all students

Actions to continue based on stakeholder input and supporting documents to ensure effectiveness include:

Goal 1- Raise Student Achievement for All Students

Balanced Literacy: District Pre- School

College and Career Readiness: AP Exam, CTE VROP Personnel

Technology: Tech Support Specialist to Support One-on-One, Tech Devices 1:1 Program

Professional Learning: District Professional Learning Initiatives, Teacher Development

Enrichment Opportunities: Summer School Enrichment, Visual and Performing Arts, Dual Language Site Support

Parent Engagement: Parent and Family Engagement Support

Additional Site Allocation: Will now include Intervention and Curriculum Support Providers and Site Professional Learning

Goal 2- Close the Achievement Gap

Academic Intervention and Support: SHS/Sequoia/Quail Lake/WAMS After School Programs, Parent Student Advocates

Personnel, Teacher for Center for Behavioral Support, 7 Para Educators Social, Emotional and Behavioral Support: Psychologist at each site; expansion of services, Homeless/Foster Liaison, Restorative Justice

English Learner Support: English Learner Professional Development, English Learner Program Specialist

Goal 3- Ensure a Safe Environment

Facilities, Additional Transportation, Class Size Reduction

supporting this focus are reflected in Goal 2. There will be a continued focus on closing the achievement gap between all students, EL students and students with disabilities. Actions

of implemented actions Sanger Unified School District will continue to collaborate with stakeholders throughout the school year to explore and monitor the progress

Comprehensive Support and Improvement

An LEA with a school or schools eligible for comprehensive support and improvement must respond to the following prompts

Schools Identified

A list of the schools in the LEA that are eligible for comprehensive support and improvement

Sanger Community Day School

Support for Identified Schools

A description of how the LEA has or will support its eligible schools in developing comprehensive support and improvement plans

goals: 1) Raise the achievement of ALL students, 2) Close the achievement gap, and 3) Ensure a safe environment. These three goals have opportunities to be successful and achieve their dreams." Our district is centered on the educational practices that focus all efforts on three child can and must learn. consistent and are pervasive in the culture of Sanger Unified: Hope is not a strategy, Don't blame the kids, It's about learning, and Every Literacy, and College and Career Readiness. Sanger Unified's success continues to be built on foundational Beliefs that have been following Strategies and Initiatives: Professional Learning Communities, Effective Instruction, Multi-Tiered Systems of Support, Balanced been established over the last 15 years and continue to provide guidance for all schools. We push to achieve those goals through the Sanger Unified School District operates on the vision that "All students will have the options to demonstrate what they learn and the

CDS for an expellable offense. If the student is granted a "second chance" at staying in Sanger Unified via CDS, he or she must follow the stipulations on the rehabilitation contract. A student must maintain a 2.0 GPA, 97% attendance, no suspensions, counseling, and any other provide them the options and opportunities their peers have to succeed. All students must eventually transfer to another school to graduate services based on the offense. Our goal is to keep students in the district and maintain their understanding that our goal as a district is to concerns. Some of the students are on temporarily suspended expulsions. A suspended expulsion is granted when a student is placed at to a traditional school setting. Students are at risk of not graduating because of poor attendance, lack of credits, or serious behavior having difficulties in the following areas: behavioral issues, academic credit recovery, attendance issues, and/or having difficulty transitioning Sanger Community Day School (CDS) provides an alternative educational environment to students in grades 7th through 10th, who are

one part-time school psychologist. CDS' support staff consists of: one full time office manager, one part time clerical assistance, one campus students in grades 7-10. CDS certificated staff consists of a principal, four full-time teachers for core curriculum areas, two part-time students). The school is currently serving 37 students. During the 2019-2020 school year, CDS enrolled and served approximately 90 students in preparation toward our comprehensive high schools (middle school students) and progressing toward graduation (high school safety officer, one noon aide, one part time custodian, and one district food service personnel intervention teachers, one part-time Resource Specialist (RSP) teacher, one full time Students Assistance Program (SAP) counselor, and consistent and engaging learning environment that meets the individual needs of all students enrolled at CDS. Ultimately, CDS assists An average length of time of placement for students is one semester, depending on their rehabilitation plan. Our purpose is to create a

students). As a result of meeting the CSI criteria for two years in a row, CDS was designated a CSI school. On local measures, Major students (12.2% - 9 of 74 students). In addition, the 2019 California Department of Education Dashboard showed Red levels for All Students Chronic Absenteeism, or English Learner dashboards on the state exams CDS only receives the color designation for the Suspension dashboard and not the English Language Arts, Mathematics majors and have taken a downward trend. A point to consider is that due to the low number of students that attend and grade levels tested offenses were at their highest in 2017/2018 but have declined in the last two years. Minors offenses appear to follow a similar pattern to rates of suspensions and meeting the criteria for a CSI school. The 2018 California Department of Education Dashboard showed Orange ameliorate the issues. The committee was notified that CDS was identified as a CSI school during the 2018/2019 school-year due to its high committee. The purpose of the committee was to identify the practices which lead CDS to the CSI eligibility and search for practices to Upon the identification of the CSI status, Sanger Unified School District and Sanger Community Day School (CDS) developed a CSI (23.0% - 20 of 87), Socioeconomically Disadvantaged students (24.1% - 19 of 79 students), and Hispanic students (23.0% - 17 of 74 levels for All Students (12.9% - 11 of 85 students), Socioeconomically Disadvantaged students (14.3% - 11 of 77 students), and Hispanic

sources such as grades, absenteeism, rates, mental health referrals, and academic achievement. Furthermore, the process of continuous able to discuss student by student rather than raw numbers and subgroup demographic only data. The team was composed of teachers the Café Con Ponce meetings and School Site Council meetings. Stakeholders also completed annual parent surveys in the spring of each Principal Summit is delivered to the site, stakeholders, and district office personnel. In addition, stakeholders were able to provide input via principal develops a Principal's Summit that provides insight to the data and identifies school established goals to meet for the year. The minor/major data, restorative justice practices, counseling referrals, CDS Internal discipline logs, and the CDE data dashboard. Each year the Achievement (SPSA) plan, Comprehensive School Safety Plan (CSSP), Power-school, grades, attendance, Healthy Kids Surveys, by gathering and analyzing data from the current Western Association of Schools and Colleges (WASC) visit, School Plan for Student parents, office staff, support staff, school counselor, school administrator and a district supervisor. The team analyzed data from a variety of Community Day school is the limited number of students and the relationship building culture of the staff. As the team analyzes data, they are The team met once per week to analyze the data and determine the best plan of action to address the issue at hand. The strength of the improvement began with the FCSS CSI collaborative team along with our SUSD/CDS CSI team. The team developed a needs assessment

CCR program at CDS increasing student self-efficacy, student engagement, and reducing the discipline and suspension rates would be by the expansion of the safe environment. Based on these data discussions, it was determined that the most effective approach to strengthening the school culture teachers reported that on those days, they had opportunities to strengthen their relationships with their students which led to a positive and Furthermore, the needs assessment yielded a decline in discipline referrals and suspensions on Wednesdays and on days which expanded learning beyond the classroom. Students participate in the College and Career Readiness (CCR) Program on Wednesdays. In addition,

The 5th outcome goal is to allow the student to develop a relationship with a possible employer once the student is of age continue to learn and engage in a safe manner. The 4th phase will allow students to engage in real life career activities i.e. learn in real time expose them to the environment. The 3rd phase will be the apprenticeship component. Students will be transported to the worksite to choosing. The 1st phase will be the onsite career day. The 2nd phase will provide students opportunities to go directly to the work area to basis, which students at CDS currently do not have. CDS will develop a multi-tier system to allow students to explore careers of their SUSD will continue to meet and evaluate MTSS data. Students at comprehensive high schools have a variety of career options on a daily careers they have chosen to explore. The goal is for CDS to continue to expand its college and career readiness options for our students courses offers an off-site component. This phase of the course is designed to give students real-life exposure and experiences in the as Culinary Arts, Video Production, Culinary, Wood Working, Computer Programming, and Entrepreneurship. Each of the aforementioned Sanger Community Day School offers a CCR class one time per week. Students have the option of selecting from a variety of courses such

professional careers. CDS will utilize the data to develop career options and opportunities of high interest for our students provided to every student at CDS. The data will serve to provide students with a guide as they progress throughout their educational and words, moving forward from here. These curriculums will be utilized daily during the Leadership class (1st period). A career inventory will be root of the problem) approach. The 7 habits main focus is on a cognitive behavior approach (learning replacement behaviors). In other delivered daily along with the 2nd Step in the Leadership class. The 2nd step program appears more of a psycho-analytical (getting to the CDS will utilize the 7 Habits of Highly Effective Teens books, curriculum and activities along with the CCR program. These activities will be more relevant program to CDS students, we will implement a supplemental personal growth/goal setting curriculum. To achieve this goal, experiences for our students. The goal is to ensure the CCR Program is predictable and sustainable for years to come. In an effort to offer turn will facilitate trips to those locales. With access to transportation, teachers will feel more confident to plan and organize such offsite weekly basis. Teachers will be responsible for connecting and developing relationships with community businesses and colleges, which in Readiness Component. Teachers and Counselors will have the responsibility of planning a variety of real-life experience expeditions on a In an effort to reduce the number of suspensions, CDS will have the ease and confidence to deliver a more robust College and Career

are equal to all the other sites within the district. The Administrative staff, Counseling staff, Health staff, clerical, and safety officer, and provided to the site. We have not determined any resource inequities both budgetary and personnel for CDS relative to all the other SUSD requires small class sizes with appropriate support staff. An Area Administrator is assigned to CDS to ensure appropriate resources are teacher ratios to students are appropriate for a community day school setting. Sanger Unified recognizes the community day school setting Sanger Unified provides equal to or greater level of funding for Sanger Community Day School. The funding formulas for Title I and LCAP

CDS staff prides itself on their instructional practices that are always improving and engaging students in learning with the goal of providing SUSD Guaranteed and Viable Curriculum. The work for improving strategies is due to our staff's approach in Professional Learning sites. The collaboration is not only within our site's staff, but outreaches to other sites and district instructional specialists to assist in bridging continue to look at curriculum, strategies, and rigor to develop scaffolds that can help students achieve upon returning to their comprehensive at refining our curriculum to match that to our parent schools: Washington Academic Middle School and Sanger High School. CDS PLCs Common Core State Standards (CCSS) and California Assessment of Student Performance and Progress (CAASPP) have shifted us to look PLC collaborates to design curriculum and instruction to meet the needs of all learners with strong first time lessons. The changes to Community (PLCs). Our PLC is special because it contains all disciplines rather than traditional PLCs that are designed by grade level.

Monitoring and Evaluating Effectiveness

A description of how the LEA will monitor and evaluate the plan to support student and school improvement

appropriate. The implementation and impact of the CCR program will be added to the MTSS process. Additional data of student student knowledge of CCR initiatives at the beginning and end of the year or entry and exit if the student leaves mid-year. compared to the other output data from the MTSS process described below. In addition, CDS plans to provide a pre-test and post-test of participation in CCR, engagement data provided by the teachers and reflection summaries of the student experience will be analyzed and of the academic, behavioral, and socio-emotional data of all students, targeted student groups as well as individual student needs when the last 10 years. Currently the sites are expected to identify district and site level data each month and provide analysis by identifying trends the services are calibrated with the CSI plan. The MTSS process is used throughout the district and has been implemented and refined over The CSI stakeholders along with a SUSD supervisor will meet monthly to analyze Multi-Tiered Systems of Support (MTSS) data to ensure

discipline data, various types of PBIS data, D/F list data, SEL data, iReady data, NWEA data, Restorative practice data, students on-track Accountability Plan (LCAP) at Community Day School Western Association of Schools and Colleges (WASC) plan, the principal's summit plan and district/school Local Control Local Control and meetings. In addition to the CSI plan, the MTSS data analysis supports the School Plan for Student Achievement (SPSA) plan, the site level practices data and college and career readiness data, attendance and engagement data, D/F and GPA data will be discussed in the MTSS Sanger Community Day school, the specific data related to minor/major discipline infractions, suspension and expulsion data, Restorative specific data, FAFSA completion data, A-G on track data, suspension and expulsion data, and college and career readiness data. For the data, seniors on-track data, Attendance and Engagement data, Chronic absenteeism data, classroom walkthrough data, English Learner site focused data as well as district data expectations. Examples of data includes reading scores in DIBELs and BAS, minor and major Administrative Professional Learning Communities, and district leaders in the District MTSS team. The data analyzed varies and includes of improvement. The cycle of improvement not only includes the site level, but also the feedback loop includes leaders from other sites in our constant progress monitoring. The process ensures equity and access for all learners and expects the implementation of a continuous cycle The purpose of the SUSD MTSS process addresses the needs of students through screening data, researched based interventions, and

Stakeholder Engagement

A summary of the stakeholder process and how the stakeholder engagement was considered before finalizing the LCAP

been clearly identified and articulated as the following: Stakeholder engagement for the LCAP followed the same communication structures in addition to specific presentation sessions focused on the LCFF and provided information to parents, administrators, teachers, and students. Throughout this process, the goals of the district have Sanger Unified School District has existing structures in place to disseminate information and seek input from parents, staff, and community.

- 1. Raise the Achievement of ALL Students
- 2. Close the Achievement Gap
- 3. Ensure a Safe Environment

Parent/School Staff/ Student/Community LCAP Stakeholder Survey

as an open ended response with any additional thoughts related to community involvement in Sanger Unified opportunities to respond to current LCAP services including Student Support Services, Multi-Tiered Systems of Support, College and Career Respondents were able to indicate how much they agree or disagree with statements, how satisfied they are with a variety of topics as well Readiness, School Climate and Culture, Professional Development, Parent and Community Engagement and District Priorities. to survey parents, teachers/staff, students and community. Survey included a series screener questions, background questions, as well as As part of the planning process for updating our Local Control Accountability Plan (LCAP), Sanger Unified contracted with Hanover Research

Survey responses contained a statistically-appropriate sample of all stakeholder groups

A total of 4,120 responded to the online survey from February 2- February 12.

are on an Individualized Education Plan, 1% are Migrant and .2% are foster parents and 65% were none of the above Of the respondents, 27% qualify for free or reduced price meals, 7% indicated their children are English Learners, 4% indicated their children

survey is distributed in English, Spanish and Hmong. the input is used improve services for students. The expected return rate is 85% for elementary sites and 75% for secondary sites. The In addition to the LCAP Survey, the District also provides a Parent Survey to all parents and every school. The survey goes out in March and

LCAP Presentation/Discussion/Input sessions

Each site principal communicates the imporatance and intent of LCAP and encourages input from all stakeholders

Components of the communication include the following:

Three District Goals

Goal 1: The District will provide a high quality system to raise the academic achievement of all students

- 1. Students provided sufficient access to standards aligned curricular materials as measured by local indicator self-reflection tool. (Priority 1)
- 2. Implementation of the CA state standards as measured by the state self-reflection tool. (Priority 2)
- 3. CAASPP Student Average Distance from Level 3 in English Language Arts (ELA) for all students including applicable Student Groups (Priority 4)
- 4. CAASPP Student Average Distance from Level 3 in Mathematics for all students including applicable Student Groups (Priority 4)
- 5. A-G Completion rates for all students including applicable Student Groups (Priority 4)
- 6. Career Tech Education Pathway Completion rate for all students including applicable Student Groups (Priority 4)
- 7. Advanced Placement pass rate for all students scoring 3 or higher including applicable Student Groups (Priority 4)
- students including applicable Student Groups. (Priority 4) Early Assessment Program English Language Arts (ELA) pass rate for students meeting Conditionally Ready or higher status for all
- applicable Student Groups. (Priority 4) 9. Early Assessment Program Mathematics pass rate for students meeting Conditionally Ready or higher status for all students including
- 10. Student access to a broad course of study as measured by the analysis of school site master schedule (Priority 7)
- CDE Interim Comprehensive Assessments for English Language Arts (ELA) (Priority 8) 11. Other Pupil Outcome - Student Met or Exceeded rate on SUSD TK-2 District Progress Assessments in English Language Arts (ELA) and
- Comprehensive Assessments for Mathematics (Priority 8) 12. Other Pupil Outcome - Student Met or Exceeded rate on SUSD TK-2 District Progress Assessments in Mathematics and CDE Interim

with a focus on narrowing the achievement gap for all subgroups Goal 2: The District will provide a high quality educational system for all students focusing on high academic rigor with a Multi-Tiered System

- 13. English Learners making annual growth as measured by/ELPAC annual growth data (Priority 4)
- 14. English Learner Reclassification rate (Priority 4)

- 15. Middle school dropout rates for all and applicable Student Groups (Priority 5)
- 16. High school dropout rates for all and applicable Student Groups (Priority 5)
- 17. High school graduation rates for all and applicable Student Groups (Priority 5)
- Locally defined Sanger Pledge/Central Valley Promise rate of: (Priority 8)

Goal 3: The District will operate with increasing efficacy and effectiveness in all areas of operation promoting a safe school environment.

- vacant teacher positions (Priority 1) 19. Properly Credentialed teachers as measured by Misassignments of teachers of English Learners, total teacher misassignments and
- 20. Facilities maintained above 95% as measured by the Facilities Inspection Tool (Priority 1)
- 21. Parent involvement through the local indicator tool (Priority 3)
- 22. Student attendance rates for all and applicable Student Groups (Priority 5)
- 23. Chronic absenteeism rates for all and applicable Student Groups (Priority 5)
- 24. Student suspension rates for all and applicable Student Groups (Priority 6)
- 25. Student expulsion rates for all and applicable Student Groups (Priority 6)
- 26. School climate from locater indicator tool (Priority 6)

In addition to the school site communication, SUSD holds LCAP Stakeholder meetings/input opportunities:

LCAP stakeholder Presentation/ Input:

February 10 DELAC

February 2-12 Hanover LCAP Stakeholder Survey

March 23, April 15 SELPA Meeting- No input provided

April/May Sanger Unified Teachers Association Leadership- Certificated Bargaining Unit collection of responses

April/May SHS/ WAMS Student Groups collection of responses

April/May Foster/ Homeless personal phone calls

April 15, 2021 Dolores Huerta Foundation Community Group

feedback to the district. February 2-12 - Teachers and staff were provided an opportunity during the school day to complete the LCAP survey which provided

Some completed the digital survey during staff meetings and others completed on their own time

Stakeholders were given an opportunity to give input regarding LCAP Actions and Allocations

Community Stakeholders also provided feedback through an open ended survey.

- 1. What services do you suggest Sanger Unified should continue?
- 2. What current services do you suggest Sanger Unified enhance or expand on?
- 3. What services do you suggest Sanger Unified provide that we are not currently providing?
- 4. Other suggestions and input

Goal, Actions, Services and Expenditures Committee. The feedback was one of the many different forms of communication to the district leadership teams to determine ongoing LCAP This information was compiled and shared with the district leadership, site leadership, the DELAC committee and the LCAP Guidance

LCAP Actions and Services

Additional School Site Allocation

Technology

Early Literacy

Academic Intervention and Support

Socio-Emotional and Behavioral Support

English Learner Support

College and Career Readiness

Parent and Community Involvement

Professional Development

Enrichment in Arts and Science

Class Size Reduction

Library and Media Services

Facilities

Transportation

Another avenue for communication and stakeholder input is the LCAP Guidance Committee

review annual progress on District goals, and 4) review other stakeholder input. The role of the LCAP Guidance Committee is to: 1) Advise on LCAP Budget allocation, 2) share information with community members, 3)

Composition: Ensure that parents of students in Sanger Unified, including LCFF target subgroups, make up a majority of the membership

plan that authentically reflects the diverse interests of the community. Through facilitated meetings, the LCAP Guidance Committee members provide important feedback that helps SUSD to shape the LCAP

The LCAP Guidance Committee includes 26 members

- 15 Parents
- 3 EL

8 SED

- 4 None of above
- 4 Students
- 2 Teachers
- 1 Other employee
- 2 Administrators
- 1 SUSD board member
- 1 Community member
- Observers

Superintendent - Adela Jones

Assistant Superintendent Tim Lopez

LCAP Guidance Committee Calendar and Focus Area

August 26, 2020 Learning Continuity Plan review and comment

January 27, 2021 Intro, Norms, Purpose and LCFF/LCAP Overview, LCAP Past and Present, Metrics and Goals and Priorities

March 16, 2021 Student Achievement, Dashboard, EL Services, Stakeholder Input

April 20, 2021 Overview of Goals, Actions, Services and Expenditures, LCAP Survey Results

June 15, 2021 June 15, 2021 May 18, 2021 @ 6pm District Advisory Council Review of LCAP Draft LCAP Writers small group discussions with committee, Budget Overview, Stakeholder Overview, Committee Input @ 4pm District English Language Advisory Council review of LCAP Draft

Curriculum and Instruction Cabinet Meetings- March- May 2021

Met with the curriculum and instruction department leaders and provided an opportunity for input. The team synthesized the input from the LCAP survey and LCAP stakeholder feedback and developed recommendations.

| Meetings and Opportunities to Provide additional input to LCAP Draft

May/June LCAP Guidance Committee meeting. Members will be given opportunities to review LCAP proposed allocations and provide

May 12, 2021 District English Learner Advisory Council to review LCAP draft and provided opportunities for feedback

June 15, 2021 LCAP Guidance Committee/DAC review of LCAP draft and provided opportunities for feedback

The Superintendent sent a letter to the DELAC/DAC and LCAP Guidance committees in response to specific questions

download and send to the district In addition, the LCAP draft will be posted on May 24, 2021 on the district website for comment. An online form was made available to

June 8, 2021 - Public Hearing at Board Meeting

June 22, 2021 - Board Meeting adoption of Sanger Unified LCAP, Annual Update, Budget and Local Indicators

A summary of the feedback provided by specific stakeholder groups.

LCAP Survey 20-21, 19-20, 18-19

problems social or emotional problems, makes them aware of resources that could help them with these needs, and teaches them how to get help for emotional support for students. Around 60 percent of students feel that their school provides resources for helping them when they have communication on social and emotional support services and the 18-19 survey suggested SUSD should provide improved social and existing support networks and to make resources more visible to parents and students. The 19-20 survey suggested increasing Stakeholders for 20-21 survey suggest SUSD provide additional resources and staff for social emotional learning and to further develop Two areas have emerged as a common trend in each of the last 3 years of the LCAP Survey. The first is Social Emotional Learning.

students have the skills to succeed in the workforce or in college after graduation. was to emphasize skills development as part of its College and Career Readiness efforts. Less than two-thirds of staff members agree that preparation. The 19-20 survey suggested SUSD increase opportunities for Career and Technical Education. In 18-19 a top recommendation A recommendation from the 20-21 survey suggested SUSD work with students to ensure they are provided with adequate college and career The second action that emerged in the last 3 years of the LCAP Survey is a focus on College and Career and Career Technical Education.

of the parents and staff mentioned this as a top priority. 18-19, results suggested that SUSD should prioritize developing a system of resources and interventions for struggling students. Nearly half networks for families to support their children. In the 20-21 survey, intervention for struggling students was the number one key finding. In Two additional actions that emerged in the top 3 recommendations for 2 out of the 3 years include intervention for struggling students and

survey, a top recommendation was to provide parents more information on how to support students at home recommended that SUSD further develop existing support networks and make resources more visible to families and students. In the 19-20 The second service that was in the top 3 recommendations for 2 out of 3 years was support systems and networks for families. In 20-21, it is

school facilities for safety Rounding out top findings and/or recommendations include: Reduce Class size, eliminate programs that are not working and modernize

Overall Results by specific groups:

Students: College and Career, Social Emotional Support and Enrichment, Arts, and Science

Bargaining Units: Social Emotional Support, Class Size Reduction, Library, Visual and Performing Arts, Academic Intervention

DELAC: Academic Intervention, Social Emotional Support, Enrichment, Arts, and Science, Visual and Performing Arts, Family Engagement

Community: Social Emotional Support, Academic Intervention, College and Career, Academic Intervention, Transportation, English Learner

Common trends based on written responses for 20-21:

Student Advocates Social Emotional Support including Special Friends/Friendship Club **Pupil Services Health Services** New Social Studies Curriculum Teacher Planning Days Accelerated Reader Healthy Lunch Response to Intervention Professional Learning Technology including apps Summer School PE and Music Teachers LEAP Program (Academic as well as Enrichment) Library services Curriculum and Staff to support English Language Development **English Language Development** Career Pathways Parent Classes/Engagement Class Size Reduction Reading Intervention Literacy Support What services to you suggest Sanger Unified should continue? Campus Monitors Intervention Teachers

STEM Special Education Services-Hire more teachers, psychologists and speech pathologist Smaller class size Social Emotional Support Early Literacy Aides for RSP teacher support Materials and supplies for school sites New electives Athletic Facilities Professional Learning After school tutoring Field Trips Science Visual and Performing Arts including music teacher at all levels Family Support Systems Programs for anti-bullying **Technology Support for Families** Technology Welcoming Families Reading Intervention Teachers What current services do you suggest Sanger Unified enhance or expand on? Transportation- Possibly charge if students live within walking distance Library Services Intervention

Social Emotional Support The LCAP Guidance Committee ranked the actions in the following order: Hire more Social Emotional Support Staff Use people already in special assignments to coach Other suggestions and input Accelerated Reader/ iReady Curriculum, science kits GATE opportunities at all schools **Phonics Curriculum** Hands on classes: Wood Shop, Auto, Ag Mechanics, Home Economics Math Support English Language Learner Support/ Including PD Increase Professional Learning to include Innovation Aides for TK/ Kinder/ elementary classes Class size reduction Mental Health Support for Teachers Saturday Tutoring Enrichment for Math, Science and Social Studies Social Emotional Support for Students **Build Arts and Reading Programs** Programs to enhance healthy eating for families Outreach for Non English Speaking Families Liaison to reach out and help parents learn about school programs Interventions What services do you suggest Sanger Unified provide that we are not currently providing? Academic Intervention Increase teacher planning days

College and Career

Class Size Reduction

Facilities

English Learner Support

Literacy, Technology, Enrichment, Parent Engagement, Additional Site Allocation, Additional Transportation, Professional Learning

A description of the aspects of the LCAP that were influenced by specific stakeholder input

data and progress monitoring, the following aspects of the LCAP were explored for adjustment: As a result of stakeholder input and the analysis of Hanover Research on the 20-21 LCAP Survey and Sanger Unified's analysis of trend

staff. The addition of a Parent Education Program Specialist will add the needed support system for outreach and education Parent and Family Engagement will continue to provide classes in a variety of settings and will include topics recommended by parents and

fully implemented the guided reading program and have trained staff to continue to coach and support teachers in this area Balanced Literacy will now only include District Pre-School. The Literacy Specialist Teachers will not be funded this year, as all sites have

English Learner Support will include a English Learner Program Specialist that will serve all sites in the district

and Performing Arts, Transportation and safety of Facilities as another top recommendation. Actions also high on the list this year include: Class Size Reduction, Enrichment Arts and Science, Visual including English Learners, foster youth, low-income students, and students with exceptional needs. The top 3 priorities of stakeholders include: Social Emotional Support, Academic Intervention and College and Career. Support Systems and Education for families is emerging Stakeholders were supportive in maintaining the broad goals that captured specific actions intended to provide services to all students

Actions to continue based on stakeholder input and supporting documents to ensure effectiveness include:

Goal 1- Raise Student Achievement for All Students

Balanced Literacy: District Pre- School

College and Career Readiness: AP Exam, CTE VROP Personnel

Technology: Tech Support Specialist to Support One-on-One, Tech Devices 1:1 Program

Professional Learning: District Professional Learning Initiatives, Teacher Development

Enrichment Opportunities: Summer School Enrichment, Visual and Performing Arts, Dual Language Site Support

Parent Engagement: Parent and Family Engagement Support

Additional Site Allocation: Will now include Intervention and Curriculum Support Providers and Site Professional Learning

Goal 2- Close the Achievement Gap

Academic Intervention and Support: SHS/Sequoia/Quail Lake/WAMS After School Programs, Parent Student Advocates

Personnel, Teacher for Center for Behavioral Support, 7 Para Educators Social, Emotional and Behavioral Support: Psychologist at each site; expansion of services, Homeless/Foster Liaison, Restorative Justice

English Learner Support: English Learner Professional Development, English Learner Program Specialist

Goal 3- Ensure a Safe Environment

Facilities, Additional Transportation, Class Size Reduction

supporting this focus are reflected in Goal 2 There will be a continued focus on closing the achievement gap between all students, EL students and students with disabilities. Actions

of implemented actions Sanger Unified School District will continue to collaborate with stakeholders throughout the school year to explore and monitor the progress

Goals and Actions

Goal

_	Goal #
The district will provide a high quality educational system to raise the academic achievement of ALL students.	Description

An explanation of why the LEA has developed this goal.

stakeholders and will adjust actions as necessary if data begins to reflect a decrease in outcomes state board adopted standards and provide EL students access to standards for purposes of gaining academic content knowledge and the positive progress by monitoring the implementation of each action described below. The district will continue to consult with English Language proficiency. The district, in collaboration with school staff, will ensure the actions aligned with the goal continue to sustain facilities in good repair and all students have sufficient access to standards aligned materials. Additionally, teachers continue to implement This goal was developed to reflect the core program provided to all students in the district. Data reflects that the district continues to have all

students, including unduplicated students and student groups with a performance gap. The actions and metrics associated with this goal illustrate the year to year growth of both students and students groups with performance gaps. were chosen specifically to target and improve academic performance of all students while closing the achievement gaps. The metrics will This goal was developed because student achievement data shows that Sanger Unified needs to increase the academic achievement of all

Measuring and Reporting Results

Appropriately assigned and fully credentialed teachers	Metric
5% misassigments 0 % vacancies Data Year: 2020-21 Data Source: CALSAAS	Baseline
	Year 1 Outcome
	Year 2 Outcome
	Year 3 Outcome
0% misassignment 0% vacancies Data Year 2023-24 Data Source: CALSAAS	Desired Outcome for 2023–24

Metric	Baseline	Year 1 Outcome	Year 2 Outcome	Year 3 Outcome	Desired Outcome for 2023–24
Access to standards aligned instructional materials	100% Data Year: 2020-21 Data Source: Local Indicator				100% Data Year 2023-24 Data Source: Local Indicator
Implementation of State Standards	Data Year: 2020-21 Data Source: State Self Reflection Tool score of 3.78				Data Year: 2023-24 Data Source: State Self Reflection Tool - Positive Growth from baseline
Pupil Achievement ELA	Data Year: 2018-19 Data Source: State Dashboard All: 53% African Am: 41% Asian: 63% EL: 14% Hispanic: 48% Homeless:50% SED: 37% SWD: 14%				Data Year: 2023-24 Data Source State:Dashboard Positive Growth

Metric	Baseline	Year 1 Outcome	Year 2 Outcome	Year 3 Outcome	Desired Outcome for 2023–24
	White: 73%				
Pupil Achievement	Data Year: 2018-19				Data Year: 2023-24
Math	Data Source: State				Data Source:State
	Dashboard				Dashboard
	All: 43%				Positive Growth
	African Am: 43%				
	Asian: 56%				
	EL: 13%				
	Hispanic: 37%				
	Homeless: 28%				
	SED: 36%				
	SWD: 9%				
	White: 63%				
Pupil Achievement A-	Data Year: 2019-20				Data Year: 2023-24
G	Data Source: CALPADS Cohort				Data Source: CALPADS Cohort
	Outcome 15.2 Report"				Outcome 15.2 Report"
	ALL: 48%				Positive Growth
	African Am: 43%				
	Asian: 75%				
	EL: 11%				
	Hispanic: 43%				
	Homeless*				

%% 6 6 8 3% 37. 2019-20 Ince: S Cohort 5.3.14 Report 6 6 7/% 7/% 7/% 7/% 1: 205% 1s* 1s* 1s* 2019-20 1r. 2019-20 1	Metric	Baseline	Year 1 Outcome	Year 2 Outcome	Year 3 Outcome	Desired Outcome for 2023–24
Data Year: 2019-20 Data Source: CALPADS Cohort Outcome 3.14 Report" ALL: 96% Affican Am: * Asian: 97% EL: * Hispanic: 95% Homeless* SED: 95% SWD: * White: 96% Data Source: Data Source: Data Quest AP Test Report(CollegeBoard) All: 65% African Am: 43% Asian: 75%		SED: 45% SWD: 6% White: 58%				
ALL: 96% African Am: * Asian: 97% EL: * Hispanic: 95% Homeless* SED: 95% SWD: * White: 96% Data Source: Data Source: DataQuest AP Test Report(CollegeBoard) All: 65% African Am: 43% Asian: 75%	nt-	Data Year: 2019-20 Data Source: CALPADS Cohort Outcome 3.14 Report"				Data Year: 2023-24 Data Source: CALPADS Cohort Outcome 3.14 Report"
African Am: * Asian: 97% EL: * Hispanic: 95% Homeless* SED: 95% SWD: * White: 96% Data Year: 2019 - 20 Data Source: DataQuest AP Test Report(CollegeBoard) All: 65% African Am: 43% Asian: 75%		ALL: 96%				Positive Growth
Asian: 97% EL: * Hispanic: 95% Homeless* SED: 95% SWD: * White: 96% DataYear: 2019 - 20 Data Source: DataQuest AP Test Report(CollegeBoard) All: 65% African Am: 43% Asian: 75%		African Am: *				
EL: * Hispanic: 95% Homeless* SED: 95% SWD: * White: 96% DataYear: 2019 - 20 Data Source: DataQuest AP Test Report(CollegeBoard) All: 65% African Am: 43% Asian: 75%		Asian: 97%				
Hispanic: 95% Homeless* SED: 95% SWD: * White: 96% DataYear: 2019 - 20 Data Source: DataQuest AP Test Report(CollegeBoard) All: 65% African Am: 43% Asian: 75%		*				
Homeless* SED: 95% SWD: * White: 96% DataYear: 2019 - 20 Data Source: DataQuest AP Test Report(CollegeBoard) All: 65% African Am: 43% Asian: 75%		Hispanic: 95%				
SED: 95% SWD: * White: 96% DataYear: 2019 - 20 Data Source: DataQuest AP Test Report(CollegeBoard) All: 65% African Am: 43% Asian: 75%		Homeless*				
SWD: * White: 96% DataYear: 2019 - 20 Data Source: DataQuest AP Test Report(CollegeBoard) All: 65% African Am: 43% Asian: 75%		SED: 95%				
White: 96% DataYear: 2019 - 20 Data Source: DataQuest AP Test Report(CollegeBoard) All: 65% African Am: 43% Asian: 75%		SWD: *				
DataYear: 2019 - 20 Data Source: DataQuest AP Test Report(CollegeBoard) All: 65% African Am: 43% Asian: 75%		White: 96%				
All: 65% African Am: 43% Asian: 75%		DataYear: 2019 - 20 Data Source: DataQuest AP Test Report(CollegeBoard)				Data Year: 2023-24 Data Source: DataQuest AP Test Report(CollegeBoard)
EL: 11%	ble student	All: 65% African Am: 43% Asian: 75% EL: 11%				Positive Growth

Pupil Achievement- Early EAP Math pass rate for students meeting conditionally ready for higher status for all students	Pupil Achievement-Early EAP English Language Arts pass rate for students meeting conditionally ready for higher status for all students including student groups	Metric
Data Year: 208-19 Data Source: CAASPP Test Results All:37% African Am: 28%	Hispanic: 43% Homeless* SED: 45% SWD: 6% White: 58% Data Year: 2018-19 Data Source: CAASPP Test Results All: 64% African Am: 44% Asian: 75% EL: 3% Hispanic: 60% Homeless* SED: 59% SWD: 23% White: 85%	Baseline
		Year 1 Outcome
		Year 2 Outcome
		Year 3 Outcome
Data Year: 2023-24 Data Source: CAASP Test Results Positive Growth	Data Data Year: 2023-24 Data Source: CAASPP Test Results Positive Growth	Desired Outcome for 2023–24

Metric	Baseline	Year 1 Outcome	Year 2 Outcome	Year 3 Outcome	Desired Outcome for 2023–24
including student groups	Asian: 55% EL: 3% Hispanic: 30% Homeless* SED: 32% SWD: 7% White: 66%				
Access to a Broad Course of Study	Data Year: 2020-21 100% of students have access to Broad Course of Study Data Source: School Site Master Schedules				Data Year: 2023-24 100% of students have access to Broad Course of Study Data Source: School Site Master Schedules
Other Pupil Outcomes- i ready ELA	Data Year: 2020-21 Data Source: i ready diagnostic reports. First year of implementation. Will have diagnostic report in June for future comparison to be used as the 20-21 baseline data 38% On Grade Level or Above Diagnostic				Data Year: 2020-21 Data Source: i ready diagnostic reports showing positive growth

Other Pupil Outcomes- i ready Math	Metric
Results for #2 of 3 Grades K-8 Data Year: 2020-21 Data Source: i ready diagnostic reports. First year of implementation. Will have diagnostic report in June for future comparison to be used as the 20-21 baseline data 26% On Grade Level or Above Diagnostic Results for #2 of 3 Grades K-8	Baseline
	Year 1 Outcome
	Year 2 Outcome
	Year 3 Outcome
Data Year: 2020-21 Data Source: i ready diagnostic reports showing positive growth	Desired Outcome for 2023–24

Actions

Action #	Title	Description	Total Funds	Contributing
_	District - Charter	Devices for 1:1 program	\$250,000.00	Yes
	Support	Technology site support		
		Unduplicated students perform at a lower proficiency rates on the state indicators on the CAASPP for English Language Arts and Math.		
		To ensure our unduplicated students have access to high quality instructional options, we continue to provide one to one ipad devices		
		to our students. The devices are used in and out of the classroom on		
		a daily basis to access specific blended learning programs, enhance		
		student to student collaboration, teacher interaction and access to		

Description tech enhanced curriculum. The additional site technology support personnel enable the students to have seamless access to the local	additional site technology support have seamless access to the local
tech enhanced curriculum. The additional site technology support personnel enable the students to have seamless access to the local technology system in a safe and productive manner. It is our expectation that these services will result in increased performance in ELA and Math CAASPP as well as local scores over the course of the next three years. District Professional Learning Initiatives Teacher Development and Retainment Unduplicated students perform at a lower proficiency rates on the state indicators on the CAASPP for English Language Arts and Math. Professional Development will be provided for all Pre-K through 12th grade teachers to build their capacity in educational pedagogy and assessment. Professional learning goals will meet the needs for all students especially low-income students, English learners, and foster youth. The topics of the PD will be centered on our district's initiatives of high achievement for all students and closing the achievement gap. The teacher recruitment, development and retainment program provides additional support to incoming and new teachers in the district regarding the Sanger Unified initiatives and strategies. The expectation is that the teachers will successfully implement strategies that maximize student learning and specifically to the unduplicated students. It is our expectation that these services will result in increased performance of our unduplicated students on the ELA and Math CAASPP over the course of the next three years. Summer School Enrichment Visual and Performing Arts Support Visual and Performing Arts Support Sanger Unified's state academic indicators in ELA and Math on CAASPP and local indicators on iReady ELA and Math on CAASPP and local indicators on iReady ELA and Math on CAASPP and local indicators on iReady ELA and Math on CAASPP and local indicators on iReady ELA and Math on CAASPP and local indicators on iReady ELA and Math on CAASPP and local indicators on iReady ELA and Math on CAASPP and local indicators on iReady ELA and Math on CAASP	site technology support amless access to the local we manner. It is our in increased performance Increased

	Action #
	Title
close achievement gaps. Sanger Unified will continue to provide increased summer school enrichment activities for students. Approximately 900 K-5 students confirmed to attend summer intervention/enrichment program to include fine arts, physical education and STEM. In addition, SUSD will provide a VAPA teacher on Special Assignment (TSA) for the regular school year. The TSA will facilitate arts implementation for all students K-12, especially targeting access for our unduplicated students. Additional instruments will be purchased to support the growing opportunities for students. Parent and Family Engagement Support As a result of stakeholder feedback, the need to support families in the education of their children has increased in the past year. This action was in the top 3 recommendations for 2 out of 3 years. In 20-21, it is recommended that SUSD further develop existing support networks and make resources more visible to families and students. In 120-21, it is recommended that Family Engagement classes for the 21-22 school year. The new format will include a variety of virtual and in person classes in addition to offering the class materials on the District's Website. To ensure our unduplicated students and families are successful and supported, SUSD will be combining services of our current Migrant Education, Comprehensive Youth Services and the District CARE Team. All three agencies will work together in a new Sanger Family Resource Center opening in June 2021. A Parent Education Program Specialist will be hired to serve and support all families. This action will increase awareness and participation in Parent and Family Engagement that will result in increased academic achievement for our unduplicated students as will as provide resources for Social Emotional Support.	Description
	Total Funds
	Contributing

ω		2	Action #
VAPA Support	Allocation	Additional Site	Title
Sanger Academy will provide two VAPA music and one VAPA Art teacher. Sanger Academy is focused on providing additional VAPA enrichment opportunities for all students at the site.	Sanger Unified's state academic indicators in ELA and Math on CAASPP and local indicators on iReady ELA and Math show improvement is needed with respect to unduplicated students and students with disabilities. Each school site in Sanger Unified has unique academic and socio-emotional needs tailored to their unduplicated students. To address the unique needs of the schools, Therefore, school sites will be allocated funding based on the number of unduplicated students to provide support identified by the stakeholders of the site. All site expenditures allocated must be budgeted and included on the SPSA. The school site council/leadership teams approve the federal funds for SPSA and informed on the LCAP funding. District Administration monitors the appropriate expenditure of these funds. Site expenditures are required to principally focus on with an emphasis on low-income pupils, English Learners, Re-designated Fluent English Proficient Pupils, and Foster Youth, and other subgroups identified to close achievement gaps. Expenditures focus on supplementary instructional materials for early literacy, English learners, and intervention. Technology hardware and software to support personnel. Expenditures include site level training of personnel focused on student access to reduce the learning gaps. It is our expectation that the implementation of these unique site services will target the unduplicated students and result in higher levels of student literacy and an increased performance of students on the ELA and Math CAASPP. local indicator of iReady for ELA and Math and the College and Career Indicator as well as graduation rates at the secondary levels.	School Site Allocation	Description
\$290,000.00		\$132,925.00	Total Funds
Yes		Yes	Contributing

Goal Analysis [2021-22]

An analysis of how this goal was carried out in the previous year.

A description of any substantive differences in planned actions and actual implementation of these actions.

Analysis of the 2021-22 goals will occur during the 2022-23 update cycle

An explanation of material differences between Budgeted Expenditures and Estimated Actual Expenditures.

Analysis of the 2021-22 goals will occur during the 2022-23 update cycle.

An explanation of how effective the specific actions were in making progress toward the goal.

Analysis of the 2021-22 goals will occur during the 2022-23 update cycle

A description of any changes made to the planned goal, metrics, desired outcomes, or actions for the coming year that resulted from reflections on prior practice.

Analysis of the 2021-22 goals will occur during the 2022-23 update cycle

A report of the Estimated Actual Expenditures for last year's actions may be found in the Annual Update Expenditures Table.

Goals and Actions

Goal

N	Goal #
The district will provide a high quality educational system for all students focusing on high academic rigor with a Multi-Tiered System with a focus on narrowing the achievement gap for all Student Groups.	Description

An explanation of why the LEA has developed this goal.

students, including unduplicated students and student groups with a performance gap. The actions and metrics associated with this goal were chosen specifically to target and improve academic performance of all students while closing the achievement gaps. The metrics will illustrate the year to year growth of both students and students groups with performance gaps This goal was developed because student achievement data shows that Sanger Unified needs to increase the academic achievement of all

Measuring and Reporting Results

Metric Baseline Year 1 Outcome Year 2 Outcome Year 3 Outcome Pupil Achievement- English Learners making annual growth English Learner Progress Indicator Progress Indicator Pupil Achievement- English Learner Reclassification Rate Pupil Achievement- English Learner Quest Oata Year: 2020-21 Data Source: Data Quest Oata Year: 2020-21 Data Source: Data Quest Stay above RFEP for state and coun				
Year 1 Outcome Year 2 Outcome Year 3 Outcome 19 10 11 12019	Metric	Pupil Achievement- English Learners making annual growth as measured by English Learner Progress Indicator	Pupil Achievement- English Learner Reclassification Rate	
Year 2 Outcome Year 3 Outcome	Baseline	Data Year: 2018-19 Data Source: ELPI State Dashboard 2019 47.4 % making progress	Data Year: 2020-21 Data Source: Data Quest	2019-20 20.1 %
Year 3 Outcome	Year 1 Outcome			
	Year 2 Outcome			
Desired Outcome 2023–24 Data Year: 2023-2 Data Source: ELP State Dashboard 2 Positive Growth Data Year: 2023-2 Data Source: Data Quest Stay above RFEP for state and coun	Year 3 Outcome			
e for 12024 2024 17 17 17 17 17 17 17 17 17 17 17 17 17	Desired Outcome for 2023–24	Data Year: 2023-24 Data Source: ELPI State Dashboard 2024 Positive Growth	Data Year: 2023-24 Data Source: Data Quest	Stay above RFEP rate for state and county

Pupil Achievement- High School Cohort Graduation Rate	Pupil Achievement- High School Drop out rates	Pupil Achievement- Middle School Drop out rates	Metric
Data Year: 2019-20 Data Source: Data Quest All 94.4% African American 93.8% Asian 96.5% Filipino *% Hispanic 94.1% White 93.5	Data Year: 2019-20 Data Source:CALPADS Cohort Outcome report 19-20 3.39 %	Data Year: 2019-20 Data Source:CALPADS 19- 20 Fall 1 Less than 1%	Baseline
			Year 1 Outcome
			Year 2 Outcome
			Year 3 Outcome
Data Year: 2023-24 Data Source: Data Quest 97%	Data Year: 2023-24 Data Source: CALPADS Cohort Outcome report 19-20 Less than 1%	Data Year: 2019-20 Data Source:CALPADS 19- 20 Goal is zero	Desired Outcome for 2023–24

Panorama Data Yea Data Sou Panoram Student of 4th-5th Emotiona 45% Growth N Self-Effic Social Av 66% Student s Environm Rigorous Expectat Sense of 71% Teacher- Relations 46% Growth N Self-Effic	Metric
Data Year: Fall 2020 Data Source: Panorama Education Student Competency 4th-5th Emotional Regulation: 45% Growth Mindset: 57% Self-Efficacy: 51% Social Awareness: 66% Student Supports and Environment 4th-5th Rigorous Expectations: 79% Sense of Belonging: 71% Teacher-Student Relationships: 79% Student Competency 6th-12th Emotional Regulation: 46% Growth Mindset: 52% Self-Efficacy: 42%	Baseline
	Year 1 Outcome
	Year 2 Outcome
	Year 3 Outcome
Data Year: Fall 2023 Data Source: Panorama Education Positive Growth on all measures for 45h-5th and 6th-12th.	Desired Outcome for 2023–24

					Metric
Teacher-Student Relationships: 66%	Sense of Belonging: 46%	Rigorous Expectations: 73%	Student Supports and Environment 6th-12th	61%	Baseline
					Year 1 Outcome
					Year 2 Outcome
					Year 3 Outcome
					Desired Outcome for 2023–24

Actions

Action #	Title	Description	Total Funds	Contributing
_	District - Charter Academic and Socio-	Psychologist at each site - Expansion of Services Homeless/Foster Liaisons	\$50,000.00	Yes
		Teacher - Center for Behavioral Support		
		Para Educators		
		The district is adding social-emotional support personnel (expansion of psychological support services), principally directed, to support the social-emotional health of at-risk students including: low income.		
		English learner, and foster youth. SEL personnel train at-risk and		
		trauma affected youth, to acquire and effectively apply the knowledge, attitudes, and skills necessary to understand and manage emotions.		
		set and achieve positive goals, feel and show empathy for others,		
		establish and maintain positive relationships, and make responsible		
		decisions. These skills, encouraging positive school experience, are		
		shown to have a positive impact on academic growth. This approach		

	Action #
	Title
is also directed at teaching anti-bullying skills in our schools and helpful in informing our parents on anti-bullying preventive measures taken in our schools. It is anticipated that this action will support positive CAASPP growth from the established baseline. Funding principally directed to a Community Liaison whose goal is to provide on-site support to foster youth and homeless students as well as increase identification and tracking of incoming students. The Liaison will also coordinate and collaborate with care providers, social workers, service providers, and school-based service providers to ensure that foster and homeless youth receive the full benefit of their education. This support, encouraging positive school experience, has shown to have a positive impact on academic growth. It is anticipated that this action will support positive CAASPP growth from the established baseline. The district is adding a Center for Behavioral Evaluation; a short-term intensive intervention program for students with significant social, emotional, and behavioral needs primarily those students who are low-income, English Learners, and/or foster youth. This will require the addition of a teacher and three para-educators. EL Program Specialist English Learners in SUSD continue to show slower growth than English Continue to support schools by providing multi-tiered systems of support services that are designed to meet the unique needs of English Learners are meeting grade level standards, SUSD will provide a EL Program Specialist and English Learners. SUSD will provide a EL Program Specialist and English Learners. SUSD will provide a EL Program Specialist and English Learners. SUSD will provide a EL Program Specialist and English Learners. SUSD will provide a EL Program Specialist and English Learners and services across the district. Personalized site training, resources, and support will be customized based on the California EL Roadmap self-reflection rubric scores and site needs.	Description
	Total Funds
	Contributing

	2 Af		Action # Title
	After School Program		tle
A high number of middle school and high school students are at risk of not meeting graduation requirements and/or are struggling socially and behaviorally. In addition, the unduplicated student groups have shown a persistent learning gap on state and local assessment. Additional supportive interventions through the use of After School Programs and Parent/Student advocates are essential. According to our Hanover LCAP Survey, actions that emerged in the top 3 recommendations for 2 out of the 3 years includes intervention for struggling students. In the 20-21 survey, intervention for struggling students was the number one key finding. In 18-19, results suggested that SUSD should prioritize developing a system of resources and interventions for struggling students. Nearly half of the parents and staff mentioned this as a top priority. Priority enrollment is given to unduplicated students and students with Special Needs. By providing no-cost After School Program that includes a coordinator, support staff, teachers, and materials for intervention and enrichment specifically directed to create enrollment and participation opportunities for these target groups.	After School Program Additional Support	ELD professional development will include embedded ELD strategies that help students access and make meaning of grade level content and remove instructional barriers across all grade levels. We will use EL Site Contact and other district surveys, site feedback, and other available data to select and prioritize training topics and ELD resources. ELD professional development topics and screencasts will include Designated ELD for TK-2, 3-6, 7-12, Integrated ELD training for various grades and content areas, supporting English Learners with IEPs, VAPA-infused ELD lessons and resources, and STEM and ELD integration. English Learner Professional Development has shown increased understanding of standards as a result of teacher survey's and lesson development. This action has been effective at increasing teacher capacity to support English Learners achievement.	Description
	\$50,000.00		Total Funds
	Yes		Contributing

Goal Analysis [2021-22]

An analysis of how this goal was carried out in the previous year.

A description of any substantive differences in planned actions and actual implementation of these actions.

Analysis of the 2021-22 goals will occur during the 2022-23 update cycle

An explanation of material differences between Budgeted Expenditures and Estimated Actual Expenditures.

Analysis of the 2021-22 goals will occur during the 2022-23 update cycle.

An explanation of how effective the specific actions were in making progress toward the goal.

Analysis of the 2021-22 goals will occur during the 2022-23 update cycle

A description of any changes made to the planned goal, metrics, desired outcomes, or actions for the coming year that resulted from reflections on prior practice.

Analysis of the 2021-22 goals will occur during the 2022-23 update cycle

A report of the Estimated Actual Expenditures for last year's actions may be found in the Annual Update Expenditures Table.

Goals and Actions

Goal

3	Goal #
Provide a safe school environment.	Description

An explanation of why the LEA has developed this goal.

school. Student learning is maximized when the learning environment is comfortable and well-maintained, and when all students feel secure at

Measuring and Reporting Results

Fac in g	ס	
Facilities maintained in good repair	Parent Involvement	Metric
Data Year: 2020-21	Data Year: 2020-21 Data Source: State Evaluation Tool- Full Implementation/Full Implementation and Sustainability Building Relationships: 74% Building Partnerships: 73% Seeking Input: 62%	Baseline
		Year 1 Outcome
		Year 2 Outcome
		Year 3 Outcome
Data Year: 2023-24	Data Year: 2023-24 Data Source: State Evaluation Tool- Full Implementation/Full Implementation and Sustainability Building Relationships: 75% Building Partnerships: 75% Seeking Input: 70%	Desired Outcome for 2023–24

Metric	Baseline Data Source: Facility Inspection Tool All Facilities maintained in good repair	Year 1 Outcome	Year 2 Outcome	Year 3 Outcome	Desired Outcome for 2023–24 Data Source: Facility Inspection Tool All Facilities maintained in good repair
Attendance Rates Chronic Absenteeism	Data Year: 2018-19 Data Source: CALPADS ALL: 96.1% African American 95% Asian 97% Filipino 98% Hispanic 96% White 96% English Learners 96% SED 96% SED 96% Homeless 94% Students with Disa Data Year: 2018-19 Data Source: Data				Data Year: 2023-24 Data Source: CALPADS 97% Data Year: 2023-24 Data Source: Data
Chronic Absenteeism	Data Year: 2018-19 Data Source: Data Quest All 7.5% African American 11.7%				Data Year: 2023-24 Data Source: Data Quest 5%

Expulsion Rates Data Year: 2018-19 Data Source: Data Quest	Asian 2.5% Filipino 5.7% Hispanic 8.7% White 5.6% Two or more Races 3.1% English Learners SED Foster Data Year: 2019-20 Data Source: DataQuest 19-20 (Old Metric Dashboard Fall 2019) All 2.1% Asian 0.8% Filipino 0% Hispanic 2.5% White	Metric Baseline
)-19 ata	n rd Fall	
		Year 1 Outcome
		Year 2 Outcome
		Year 3 Outcome
Data Year: 2023-24 Data Source: Data Quest Below 1%	Data Year: 2023-24 Data Source: Data Quest 3 %	Desired Outcome for 2023–24

	_
School Climate	Metric
Data Year: 2019-20 Data Source: Panorama Students 61% Parents 89% Teachers 87% Data Year: 2019-20 Data Source: Panorama an	Baseline
	Year 1 Outcome
	Year 2 Outcome
	Year 3 Outcome
Data Year: 2023-24 Data Source: Panorama Students 70% Parents 90% Teachers 90% Data Year: 2023-24 Data Source: Panorama an	Desired Outcome for 2023–24

Actions

Action #	Title	Description	Total Funds	Contributing
_	District - Charter Safe Facilities	Facilities	\$93,344.00	Yes
	School Environment Support	The CA Dashboard the Sanger Unified student suspension rates show a Medium and Yellow (4.0%) for All students, Medium and Orange (2.9%) for English Learners, and a Medium and Yellow (4.2%) level for Socioeconomically Disadvantaged students. The Facilities Inspection Tool shows well maintained facilities (98.6%). The Sanger Unified School District is committed to providing quality education to its students that includes student safety and well maintained up to date facilities. Facilities upgrades included a focus on enhancing technological access, classroom reconfiguration to provide greater student collaboration, and classroom redesign to enhance teacher presentation. It is our expectation that these services to the facilities will result in greater student collaboration and more efficient teacher presentation that will enhance the learning experience of the unduplicated student population. The enhanced technology will facilitate quicker English acquisition for our English Learners. A well maintained and up to date facilities will have a positive impact on student performance for English Learner and Socioeconomically Disadvantaged students as well as all students. It is our expectation		

Action # Title	Description
	Grades 4-8: one and one-half (1 ½) miles Grades 9-12: two (2) miles
	It is our expectation that these services will result in increased performance of our unduplicated students on the ELA and Math CAASPP over the course of the next three years as well as maintain the high graduation rates, high attendance rates, and low chronic absenteeism rates for all student groups. This action has been effective at keeping attendance rates at a high level.
	Class Size Reduction
	Sanger Unified's CA School Dashboard ELA and Mathematics Performance Indicators shows improvement is needed with respect to our English Learners and Socioeconomically Disadvantaged Students. To address this need, Sanger Unified is committed to maintaining and enhancing class size reduction in grades TK-12. Maximum class size for TK-6 is negotiated at 32. Maximum class size for 7-12 is negotiated
	at 34. This includes, but is not limited to additional staffing at middle school, high school, physical education and special education. It is our expectation that these services will result in increased performance In ELA CAASPP scores over the course of the next three years with an overarching district goal of proficient student literacy and numeracy by
	3rd grade. This action has been a top request by district employee and Sanger Unified families. This action has been effective at increasing literacy

Goal Analysis [2021-22]

An analysis of how this goal was carried out in the previous year.

A description of any substantive differences in planned actions and actual implementation of these actions.

Analysis of the 2021-22 goals will occur during the 2022-23 update cycle

An explanation of material differences between Budgeted Expenditures and Estimated Actual Expenditures.

Analysis of the 2021-22 goals will occur during the 2022-23 update cycle.

An explanation of how effective the specific actions were in making progress toward the goal.

Analysis of the 2021-22 goals will occur during the 2022-23 update cycle

A description of any changes made to the planned goal, metrics, desired outcomes, or actions for the coming year that resulted from reflections on prior practice.

Analysis of the 2021-22 goals will occur during the 2022-23 update cycle

A report of the Estimated Actual Expenditures for last year's actions may be found in the Annual Update Expenditures Table.

Increased or Improved Services for Foster Youth, English Learners, and Low-Income Students [2021-22]

18.76% \$	Percentage to Increase or Improve Services Ir		
\$986,269	Increased Apportionment based on the Enrollment of Foster Youth, English Learners, and Low- Income students		

The Budgeted Expenditures for Actions identified as Contributing may be found in the Increased or Improved Services Expenditures

Required Descriptions

For each action being provided to an entire school, or across the entire school district or county office of education (COE), an explanation of meeting the goals for these students. (1) how the needs of foster youth, English learners, and low-income students were considered first, and (2) how these actions are effective in

action titles are: Supplemental and Concentration funding under the Local Control Funding Formula (LCFF). The details of the required justifications for how this plan. The contributing the district is increasing and improving services for the unduplicated student groups is contained in the Goals, Actions & Services section of Using the calculation tool provided by the state, Sanger Unified School District has calculated that it will receive \$21,325,357 in

Goal and Action Number List Example:

- 1.1: Balanced Literacy-District Pre-School
- 1.2: College and Career Readiness-Career Technology Education, Program (VROP) Personnel Support, Advanced Placement Exams
- 1.3: Technology-Devices for 1:1 Program, Technology Site Support
- 1.4: Professional Learning-District Professional Learning Initiatives, Teacher Development and Retainment
- 1.5: Enrichment Opportunities-Summer School Enrichment, Visual and Performing Arts Support, Dual Language Enrichment Support
- 1.6: Parent and Family Engagement-Parent and Family Engagement Support, Parent Education Program Specialist
- 1.7: Additional Site Allocation- School Site Allocation
- 2.1: Academic Intervention and Support-Additional site After School Program Support, Parent/Student Advocates
- 2.2: Social-Emotional and Behavioral Support-Psychologist at each site, Homeless/Foster Liaison, Restorative Practices Personnel
- 2.3: English Learner Support-EL Program Specialist, English Learner PD
- 3.1: Facilities, Safe School Environment
- 3.2: Additional Transportation

3.3: Class Size Reduction

contributing actions are principally directed toward our unduplicated student population to help Sanger Unified School District be effective in population and effective in helping close equity and performance gaps and meet the goals of our LEA. We incorporated the language marked "yes" for contributing contains a detailed explanation of how that action is principally directed toward the unduplicated student that best meets the identified need. All actions were developed using a careful analysis of data and input from our stakeholders. These conditions, or circumstances of our unduplicated population with further consideration of the actions design, content, method and/or location All actions and expenditures of funds marked as contributing to increased or improved services were developed focusing on the needs required by 5 CCR meeting the LEA LCAP goals and the identified needs of the unduplicated student groups. In the goals section of this plan, each action

order increase their overall efficiency and effectiveness. understand the rationale behind each unique district-wide action. These actions and services are being performed on a districtwide basis in action in this plan. Our intention in doing this is to increase transparency for stakeholders when reading this plan so they can better Section 15496 into the description of each specific action's language because each response is unique and specific to each contributing

A description of how services for foster youth, English learners, and low-income students are being increased or improved by the percentage required

the prompt above and as explained in detail in each contributing action description within this plan. and/or concentration funds on actions or services that are principally directed towards the unduplicated student population as summarized in calculated at 22%. Our LEA has demonstrated that it has met the 22% proportionality percentage by planning to expend all the supplementa funding under the Local Control Funding Formula (LCFF). The proportionality percentage to increase or improve services has been Using the calculation tool provided by the state, our LEA has calculated that it will receive \$21,325,357 in Supplemental and/or Concentration

Total Expenditures Table

\$866,269.00	LCFF Funds
	Other State Funds
	Local Funds
	Federal Funds
\$866,269.00	Total Funds

Totals:	Totals:
\$783,344.00	Total Personnel
\$82,925.00	Total Non-personnel

ယ	12	ю	_	_	_	Goal
_	2	_	ω	2	1	Action #
English Learners Foster Youth Low Income	English Learners Foster Youth Low Income	English Learners Foster Youth Low Income	English Learners Foster Youth Low Income	English Learners Foster Youth Low Income	English Learners Foster Youth Low Income	Student Group(s)
District - Charter Safe School Environment Support	After School Program	District - Charter Academic and Socio-Emotional Support	VAPA Support	Additional Site Allocation	District - Charter Support	Title
\$93,344.00	\$50,000.00	\$50,000.00	\$290,000.00	\$132,925.00	\$250,000.00	LCFF Funds
						Other State Funds Local Funds Federal Funds
						Local Funds
						Federal Funds
\$93,344.00	\$50,000.00	\$50,000.00	\$290,000.00	\$132,925.00	\$250,000.00	Total Funds

Contributing Expenditures Tables

Schoolwide Total:	Limited Total:	LEA-wide Total:	Total:	Totals by Type
\$0.00	\$0.00	\$866,269.00	\$866,269.00	Total LCFF Funds
\$0.00	\$0.00	\$866,269.00	\$866,269.00	Total Funds

ω	2	N	_	_	٦	Goal
٦	N	٦	ω	N	٦	Action #
District - Charter Safe School Environment Support	After School Program	District - Charter Academic and Socio- Emotional Support	VAPA Support	Additional Site Allocation	District - Charter Support	Action Title
LEA-wide	LEA-wide	LEA-wide	LEA-wide	LEA-wide	LEA-wide	Scope
English Learners Foster Youth Low Income	English Learners Foster Youth Low Income	English Learners Foster Youth Low Income	English Learners Foster Youth Low Income	English Learners Foster Youth Low Income	English Learners Foster Youth Low Income	Unduplicated Student Group(s)
All Schools	All Schools	All Schools	All Schools	All Schools	All Schools	Location
\$93,344.00	\$50,000.00	\$50,000.00	\$290,000.00	\$132,925.00	\$250,000.00	LCFF Funds
\$93,344.00	\$50,000.00	\$50,000.00	\$290,000.00	\$132,925.00	\$250,000.00	Total Funds

Annual Update Table Year 1 [2021-22]

Annual update of the 2021-22 goals will occur during the 2022-23 update cycle.

Last Year's Goal #
Last Year's Action #
Prior Action/Service Title
Contributed to Increased or Improved Services?
Last Year's Total Planned Expenditures
Total Estimated Actual Expenditures

Totals:	Totals:
	Planned Expenditure Total
	Estimated Actual Total

Instructions

Plan Summary

Stakeholder Engagement

Goals and Actions

Increased or Improved Services for Foster Youth, English Learners, and Low-Income Students

California Department of Education's (CDE's) Local Agency Systems Support Office by phone at 916-319-0809 or by email at For additional questions or technical assistance related to the completion of the LCAP template, please contact the local COE, or the lcff@cde.ca.gov

Introduction and Instructions

planning process in the Local Control and Accountability Plan (LCAP) using the template adopted by the State Board of Education progress within eight state priority areas encompassing all statutory metrics (COEs have ten state priorities). LEAs document the results of this The Local Control Funding Formula (LCFF) requires LEAs to engage their local stakeholders in an annual planning process to evaluate their

The LCAP development process serves three distinct, but related functions

- meet student and community needs to ensure opportunities and outcomes are improved for all students. performance data. Local educational agencies (LEAs) should continually evaluate the hard choices they make about the use of limited resources to Comprehensive Strategic Planning: The process of developing and annually updating the LCAP supports comprehensive strategic planning (California Education Code [EC] 52064(e)(1)). Strategic planning that is comprehensive connects budgetary decisions to teaching and learning
- stakeholder engagement (EC 52064(e)(1)). Local stakeholders possess valuable perspectives and insights about an LEA's programs and services. Effective strategic planning will incorporate these perspectives and insights in order to identify potential goals and actions to be included in the Meaningful Stakeholder Engagement: The LCAP development process should result in an LCAP that reflects decisions made through meaningfu
- show that they have complied with various requirements specified in the LCFF statutes and regulations, most notably: Accountability and Compliance: The LCAP serves an important accountability function because aspects of the LCAP template require LEAs to
- the amount of additional funding those students generate under LCFF (EC 52064(b)(4-6)). Demonstrating that LEAs are increasing or improving services for foster youth, English learners, and low-income students in proportion to
- 0 Establishing goals, supported by actions and related expenditures, that address the statutory priority areas and statutory metrics (EC 52064(b)(1) & (2)).

Annually reviewing and updating the LCAP to reflect progress toward the goals (EC 52064(b)(7)).

do not and cannot reflect the full development process, just as the LCAP template itself is not intended as a stakeholder engagement tool. with stakeholders that (c) meets legal requirements, as reflected in the final adopted LCAP. The sections included within the LCAP template outcome of their LCAP development process, which should: (a) reflect comprehensive strategic planning (b) through meaningful engagement The LCAP template, like each LEA's final adopted LCAP, is a document, not a process. LEAs must use the template to memorialize the

budgeted and actual expenditures are aligned 52066, 52068, and 52070. The LCAP must clearly articulate to which entity's budget (school district or county superintendent of schools) all the school district may adopt and file for review and approval a single LCAP consistent with the requirements in EC sections 52060, 52062, If a county superintendent of schools has jurisdiction over a single school district, the county board of education and the governing board of

accessible for stakeholders and the public. English learners, and low-income students, and to streamline the information presented within the LCAP to make adopted LCAPs more actions included in the LCAP, including actions that contribute to meeting the requirement to increase or improve services for foster youth, 1840 (Committee on Budget), Chapter 243, Statutes of 2018. These statutory changes enhance transparency regarding expenditures on The revised LCAP template for the 2021–22, 2022–23, and 2023–24 school years reflects statutory changes made through Assembly Bill

broader public language and a level of detail in their adopted LCAPs intended to be meaningful and accessible for the LEA's diverse stakeholders and the and whether those strategies are leading to improved opportunities and outcomes for students. LEAs are strongly encouraged to use At its most basic, the adopted LCAP should attempt to distill not just what the LEA is doing, but also allow stakeholders to understand why,

strategic planning and stakeholder engagement functions: In developing and finalizing the LCAP for adoption, LEAs are encouraged to keep the following overarching frame at the forefront of the

obligation to increase or improve services for foster youth, English learners, and low-income students? budgetary resources to respond to student and community needs, and address any performance gaps, including by meeting its Given present performance across the state priorities and on indicators in the California School Dashboard, how is the LEA using its

research, and experience, will have the biggest impact on behalf of its students LEAs are encouraged to focus on a set of metrics or a set of actions that the LEA believes, based on input gathered from stakeholders

purpose that each section serves. developing the LCAP and completing the LCAP itself. Additionally, information is included at the beginning of each section emphasizing the These instructions address the requirements for each section of the LCAP, but may include information about effective practices when

Plan Summary

Purpose

community as well as relevant information about student needs and performance. In order to provide a meaningful context for the rest of the A well-developed Plan Summary section provides a meaningful context for the LCAP. This section provides information about an LEA's LCAP, the content of this section should be clearly and meaningfully related to the content included in the subsequent sections of the LCAP

Requirements and Instructions

wishes to include can enable a reader to more fully understand an LEA's LCAP. enrollment, or employment, the number and size of specific schools, recent community challenges, and other such information as an LEA General Information – Briefly describe the students and community. For example, information about an LEA in terms of geography,

increases or improvements in services for foster youth, English learners, and low-income students have led to improved performance for these most proud of and how does the LEA plan to maintain or build upon that success? This may include identifying specific examples of how past Dashboard, progress toward LCAP goals, local self-assessment tools, stakeholder input, and any other information, what progress is the LEA **Reflections: Successes** – Based on a review of performance on the state indicators and local performance indicators included in the

using locally collected data including data collected to inform the self-reflection tools and reporting local indicators on the Dashboard What steps is the LEA planning to take to address these areas of low performance and performance gaps? Other needs may be identified any state indicator for which performance for any student group was two or more performance levels below the "all student" performance. "Orange" performance category or any local indicator where the LEA received a "Not Met" or "Not Met for Two or More Years" rating AND (b) **Reflections: Identified Need** – Referring to the Dashboard, identify: (a) any state indicator for which overall performance was in the "Red" or

LCAP Highlights – Identify and briefly summarize the key features of this year's LCAP

under the Every Student Succeeds Act must respond to the following prompts: Comprehensive Support and Improvement – An LEA with a school or schools identified for comprehensive support and improvement (CSI)

- Schools Identified: Identify the schools within the LEA that have been identified for CSI
- a school-level needs assessment, evidence-based interventions, and the identification of any resource inequities to be addressed Support for Identified Schools: Describe how the LEA has or will support the identified schools in developing CSI plans that included through the implementation of the CSI plan
- the CSI plan to support student and school improvement. Monitoring and Evaluating Effectiveness: Describe how the LEA will monitor and evaluate the implementation and effectiveness of

Stakeholder Engagement

Purpose

identified priorities (EC 52064(e)(1)). Stakeholder engagement is an ongoing, annual process. engagement should support comprehensive strategic planning, accountability, and improvement across the state priorities and locally groups identified by LCFF, is critical to the development of the LCAP and the budget process. Consistent with statute, such stakeholder Significant and purposeful engagement of parents, students, educators, and other stakeholders, including those representing the student

the impact of that engagement. LEAs are encouraged to keep this goal in the forefront when completing this section stakeholders that participated in the LCAP development process and the broader public understand how the LEA engaged stakeholders and This section is designed to reflect how stakeholder engagement influenced the decisions reflected in the adopted LCAP. The goal is to allow

Advisory Councils, student advisory groups, etc.), to facilitate alignment between schoolsite and district-level goals and actions shared with, and LEAs should request input from, schoolsite-level advisory groups, as applicable (e.g., schoolsite councils, English Learner with teachers, principals, administrators, other school personnel, parents, and students in developing the LCAP. The LCAP should also be also consult with the special education local plan area administrator(s) when developing the LCAP. Statute requires charter schools to consult superintendent is required by statute to respond in writing to the comments received from these committees. School districts and COEs must districts and COEs must share it with the Parent Advisory Committee and, if applicable, to its English Learner Parent Advisory Committee. The principals, administrators, other school personnel, local bargaining units of the LEA, parents, and students. Before adopting the LCAP, school Statute and regulations specify the stakeholder groups that school districts and COEs must consult when developing the LCAP: teachers

advisory group composition, can be found under Resources on the following web page of the CDE's website: https://www.cde.ca.gov/re/lc/ Information and resources that support effective stakeholder engagement, define student consultation, and provide the requirements for

Requirements and Instructions

provided to highlight the legal requirements for stakeholder engagement in the LCAP development process Below is an excerpt from the 2018–19 Guide for Annual Audits of K–12 Local Education Agencies and State Compliance Reporting, which is

Local Control and Accountability Plan:For county offices of education and school districts only, verify the LEA:

- Presented the local control and accountability plan to the parent advisory committee in accordance with Education Code section 52062(a)(1) or 52068(a)(1), as appropriate
- b) If applicable, presented the local control and accountability plan to the English learner parent advisory committee, in accordance with Education Code section 52062(a)(2) or 52068(a)(2), as appropriate

- င္ Notified members of the public of the opportunity to submit comments regarding specific actions and expenditures proposed to as appropriate be included in the local control and accountability plan in accordance with Education Code section 52062(a)(3) or 52068(a)(3),
- d) Held at least one public hearing in accordance with Education Code section 52062(b)(1) or 52068(b)(1), as appropriate
- Adopted the local control and accountability plan in a public meeting in accordance with Education Code section 52062(b)(2) or 52068(b)(2), as appropriate

Prompt 1: "A summary of the stakeholder process and how the stakeholder engagement was considered before finalizing the LCAP."

strategies with stakeholders. A response may also include information about an LEA's philosophical approach to stakeholder engagement A sufficient response to this prompt must include general information about the timeline of the process and meetings or other engagement minimum, describing how the LEA met its obligation to consult with all statutorily required stakeholder groups as applicable to the type of LEA. Describe the stakeholder engagement process used by the LEA to involve stakeholders in the development of the LCAP, including, at a

Prompt 2: "A summary of the feedback provided by specific stakeholder groups."

trends, or inputs that emerged from an analysis of the feedback received from stakeholders Describe and summarize the stakeholder feedback provided by specific stakeholders. A sufficient response to this prompt will indicate ideas,

Prompt 3: "A description of the aspects of the LCAP that were influenced by specific stakeholder input."

purposes of this prompt, "aspects" of an LCAP that may have been influenced by stakeholder input can include, but are not necessarily limited stakeholder requests within the context of the budgetary resources available or otherwise prioritized areas of focus within the LCAP. For the response to the stakeholder feedback described in response to Prompt 2. This may include a description of how the LEA prioritized process influenced the development of the LCAP. The response must describe aspects of the LCAP that were influenced by or developed in A sufficient response to this prompt will provide stakeholders and the public clear, specific information about how the stakeholder engagement

- Inclusion of a goal or decision to pursue a Focus Goal (as described below)
- Inclusion of metrics other than the statutorily required metrics
- Determination of the desired outcome on one or more metrics
- Inclusion of performance by one or more student groups in the Measuring and Reporting Results subsection
- Inclusion of action(s) or a group of actions
- Elimination of action(s) or group of actions
- Changes to the level of proposed expenditures for one or more actions
- Inclusion of action(s) as contributing to increased or improved services for unduplicated services
- Determination of effectiveness of the specific actions to achieve the goal
- Determination of material differences in expenditures

- Determination of changes made to a goal for the ensuing LCAP year based on the annual update process
- Determination of challenges or successes in the implementation of actions

Goals and Actions

Purpose

outcomes, and the actions included in the goal should be in alignment. The explanation for why the LEA included a goal is an opportunity for outcomes, actions, and expenditures performance data and strategies and actions that could be pursued, the LEA decided to pursue this goal, and the related metrics, expected LEAs to clearly communicate to stakeholders and the public why, among the various strengths and areas for improvement highlighted by accomplish the goal, and how the LEA will know when it has accomplished the goal. A goal statement, associated metrics and expected Well-developed goals will clearly communicate to stakeholders what the LEA plans to accomplish, what the LEA plans to do in order to

student groups when developing goals and the related actions to achieve such goals performance gaps, or implementing programs or strategies expected to impact outcomes. LEAs should assess the performance of their A well-developed goal can be focused on the performance relative to a metric or metrics for all students, a specific student group(s), narrowing

Requirements and Instructions

are included in the Dashboard in determining whether and how to prioritize its goals within the LCAP should consider performance on the state and local indicators, including their locally collected and reported data for the local indicators that LEAs should prioritize the goals, specific actions, and related expenditures included within the LCAP within one or more state priorities. LEAs

In order to support prioritization of goals, the LCAP template provides LEAs with the option of developing three different kinds of goals

- Focus Goal: A Focus Goal is relatively more concentrated in scope and may focus on a fewer number of metrics to measure improvement. A Focus Goal statement will be time bound and make clear how the goal is to be measured
- Broad Goal: A Broad Goal is relatively less concentrated in its scope and may focus on improving performance across a wide range of metrics
- Maintenance of Progress Goal: A Maintenance of Progress Goal includes actions that may be ongoing without significant changes and allows an LEA to track performance on any metrics not addressed in the other goals of the LCAP

At a minimum, the LCAP must address all LCFF priorities and associated metrics

Focus Goal(s)

to address areas of need that may require or benefit from a more specific and data intensive approach. The Focus Goal can explicitly Goal Description: The description provided for a Focus Goal must be specific, measurable, and time bound. An LEA develops a Focus Goal reference the metric(s) by which achievement of the goal will be measured and the time frame according to which the LEA expects to achieve

Explanation of why the LEA has developed this goal: Explain why the LEA has chosen to prioritize this goal. An explanation must be based on Dashboard data or other locally collected data. LEAs must describe how the LEA identified this goal for focused attention, including relevant consultation with stakeholders. LEAs are encouraged to promote transparency and understanding around the decision to pursue a

Broad Goal

measuring progress toward the goal terms. A broad goal is not as specific as a focus goal. While it is specific enough to be measurable, there are many different metrics for outcomes in a cohesive and consistent manner. A goal description is specific enough to be measurable in either quantitative or qualitative clearly aligned with the expected measurable outcomes included for the goal. The goal description organizes the actions and expected Goal Description: Describe what the LEA plans to achieve through the actions included in the goal. The description of a broad goal will be

together will help achieve the goal Explanation of why the LEA has developed this goal: Explain why the LEA developed this goal and how the actions and metrics grouped

Maintenance of Progress Goal

maintain actions and monitor progress while focusing implementation efforts on the actions covered by other goals in the LCAP. state priorities and metrics to be addressed in this section are those for which the LEA, in consultation with stakeholders, has determined to in the LCAP. Use this type of goal to address the state priorities and applicable metrics not addressed within the other goals in the LCAP. The Goal Description: Describe how the LEA intends to maintain the progress made in the LCFF State Priorities not addressed by the other goals

Explanation of why the LEA has developed this goal: Explain how the actions will sustain the progress exemplified by the related metrics

Measuring and Reporting Results:

performance gaps identify metrics for specific student groups, as appropriate, including expected outcomes that would reflect narrowing of any existing For each LCAP year, identify the metric(s) that the LEA will use to track progress toward the expected outcomes. LEAs are encouraged to

most recent available (e.g. high school graduation rate). of the three-year plan. LEAs may use data as reported on the 2019 Dashboard for the baseline of a metric only if that data represents the Include in the baseline column the most recent data associated with this metric available at the time of adoption of the LCAP for the first year

available may include a point in time calculation taken each year on the same date for comparability purposes some metrics may not be computable at the time the 2021-24 LCAP is adopted (e.g. graduation rate, suspension rate), the most recent data Using the most recent data available may involve reviewing data the LEA is preparing for submission to the California Longitudinal Pupil Achievement Data System (CALPADS) or data that the LEA has recently submitted to CALPADS. Because final 2020–2021 outcomes on

The baseline data shall remain unchanged throughout the three-year LCAP

Complete the table as follows:

- Metric: Indicate how progress is being measured using a metric.
- associated with a metric. Indicate the school year to which the data applies, consistent with the instructions above Baseline: Enter the baseline when completing the LCAP for 2021–22. As described above, the baseline is the most recent data
- data applies, consistent with the instructions above Year 1 Outcome: When completing the LCAP for 2022–23, enter the most recent data available. Indicate the school year to which the
- data applies, consistent with the instructions above Year 2 Outcome: When completing the LCAP for 2023–24, enter the most recent data available. Indicate the school year to which the
- data applies, consistent with the instructions above. The 2024–25 LCAP will be the first year in the next three-year cycle. Completing this column will be part of the Annual Update for that year. Year 3 Outcome: When completing the LCAP for 2024-25, enter the most recent data available. Indicate the school year to which the
- expects to achieve by the end of the 2023-24 LCAP year. Desired Outcome for 2023-24: When completing the first year of the LCAP, enter the desired outcome for the relevant metric the LEA

Timeline for completing the "**Measuring and Reporting Results**" part of the Goal

Enter information in this box when completing the LCAP for 2021–22.	Metric Baseline Yea
Enter information in this box when completing the LCAP for 2022–23. Leave blank until then.	Year 1 Outcome
Enter information in this box when completing the LCAP for 2023–24. Leave blank until then.	Year 2 Outcome
Enter information in this box when completing the LCAP for 2024–25 . Leave blank until then.	Year 3 Outcome
Enter information in this box when completing the LCAP for 2021–22 .	Desired Outcome for Year 3 (2023-24)

tool for local indicators within the Dashboard use within the LCAP. For these state priorities, LEAs are encouraged to use metrics based on or reported through the relevant self-reflection specify one or more metrics (e.g., implementation of state academic content and performance standards), the LEA must identify a metric to The metrics may be quantitative or qualitative; but at minimum, an LEA's LCAP must include goals that are measured using all of the applicable metrics for the related state priorities, in each LCAP year as applicable to the type of LEA. To the extent a state priority does not

the requirements in California Code of Regulations, Title 5 [5 CCR] Section 15496(b) in the Increased or Improved Services Section of the as described in the Increased or Improved Services section using a "Y" for Yes or an "N" for No. (Note: for each such action offered on an provided in the summary expenditure tables. Indicate whether the action contributes to meeting the increase or improved services requirement of the action. Enter the total amount of expenditures associated with this action. Budgeted expenditures from specific fund sources will be Actions: Enter the action number. Provide a short title for the action. This title will also appear in the expenditure tables. Provide a description LEA-wide or schoolwide basis, the LEA will need to provide additional information in the Increased or Improved Summary Section to address

subgroup must include specific actions in the LCAP related to, at a minimum, the language acquisition programs, as defined in EC Section 306, provided to students and professional development activities specific to English learners Actions for English Learners: School districts, COEs, and charter schools that have a numerically significant English learner student

subgroup are encouraged to include specific actions in the LCAP designed to meet needs specific to Foster Youth students Actions for Foster Youth: School districts, COEs, and charter schools that have a numerically significant Foster Youth student

Goal Analysis:

Enter the LCAP Year

achieving the goal. Respond to the prompts as instructed Using actual annual measurable outcome data, including data from the Dashboard, analyze whether the planned actions were effective in

- action or implemented a planned action in a manner that differs substantively from how it was described in the adopted LCAP successes experienced with the implementation process. This must include any instance where the LEA did not implement a planned Describe the overall implementation of the actions to achieve the articulated goal. Include a discussion of relevant challenges and
- Explain material differences between Budgeted Expenditures and Estimated Actual Expenditures. Minor variances in expenditures do not need to be addressed, and a dollar-for-dollar accounting is not required
- single metric or group of specific metrics within the goal that are applicable to the action(s). Grouping actions with metrics will allow for for stakeholders. LEAs are encouraged to use such an approach when goals include multiple actions and metrics that are not closely prompt, LEAs may assess the effectiveness of a single action or group of actions within the goal in the context of performance on a actions in a goal will be intended to improve performance on all of the metrics associated with the goal. When responding to this Describe the effectiveness of the specific actions to achieve the articulated goal as measured by the LEA. In some cases, not al more robust analysis of whether the strategy the LEA is using to impact a specified set of metrics is working and increase transparency
- Describe any changes made to this goal, expected outcomes, metrics, or actions to achieve this goal as a result of this analysis and analysis of the data provided in the Dashboard or other local data, as applicable

Increased or Improved Services for Foster Youth, English Learners, and Low-Income Students

Purpose

section must align with the actions included in the Goals and Actions section as contributing sufficiently succinct to promote a broader understanding of stakeholders to facilitate their ability to provide input. An LEA's description in this schoolwide actions identified for this purpose meet regulatory requirements. Descriptions provided should include sufficient detail yet be section, of how an LEA plans to increase or improved services for its unduplicated students as compared to all students and how LEA-wide or A well-written Increased or Improved Services section provides stakeholders with a comprehensive description, within a single dedicated

Requirements and Instructions

This section must be completed for each LCAP year.

years within the LCAP Using the copy of the section, complete the section as required for the relevant LCAP year. Retain all prior year sections for each of the three When developing the LCAP in year 2 or year 3, copy the "Increased or Improved Services" section and enter the appropriate LCAP year.

improved as compared to the services provided to all students in the LCAP year as calculated pursuant to 5 CCR Section 15496(a)(7). Percentage to Increase or Improve Services: Identify the percentage by which services for unduplicated pupils must be increased or

of the amount of funds apportioned on the basis of the number and concentration of unduplicated pupils for the LCAP year Increased Apportionment based on the enrollment of Foster Youth, English Learners, and Low-Income Students: Specify the estimate

Required Descriptions:

these actions are effective in meeting the goals for these students. explanation of (1) how the needs of foster youth, English learners, and low-income students were considered first, and (2) how For each action being provided to an entire school, or across the entire school district or county office of education (COE), an

effective as expected, and this determination must reflect evidence of outcome data or actual implementation to date any such actions continued into the 2021–24 LCAP from the 2017–2020 LCAP, the LEA must determine whether or not the action was pupils and provided on an LEA-wide or schoolwide basis, the LEA must include an explanation consistent with 5 CCR Section 15496(b). For For each action included in the Goals and Actions section as contributing to the increased or improved services requirement for unduplicated

goals for unduplicated students when the LEA explains how: Principally Directed and Effective: An LEA demonstrates how an action is principally directed towards and effective in meeting the LEA's

- It considers the needs, conditions, or circumstances of its unduplicated pupils;
- considerations; and The action, or aspect(s) of the action (including, for example, its design, content, methods, or location), is based on these
- The action is intended to help achieve an expected measurable outcome of the associated goal

As such, the response provided in this section may rely on a needs assessment of unduplicated students

not meet the increase or improve services standard because enrolling students is not the same as serving students as to how, are not sufficient. Further, simply stating that an LEA has a high enrollment percentage of a specific student group or groups does Conclusory statements that a service will help achieve an expected outcome for the goal, without an explicit connection or further explanation

students, it might justify LEA-wide or schoolwide actions to address this area of need in the following way: For example, if an LEA determines that low-income students have a significantly lower attendance rate than the attendance rate for all

income students is 7% lower than the attendance rate for all students. (Needs, Conditions, Circumstances [Principally Directed]) After assessing the needs, conditions, and circumstances of our low-income students, we learned that the attendance rate of our low-

designed to address some of the major causes of absenteeism, including lack of reliable transportation and food, as well as a school In order to address this condition of our low-income students, we will develop and implement a new attendance program that is

climate that does not emphasize the importance of attendance. Goal N, Actions X, Y, and Z provide additional transportation and nutritional resources as well as a districtwide educational campaign on the benefits of high attendance rates. (Contributing Action(s))

will benefit. However, because of the significantly lower attendance rate of low-income students, and because the actions meet needs attendance rate for our low-income students will increase significantly more than the average attendance rate of all other students most associated with the chronic stresses and experiences of a socio-economically disadvantaged status, we expect that the These actions are being provided on an LEA-wide basis and we expect/hope that all students with less than a 100% attendance rate (Measurable Outcomes [Effective In])

described above. In the case of COEs and charter schools, schoolwide and LEA-wide are considered to be synonymous LEA-wide basis are principally directed to and effective in meeting its goals for unduplicated pupils in the state and any local priorities as **COEs and Charter Schools**: Describe how actions included as contributing to meeting the increased or improved services requirement on an

For School Districts Only:

Actions Provided on an LEA-Wide Basis:

principally directed to and effective in meeting its goals for unduplicated pupils in the state and any local priorities as described above Unduplicated Percentage > 55%: For school districts with an unduplicated pupil percentage of 55% or more, describe how these actions are

including any alternatives considered, supporting research, experience, or educational theory. actions are the most effective use of the funds to meet these goals for its unduplicated pupils. Provide the basis for this determination, are principally directed to and effective in meeting its goals for unduplicated pupils in the state and any local priorities. Also describe how the Unduplicated Percentage < 55%: For school districts with an unduplicated pupil percentage of less than 55%, describe how these actions

Actions Provided on a Schoolwide Basis:

description supporting the use of the funds on a schoolwide basis School Districts must identify in the description those actions being funded and provided on a schoolwide basis, and include the required

meeting its goals for its unduplicated pupils in the state and any local priorities For schools with 40% or more enrollment of unduplicated pupils: Describe how these actions are principally directed to and effective in

youth, English learners, and low-income students in the state and any local priorities Describe how these actions are principally directed to and how the actions are the most effective use of the funds to meet its goals for foster For school districts expending funds on a schoolwide basis at a school with less than 40% enrollment of unduplicated pupils

percentage required." "A description of how services for foster youth, English learners, and low-income students are being increased or improved by the

unduplicated pupils as compared to the services the LEA provides to all students for the relevant LCAP year. description must address how these action(s) are expected to result in the required proportional increase or improvement in services for the LCAP that are included in the Goals and Actions section as contributing to the increased or improved services requirement. This grow services in quality and to increase services means to grow services in quantity. Services are increased or improved by those actions in by at least the percentage calculated as compared to the services provided for all students in the LCAP year. To improve services means to Consistent with the requirements of 5 CCR Section 15496, describe how services provided for unduplicated pupils are increased or improved

Expenditure Tables

Expenditure Tables. All information is entered into the Data Entry table. Do not enter data into the other tables Complete the Data Entry table for each action in the LCAP. The information entered into this table will automatically populate the other

The following expenditure tables are required to be included in the LCAP as adopted by the local governing board or governing body:

- Table 1: Actions
- Table 2: Total Expenditures
- Table 3: Contributing Expenditures
- Table 4: Annual Update Expenditures

included The Data Entry table may be included in the LCAP as adopted by the local governing board or governing body, but is not required to be

In the Data Entry table, provide the following information for each action in the LCAP for the relevant LCAP year:

- Goal #: Enter the LCAP Goal number for the action
- Action #: Enter the action's number as indicated in the LCAP Goal.
- Action Title: Provide a title of the action.
- entering a specific student group or groups **Student Group(s)**: Indicate the student group or groups who will be the primary beneficiary of the action by entering "All", or by
- "No" if the action is **not** included as contributing to meeting the increased or improved services. Increased / Improved: Type "Yes" if the action is included as contributing to meeting the increased or improved services; OR, type
- If "Yes" is entered into the Contributing column, then complete the following columns:

- 0 unduplicated student groups. the entire educational program of a single school. An action that is limited in its scope is an action that serves only one or more that is LEA-wide in scope upgrades the entire educational program of the LEA. An action that is schoolwide in scope upgrades Scope: The scope of an action may be LEA-wide (i.e. districtwide, countywide, or charterwide), schoolwide, or limited. An action
- 0 students receive Indicate one or more unduplicated student groups for whom services are being increased or improved as compared to what all Unduplicated Student Group(s): Regardless of scope, contributing actions serve one or more unduplicated student groups.
- 0 enter "Specific Schools" or "Specific Grade Spans". Identify the individual school or a subset of schools or grade spans (e.g., all must indicate "All Schools". If the action is provided to specific schools within the LEA or specific grade spans only, the LEA must Location: Identify the location where the action will be provided. If the action is provided to all schools within the LEA, the LEA high schools or grades K-5), as appropriate.
- **Time Span**: Enter "ongoing" if the action will be implemented for an indeterminate period of time. Otherwise, indicate the span of time for which the action will be implemented. For example, an LEA might enter "1 Year", or "2 Years", or "6 Months".
- Personnel Expense: This column will be automatically calculated based on information provided in the following columns
- **Total Personnel**: Enter the total amount of personnel expenditures utilized to implement this action
- Total Non-Personnel: This amount will be automatically calculated
- an LEA's total LCFF target (i.e. base grant, grade span adjustment, supplemental grant, concentration grant, Targeted Instructional LCFF Funds: Enter the total amount of LCFF funds utilized to implement this action, if any. LCFF funds include all funds that make up Improvement Block Grant, and Home-To-School Transportation).
- Other State Funds: Enter the total amount of Other State Funds utilized to implement this action, if any
- Local Funds: Enter the total amount of Local Funds utilized to implement this action, if any
- Federal Funds: Enter the total amount of Federal Funds utilized to implement this action, if any
- **Total Funds**: This amount is automatically calculated based on amounts entered in the previous four columns