#### 2021-22 LCFF Budget Overview for Parents Data Input Sheet

Local Educational Agency (LEA) Name:	Sanger Unified School District
CDS Code:	1062414
LEA Contact Information:	Name: Adela Madrigal Jones Position: Superintendent Phone: (559) 524-6521
Coming School Year:	2021-22
Current School Year:	2020-21

\*NOTE: The "High Needs Students" referred to in the tables below are Unduplicated Students for LCFF funding purposes.

Projected General Fund Revenue for the 2021-22 School Year	Amount
Total LCFF Funds	\$119,300,953
LCFF Supplemental & Concentration Grants	\$21,325,357
All Other State Funds	\$15,537,358
All Local Funds	\$6,998,482
All federal funds	\$17,616,704
Total Projected Revenue	\$159,453,497

Total Budgeted Expenditures for the 2021-22 School Year	Amount
Total Budgeted General Fund Expenditures	\$155,150,257
Total Budgeted Expenditures in the LCAP	\$119,300,953
Total Budgeted Expenditures for High Needs Students in the LCAP	\$21,325,357
Expenditures not in the LCAP	\$35,849,304

Expenditures for High Needs Students in the 2020-21 School Year	Amount
Total Budgeted Expenditures for High Needs Students in the Learning Continuity Plan	\$0
Actual Expenditures for High Needs Students in Learning Continuity Plan	\$0

Funds for High Needs Students	Amount
2021-22 Difference in Projected Funds and Budgeted Expenditures	\$0
2020-21 Difference in Budgeted and Actual Expenditures	\$0

Required Prompts(s)	Response(s)
Briefly describe any of the General Fund Budget Expenditures for the school year not included in the Local Control and Accountability Plan (LCAP).	Site budgets, federal program expenditures, facility acquisition and improvement costs, ASES programs, expenses paid from reserves, expenses related to local grants, and miscellaneous other costs.

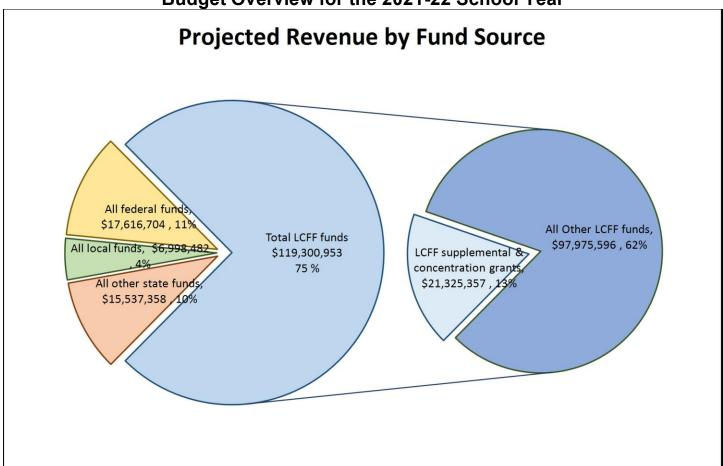
#### **LCFF Budget Overview for Parents**

Local Educational Agency (LEA) Name: Sanger Unified School District

CDS Code: 1062414
School Year: 2021-22
LEA contact information:
Adela Madrigal Jones
Superintendent
(559) 524-6521

School districts receive funding from different sources: state funds under the Local Control Funding Formula (LCFF), other state funds, local funds, and federal funds. LCFF funds include a base level of funding for all LEAs and extra funding - called "supplemental and concentration" grants - to LEAs based on the enrollment of high needs students (foster youth, English learners, and low-income students).

#### **Budget Overview for the 2021-22 School Year**

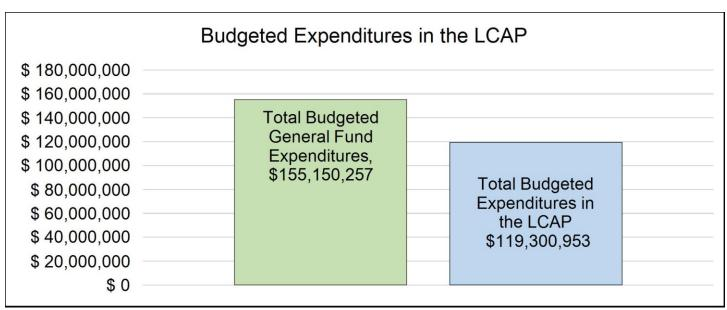


This chart shows the total general purpose revenue Sanger Unified School District expects to receive in the coming year from all sources.

The total revenue projected for Sanger Unified School District is \$159,453,497, of which \$119,300,953 is Local Control Funding Formula (LCFF), \$15,537,358 is other state funds, \$6,998,482 is local funds, and \$17,616,704 is federal funds. Of the \$119,300,953 in LCFF Funds, \$21,325,357 is generated based on the enrollment of high needs students (foster youth, English learner, and low-income students).

#### **LCFF Budget Overview for Parents**

The LCFF gives school districts more flexibility in deciding how to use state funds. In exchange, school districts must work with parents, educators, students, and the community to develop a Local Control and Accountability Plan (LCAP) that shows how they will use these funds to serve students.



This chart provides a quick summary of how much Sanger Unified School District plans to spend for 2021-22. It shows how much of the total is tied to planned actions and services in the LCAP.

Sanger Unified School District plans to spend \$155,150,257 for the 2021-22 school year. Of that amount, \$119,300,953 is tied to actions/services in the LCAP and \$35,849,304 is not included in the LCAP. The budgeted expenditures that are not included in the LCAP will be used for the following:

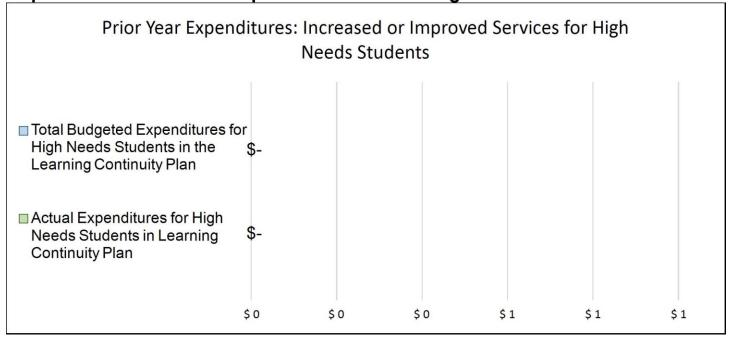
Site budgets, federal program expenditures, facility acquisition and improvement costs, ASES programs, expenses paid from reserves, expenses related to local grants, and miscellaneous other costs.

Increased or Improved Services for High Needs Students in the LCAP for the 2021-22 School Year

In 2021-22, Sanger Unified School District is projecting it will receive \$21,325,357 based on the enrollment of foster youth, English learner, and low-income students. Sanger Unified School District must describe how it intends to increase or improve services for high needs students in the LCAP. Sanger Unified School District plans to spend \$21,325,357 towards meeting this requirement, as described in the LCAP.

#### **LCFF Budget Overview for Parents**

#### Update on Increased or Improved Services for High Needs Students in 2020-21



This chart compares what Sanger Unified School District budgeted last year in the Learning Continuity Plan for actions and services that contribute to increasing or improving services for high needs students with what Sanger Unified School District estimates it has spent on actions and services that contribute to increasing or improving services for high needs students in the current year.

In 2020-21, Sanger Unified School District's Learning Continuity Plan budgeted \$0 for planned actions to increase or improve services for high needs students. Sanger Unified School District actually spent \$0 for actions to increase or improve services for high needs students in 2020-21.

## Annual Update for Developing the 2021-22 Local Control and **Accountability Plan**

# Annual Update for the 2019–20 Local Control and Accountability Plan Year

LEA Name	Contact Name and Title	Email and Phone
Sanger Unified School District	Adela Madrigal Jones Superintendent	adela_jones@sangerusd.net (559) 524-6521

The following is the local educational agency's (LEA's) analysis of its goals, measurable outcomes and actions and services from the 2019-20 Local Control and Accountability Plan (LCAP).

#### Goal 1

The district will provide a high quality educational system to raise the academic achievement of ALL students.

State and/or Local Priorities addressed by this goal:

State Priorities: Priority 1: Basic (Conditions of Learning)

Priority 2: State Standards (Conditions of Learning)

Priority 4: Pupil Achievement (Pupil Outcomes)

Priority 7: Course Access (Conditions of Learning)

Priority 8: Other Pupil Outcomes (Pupil Outcomes)

Local Priorities:

### **Annual Measurable Outcomes**

Metric/Indicator  2. Implementation of the CA state standards as measured by the state self-reflection tool.  (Priority 2)	Metric/Indicator  1. Students provided sufficient access to standards aligned curricular materials as measured by local indicator self-reflection tool.  (Priority 1)  19-20  100% sufficient access to standard aligned curricular materials  Baseline  100% sufficient access to standard aligned curricular materials	Actual  Goal Met: 100% of students have access to standards aligned curricular materials as measured by local indicator self-reflection tool.
Goal Met: Averatool is 3.78		
Goal Met: Averatool is 3.78	rd aligned curricular materials	
	ate standards as measured by the	Goal Met: Average score of all measures on the state reflection tool is 3.78

Expected	Actual
Metric also measures EL access to standards including ELD standards.	
<b>Baseline</b> Average score of all measures state reflection tool is 3.76	
Metric/Indicator  3. CAASPP Student Average Distance from Level 3 in English Language Arts (ELA) for all students including applicable Student Groups	
(Priority 4)	<ul> <li>Asian - 21.1 points above standard</li> <li>EL - 39.3 points below standard</li> <li>Hispanic - 16 points below standard</li> </ul>
<b>19-20</b> Positive Growth from 2018-19 LCAP data year for all students including applicable Student Groups	<ul> <li>Homeless - 5 points below standard</li> <li>Multiple - 30.4 points above standard</li> <li>SED - 15.7 points below standard</li> <li>SWD - 79.3 points below standard</li> </ul>
Baseline	<ul> <li>White - 36.7 points above standard</li> </ul>
CAASPP English Language Arts Average Distance from Level 3  • ALL - Low (-21.5)	
<ul> <li>African Am - Low (-33.9)</li> <li>Asian - Medium (8.1)</li> <li>EL - Low (-41.9)</li> </ul>	
<ul><li>Hispanic - Low (-31.9)</li><li>Homeless - *</li></ul>	
• Multiple - High (10.2)	
• SWD – Very Low (-111.3)	
<ul> <li>White - High (14.4)</li> </ul>	
Metric/Indicator  4. CAASPP Student Average Distance from Level 3 in  Mathematics for all students including applicable Student Groups	2019 CAASPP Mathematics Average Distance from Level 3

Expected	Actual
(Priority 4)	<ul> <li>ALL - 31.7 points below standard</li> <li>African Am - 47.5 points below standard</li> <li>Asian -4.5 points above standard</li> </ul>
<b>19-20</b> Positive Growth from 2018-19 LCAP data year for all students including applicable Student Groups	<ul> <li>EL - 60.5 points below standard</li> <li>Hispanic - 45.9 points below standard</li> <li>Homeless - 54.5 points below standard</li> <li>Multiple - 23.9 points above standard</li> </ul>
Baseline CAASPP Mathematics Average Distance from Level 3	<ul> <li>SED - 42.2 points below standard</li> <li>SWD - 115.9 points below standard</li> <li>White - 13.7 points above standard</li> </ul>
<ul> <li>ALL - Low (-34.6)</li> <li>African Am - Low (-48)</li> <li>Asian - High (0.6)</li> <li>EL - Low (-54)</li> <li>Hispanic - Low (-46.1)</li> <li>Homeless - *</li> <li>Multiple - High (0.9)</li> <li>SED - Low (-44)</li> <li>SWD - Very Low (-118.2)</li> <li>White - High (0.2)</li> </ul>	
Metric/Indicator 5. A-G Completion rates for all students including applicable Student Groups	19-20 A-G Rates ALL: 48%
(Priority 4)	Asian: 75% EL: 11% Hispanic: 43%
19-20 Positive Growth from 2018-19 LCAP for all students including applicable Student Groups Baseline A-G Rates -	Homeless: * Multiple: * SED: 45% SWD: 6% White: 58%
ALL: 48%	* Not significant number of students in this group

ALL: 77% African Am: 68% Asian: 80% EL: 62% Hispanic: 75% Homeless: 50% Multiple: 82% SED: 74% SWD: 62% White: 87%	19-20 Positive Growth from 2018-19 LCAP for all students including applicable Student Groups Baseline CTE Completion Rates -	Metric/Indicator 6. Career Tech Education Pathway Completion rate for all students including applicable Student Groups (Priority 4)	* Not significant number of students in this group	African Am: 50% Asian: 75% EL: 45% Hispanic: 44% Homeless: * Multiple: 60% SED: 45% SWD: * White: 51%	Expected
* Not significant number of students in this group	Hispanic: 95% Homeless: * Multiple: * SED: 95% SWD: * White: 96%	19-20 CTE Completion Rates -  ALL: 96% African Am: * Asian: 97% EL: *			Actual

# Expected Actual

### Metric/Indicator

7. Advanced Placement pass rate for all students scoring 3 or higher including applicable Student Groups

(Priority 4)

#### 19-20

Positive Growth from 2018-19 LCAP for all students including applicable Student Groups

#### **Baseline**

AP Pass Rates -

ALL: 52% African Am: \*

Asian: 45% EI · \*

Hispanic: 50%

Homeless: \*

Multiple: \*

SED: 50% SWD: \*

White: 66%

\* Not significant number of students in this group

### AP Pass Rates -

African Am: \*

Asian: \*
EL: \*

Hispanic:

Homeless: \*

Multiple: \*

SED:

SWD: \* White: \*

\* Not significant number of students in this group



2018-2019 CAASPP ELA Scores

ALL: 57.27%

### Metric/Indicator

1	
Expected	Actual
8. Early Assessment Program English Language Arts (ELA) pass rate for students meeting Conditionally Ready or higher status for all students including applicable Student Groups.	African Am: 38.43% Asian: 79.84% EL: 7.83% Hispanic: 48 27%
(Priority 4)	Homeless: 38.67% Multiple: 69.06%
<b>19-20</b> Positive Growth from 2018-19 LCAP Baseline for all students including applicable Student Group	SED: 47.21% SWD: 15.86% White: 69.54%
Baseline EAP ELA Rates ELA	* Not significant number of students in this group
Ready and Conditionally Ready	
ALL: 56% African Am: * Asian: 82% EL: 2%	
Hispanic: 50% Homeless: *	
Multiple: * SED: 52%	
SWD: 11% White: 70%	
* Not significant number of students in this group	
Metric/Indicator	2018-2019 CAASPP Math Scores
<ol><li>Early Assessment Program Mathematics pass rate for students meeting Conditionally Ready or higher status for all students including applicable Student Groups.</li></ol>	ALL: 32.24% African Am: 14.27% Asian: 40.40%
(Priority 4)	EL: 5.01% Hispanic: 20.27%
19-20	Homeless: 15.37% Multiple: 44.14%

Expected	Actual
Growth from 2018-	SED: 20.93% SWD: 5.09% White: 44.60%
EAP Mathematic Rates Ready and Conditionally Ready	* Not significant number of students in this group
ALL: 22% African Am: * Asian: 43% EL: 0% Hispanic: 15% Homeless: * Multiple: * SED: 17% SWD: 3% White: 32%	
* Not significant number of students in this group	
Metric/Indicator  10. Student access to a broad course of study as measured by the analysis of school site master schedule	100% access to a broad course of study
(Priority 7)	
<b>19-20</b> 100% access to a broad course of study	
Baseline 100% access to a broad course of study	
Metric/Indicator  11. Other Pupil Outcome - Student Met or Exceeded rate on SUSD TK-2 District Progress Assessments in English Language	DPA (District Waived in 2019-20 school year and 2020-21 school year)

<b>19-20</b> Positive Growth from 2018-19 LCAP for all students including	(Priority 8)	Metric/Indicator  12. Other Pupil Outcome - Student Met or Exceeded rate on Year)  SUSD TK-2 District Progress Assessments in Mathematics and CDE Interim Comprehensive Assessments for Mathematics	* Not significant number of students in this group	ALL: 94% African Am: * Asian: 98% EL: 90% Hispanic: 93% Homeless: * Multiple: * SED: 90% SWD: 60% White: 96%	Baseline TK-2 DPA ELA Mastery Rates	<b>19-20</b> Positive Growth from 2018-19 LCAP Baseline for all students including applicable Student Group	(Priority 8)	Arts (ELA) and CDE Interim Comprehensive Assessments for English Language Arts (ELA)	Expected	
		DPA (District Waived in 2019-20 school year and 2020-21 school year)							Actual	

* Not significant number of students in this group	ALL: 73.6% African Am: * Asian: 78.7% EL: 60.6% Hispanic: 50% Homeless: * Multiple: * SED: 54.0% SWD: 29.5% White: 81.5%	Baseline TK-2 DPA Math Mastery Rates	Expected	
			Actual	

### **Actions / Services**

	00.1.000	
Planned Actions/Services	Budgeted Expenditures	Actual Expenditures
Base Services On-going operating costs to maintain existing programs and services to students such as teachers; administrators; instructional supplies; technology; clerical support; salaries, statutory costs and benefits; cocurricular and extra-curricular programs; Alternative Education; and pupil assessment.	0000: Unrestricted Base \$54,000,000 0000: Unrestricted Base \$90,000	0000: Unrestricted Base 62,266,412.19
Transfer LCFF funds to Fresno County Office of Education for county-educated alternative education students		
The amount went up by 8 million dollars due bargained compensation increase and staffing increases.		

Athletics and VROP 0000: Unrestric	sondary Athletic Programs, including coaches, nent, and transportation to and from game venues 0000: Unrestrechnical education courses at high school quipment, facilities and some staff.  \$2,500,000 000: Unrestrection courses at high school at see was due the pandemic and activities on hold at	0000: Unrestr
\$750,000 611,279.00	stricted Base	

#### Actions/Services **Planned**

### Additional School Site Allocation

graduation rates remain High for English Learners 84.7% and increased are Low at -56.2 points from Level 3 in Mathematics and increased 1.9 student performance was Low at -16.4 points from Level 3 in English our English Learners and Socioeconomically Disadvantaged Students Performance Indicators shows improvement is needed with respect to by 5.7%. In addition, socioeconomically disadvantaged students high (English Learner - 96%, SED 95.1%) and the CA Dashboard for points. Socioeconomically Disadvantaged student performance was CAASPP unduplicated pupil data indicators show that English Learners however, they increased 3.6 points. Socioeconomically Disadvantaged Our CAASPP unduplicated pupil data indicators show that English Sanger Unified's CA School Dashboard ELA and Mathematics remains High at 93.35% and increased by 2.2%. increased 3.9 points. However, the Sanger Unified attendance rate is Low at -42.2 points from Level 3 in Mathematics Assessment and Language Arts Assessment and increased 8.7 points. In addition, Our Learners are Low at -40.3 points from Level 3 in English Language Arts

access to reduce the learning gaps. Expenditures include site level training of personnel focused on student supplementary materials and technology support personnel achievement gaps. Expenditures focus on supplementary instructional are required to principally focus on with an emphasis on low-income SPSA. The school site council/leadership teams approve the federal site expenditures allocated must be budgeted and included on the Technology hardware and software to support student access to materials for early literacy, English learners, and intervention. Pupils, and Foster Youth, and other subgroups identified to close pupils, English Learners, Re-designated Fluent English Proficient funds for SPSA and informed on the LCAP funding. Site expenditures be allocated funding based on the number of unduplicated students. All unduplicated students. To address the unique needs, School sites will Each school site in Sanger Unified has unique needs tailored to their

of student literacy and an increased performance of students on the services will target the unduplicated students and result in higher levels It is our expectation that the implementation of these unique site

#### **Expenditures** Budgeted

#### 1000-1999: Certificated **Expenditures** Actual

\$1,100,000 Supplemental/Concentration Personnel Salaries Local 1000-1999: Certificated

Supplemental/Concentration 462,762.15 Local Supplemental/Concentration 4000-4999: Books And Supplies Personnel Salaries Local

200,895.96 Supplemental/Concentration Operating Expenditures Local 5000-5999: Services And Other 316,545.26

Salaries Local Supplemental/Concentration 196,227.58 2000-2999: Classified Personnel

Supplemental/Concentration 6000-6999: Capital Outlay Local

Annual Update for Developing the 2021-22 Local Control and Accountability Plan

Sanger Unified School District

MODIFICATION: Removed the following section of this action from the previous year:	It is our expectation that these services will result in increased performance of our unduplicated students on the ELA and Math CAASPP over the course of the next three years.	To ensure the implementation of instruction and assessment through technology integration, staffing for technical support and instructional coaching will be maintained along with addition of positions. Funding for staffing will be supplemented by other sources.	CAASPP unduplicated pupil data indicators show that English Learners are Low at -56.2 points from Level 3 in Mathematics and increased 1.9 points. Socioeconomically Disadvantaged student performance was Low at -42.2 points from Level 3 in Mathematics Assessment and increased 3.9 points. However, the Sanger Unified attendance rate is high (English Learner - 96%, SED 95.1%) and the CA Dashboard for graduation rates remain High for English Learners 84.7% and increased by 5.7%. In addition, socioeconomically disadvantaged students remains High at 93.35% and increased by 2.2%.	Our CAASPP unduplicated pupil data indicators show that English Learners are Low at -40.3 points from Level 3 in English Language Arts, however, they increased 3.6 points. Socioeconomically Disadvantaged student performance was Low at -16.4 points from Level 3 in English Language Arts Assessment and increased 8.7 points. In addition, Our	Technology Sanger Unified's CA School Dashboard ELA and Mathematics Performance Indicators shows improvement is needed with respect to our English Learners and Socioeconomically Disadvantaged Students.	ELA and Mathematics CAASP and upcoming College and Career Indicator at the secondary levels.	Planned Actions/Services
				2000-2999: Classified Personnel Salaries Local Supplemental/Concentration \$730,000	N/A Not Applicable \$0		Budgeted Expenditures
				2000-2999: Classified Personnel Salaries Local Supplemental/Concentration 723,641.75	5000-5999: Services And Other Operating Expenditures Local Supplemental/Concentration - 36.80		Actual Expenditures

remains High at 93.35% and increased by 2.2%. Our data indicate a need focus on early literacy for improved achievement outcomes by 3rd grade. Sanger Unified will continue with Literacy Specialist Teachers (LST) for sites to support, supplement, and extend the work of the classroom teacher and the early literacy program which is directed at meeting English Language Arts goals. Literacy Specialist Teachers provide coaching and support in evidenced-based practices that increase opportunities for English-learners and Low-Income students to access and participate in a balanced literacy learning environment. LST support the use of Universal Design for Learning strategies that are designed to create greater access to students with added risk factors such as socio-economic disadvantaged, English Learners, Homeless and Foster Youth.	Low at -42.2 points from Level 3 in Mathematics Assessment and increased 3.9 points. However, the Sanger Unified attendance rate is high (English Learner - 96%, SED 95.1%) and the CA Dashboard for graduation rates remain High for English Learners 84.7% and increased by 5.7%. In addition, socioeconomically disadvantaged students	Language Arts Assessment and increased 8.7 points. In addition, Our CAASPP unduplicated pupil data indicators show that English Learners are Low at -56.2 points from Level 3 in Mathematics and increased 1.9 points. Socioeconomically Disadvantaged student performance was	Our CAASPP unduplicated pupil data indicators show that English Learners are Low at -40.3 points from Level 3 in English Language Arts, however, they increased 3.6 points. Socioeconomically Disadvantaged student performance was Low at -16.4 points from Level 3 in English	Early Literacy Sanger Unified's CA School Dashboard ELA and Mathematics Performance Indicators shows improvement is needed with respect to our English Learners and Socioeconomically Disadvantaged Students.	Applications, software, and materials that supports the instructional focus will be provided. Conference and training expenses have also been allocated.	Planned Actions/Services
		2000-2999: Classified Personnel Salaries Local Supplemental/Concentration \$725,000	Not Applicable \$0	1000-1999: Certificated Personnel Salaries Local Supplemental/Concentration \$1,491,416		Budgeted Expenditures
	5000-5999: Services And Other Operating Expenditures Local Supplemental/Concentration 97.71	2000-2999: Classified Personnel Salaries Local Supplemental/Concentration 735,355.52	4000-4999: Books And Supplies Local Supplemental/Concentration 8,202.61	1000-1999: Certificated Personnel Salaries Local Supplemental/Concentration 1,535,961.20		Actual Expenditures

points.  However, the Sanger Unified attendance rate is high (English Learner - 96%, SED 95.1%) and the CA Dashboard for graduation rates remain High for English Learners 84.7% and increased by 5.7%. In addition,	unduplicated pupil data indicators show that English Learners are Low at -56.2 points from Level 3 in Mathematics and increased 1.9 points. Socioeconomically Disadvantaged student performance was Low at -42.2 points from Level 3 in Mathematics Assessment and increased 3.9	unduplicated pupil data indicators show that English Learners are Low at -40.3 points from Level 3 in English Language Arts, however, they increased 3.6 points. Socioeconomically Disadvantaged student performance was Low at -16.4 points from Level 3 in English Language Arts Assessment and increased 8.7 points. In addition, Our CAASPP	College and Career Readiness Skills Sanger Unified's CA School Dashboard ELA and Mathematics Performance Indicators shows improvement is needed with respect to our English Learners and Low Income Students. Our CAASPP	Resources allocated to support a literacy-rich environment at all school sites to increase the exposure for low-income students, English Learners, and foster youth. Text sets, guided reading books, expanded classroom libraries, and home/school support will be readily available.	MODIFICATION: Removed the following section of this action from the previous year:	It is our expectation that these services will result in increased performance in ELA CAASPP scores over the course of the next three years with an overarching district goal of all students being literate by 3rd grade.	Preschool services made available to support early literacy development at no cost to increase access to students with risk factors such as socio-economic disadvantaged, English Learns, Homeless and Foster Youth.	Planned Actions/Services
1000-1999: Certificated Personnel Salaries Local Supplemental/Concentration \$1,408,135	5000-5999: Services And Other Operating Expenditures Local Supplemental/Concentration \$30,000	5000-5999: Services And Other Operating Expenditures Local Supplemental/Concentration \$45,000	4000-4999: Books And Supplies Local Supplemental/Concentration \$65,000					Budgeted Expenditures
1000-1999: Certificated Personnel Salaries Local Supplemental/Concentration 445,183.77	7000-7439: Other Outgo Local Supplemental/Concentration 691,519.89	4000-4999: Books And Supplies Local Supplemental/Concentration 99,144.28	5000-5999: Services And Other Operating Expenditures Local Supplemental/Concentration 21,710.91					Actual Expenditures

Resources allocated to the 7-12th grade levels to support Career  Technical Education course development and materials and supplies to	Resources allocated to enhance parent exposure to Career Technical Education in SUSD Pathways and industry partners.	Career Technical Education personnel support in the K-12 grade levels to increase the awareness of CTE through exploration and exposure of identified students and the implementation of CTE Pathways at all sites. Additional funds will be provided to establish the CTE programs and systems of the new 9-12th site.	Provide access for all 8th and 10th grade students in the district to the College Board PSAT. The data from the PSAT provides diagnostic support through the Kahn Academy to support student success In addition, SUSD will provide support for all students taking the College Board Advanced Placement tests at a reduced fee.	Kindergarten through 12th grade college and career readiness support and training through the Sanger Pledge to include student incentives, visits to colleges and local industry partners will provide early identification of goals for all students with focused support for identified pupils that may not currently have that opportunity.	Provide support for College and Career exploration with the software program to enable the identified students to build background \$1,363,047	English Learners, Re-designated Fluent English Proficient Pupils, and Foster Youth, and other subgroups identified to close achievement Local Supplemental/Concentration \$70,000	socioeconomically disadvantaged students remains High at 93.35% and increased by 2.2%.  To enhance the College and Career opportunities of low-income pupils,  5000-5999: Services And Other Operating Expenditures Local Supplemental/Concentration \$10,000	Planned Budgeted Actions/Services Expenditures
								Actual Expenditures

Due to the pandemic, we had to buy more iPads than projected so the entire amount came out COVID relief funds instead of LCAP.	Decrease funds in CTE Student/Parent Engagement to reflect actual cost needed based on 18-19 expenditures.	Decrease funds in PSAT 8 and 10th grade/AP Exam. Budget will only be used to support the high needs population: ELs, Foster/Homeless, and low socioeconomic status students	MODIFICATIONS:  Decrease funds in K-12 College and Career Site Support to better match actual cost of 18-19 expenditures.	It is our expectation that these services will result in increased performance of our unduplicated students on the ELA and Math CAASPP over the course of the next three years as well as maintain the high graduation rates for all student groups.	Resources will be utilized to purchase student devices to continue the goal toward K-12 1:1 deployment and infrastructure. To assist our low-income students, English Learner, and foster youth students in being College and Career ready, each teacher will receive appropriate technology devices for instructional purposes. Additionally, all students will participate in a blended learning instructional program, which will include online assessments. Piloted K-12 classrooms will continue to be utilized to explore innovative practices in instruction.	support the Career pathways at 9-12 and career exploration/awareness in 7th/8th grade.	Planned Actions/Services	
							Budgeted Expenditures	
							Actual Expenditures	

### Actions/Services

graduation rates remain High for English Learners 84.7% and increased student performance was Low at -16.4 points from Level 3 in English our English Learners and Socioeconomically Disadvantaged Students. Performance Indicators shows improvement is needed with respect to by 5.7%. In addition, socioeconomically disadvantaged students points. Socioeconomically Disadvantaged student performance was are Low at -56.2 points from Level 3 in Mathematics and increased 1.9 CAASPP unduplicated pupil data indicators show that English Learners however, they increased 3.6 points. Socioeconomically Disadvantaged Learners are Low at -40.3 points from Level 3 in English Language Arts Our CAASPP unduplicated pupil data indicators show that English Sanger Unified's CA School Dashboard ELA and Mathematics remains High at 93.35% and increased by 2.2%. high (English Learner - 96%, SED 95.1%) and the CA Dashboard for increased 3.9 points. However, the Sanger Unified attendance rate is Low at -42.2 points from Level 3 in Mathematics Assessment and Language Arts Assessment and increased 8.7 points. In addition, Our

Professional Development will be provided for all Pre-K through 12th grade teachers to build their capacity in educational pedagogy and assessment. Professional learning goals will meet the needs for all students especially low-income students, English learners, and foster youth. The topics of the PD will be centered on our district's initiatives of high achievement for all students and closing the achievement gap.

Funds will be allocated to sites to implement PD learned at district level. Teachers would have time to work in PLCs to discuss best strategies learned in PD and plan. This would include support by the District Instructional Specialists by providing embedded PD at sites.

College and Career Readiness Professional Learning will be provided to build capacity within our high school pathways and to link to middle school to develop 21st Century skills and district initiatives. In addition, TK-6th grade teachers will develop further understanding of 21st Century Skills and computer science standards.

#### Budgeted Expenditures

Supplemental/Concentration Sup \$257,000 723,

1000-1999: Certificated Personnel Salaries Local Supplemental/Concentration \$90,000

1000-1999: Certificated Personnel Salaries Local Supplemental/Concentration \$32,500

1000-1999: Certificated Personnel Salaries Local Supplemental/Concentration \$10,000

1000-1999: Certificated
Personnel Salaries Local
Supplemental/Concentration
\$370 000

#### Actual Expenditures

Supplemental/Concentration 723,229.77

Salaries Local
Supplemental/Concentration
118,525.51

2000-2999: Classified Personnel

4000-4999: Books And Supplies Local Supplemental/Concentration 56,462.67

5000-5999: Services And Other Operating Expenditures Local Supplemental/Concentration 73,616.16

support elementary music instruction.Additional expenditures may include: curriculum materials, and equipment.	Resources will be allocated to provide for a VAPA TSA. The TSA will facilitate arts implementation for all students K-12 especially targeting access for our low-income, English Learners and foster youth. Funds will be allocated to support the hiring of two additional music teachers to	Provide increased summer school enrichment activities for students.	"Low" level performance for all three subgroups As a result, SUSD will enhance the access to Arts, Science, and enrichment opportunities of low-income pupils, English Learners, Re-designated Fluent English Proficient Pupils, and Foster Youth, and other subgroups identified to close achievement gaps, Sanger Unified will:	Enrichment Sanger Unified's State Assessment ELA & mathematics performance indicators show improvement is needed with respect to English Learners, SED and Homeless subgroups.Our Dashboard indicates	MODIFICATION: Reduced District Allocation for Professional Learning Reduced Site Allocation for Professional Learning.	It is our expectation that these services will result in increased performance of our unduplicated students on the ELA and Math CAASPP over the course of the next three years.	District personnel will provide Professional learning to meet the needs of all students especially low-income students, English learners, and foster youth. In addition, an outside consultant will assist in meeting the needs of our secondary leadership team and staff.	Professional Development opportunities will be available to increase and improve services to our EL students.	Planned Actions/Services
5000-5999: Services And Other Operating Expenditures Local	4000-4999: Books And Supplies Local Supplemental/Concentration \$40,000	5000-5999: Services And Other Operating Expenditures Local Supplemental/Concentration \$60,062	1000-1999: Certificated Personnel Salaries Local Supplemental/Concentration \$215,000	1000-1999: Certificated Personnel Salaries Local Supplemental/Concentration \$50,000					Budgeted Expenditures
	2000-2999: Classified Personnel Salaries Local Supplemental/Concentration 133,524.55	5000-5999: Services And Other Operating Expenditures Local Supplemental/Concentration 90,077.82	4000-4999: Books And Supplies Local Supplemental/Concentration 31,916.62	1000-1999: Certificated Personnel Salaries Local Supplemental/Concentration 293,778.99					Actual Expenditures

	Library/Media Services  Sanger Unified's State Assessment ELA performance indicators show improvement is needed with respect to English Learners, SED and Homeless subgroups.Our Dashboard indicates "Low" level performance for all three subgroups As a result, SUSD systematically create a more robust, literacy rich and accessible library system for low-income pupils, English Learners, Re-designated Fluent English Proficient Pupils, and Foster Youth, and other subgroups identified to close achievement	Removed Action and combined with College and Career Readiness Action	MODIFICATIONS: Reduced support for VAPA Program Reduced Operating Expenditures for Enrichment Programs	It is our expectation that these services will increase support for student learning while also offering a greater breadth of learning opportunities to increase student engagement and result in the increase of state assessment in ELA and Mathematics.	Provide support for the Dual Language programs offered at two school sites. Support may include Supplemental resources and supplies, conference and travel and teacher aides.	Provide enrichment in district led STEM activities. (50/50 K-5 & 6-12)	Provide enrichment opportunities for students in the grade K-8.	Planned Actions/Services
\$25,664	N/A Not Applicable \$0 2000-2999: Classified Personnel Salaries Local Supplemental/Concentration \$5,200 Not Applicable 0						Supplemental/Concentration \$180,000	Budgeted Expenditures
Local Supplemental/Concentration 26,958.60	2000-2999: Classified Personnel Salaries Local Supplemental/Concentration 19,177.10							Actual Expenditures

1000-1999: Certificated al Personnel Salaries Local ation Supplemental/Concentration 6,547,018.13	1000-1999: Certificated Personnel Salaries Local Supplemental/Concentration \$6,550,000	Class Size Reduction Sanger Unified's CA School Dashboard ELA and Mathematics Sanger Unified's CA School Dashboard ELA and Mathematics Performance Indicators shows improvement is needed with respect to our English Learners and Socioeconomically Disadvantaged Students. Our CAASPP unduplicated pupil data indicators show that English Learners are Low at -40.3 points from Level 3 in English Language Arts, however, they increased 3.6 points. Socioeconomically Disadvantaged student performance was Low at -16.4 points from Level 3 in English Language Arts Assessment and increased 8.7 points. In addition, Our
		Provide additional support for Library Service coordinator (5 hrs/day) Reduced K-12 Library Support: Circulation/Resources/Work Spaces/Professional learning
		Extend hours of libraries at Wilson, SHS, WAMS, and "rover" to cover in town schools to provide opportunities for extended learning time for students through tutorial sessions, allow students, parents to enhance technology access with computers and ipads to support student academic success, provide access to books for students and parents to read, and provide opportunities for parents and community members to receive additional academic training.
		MODIFICATION: Removed the following section of this action from the previous year:
		It is our expectation that the implementation of these services will result in higher levels of student literacy and an increased performance of students on the ELA CAASP.
		K-12 Library Support: Circulation/Resources/Work Spaces/Professional learning
Actual S Expenditures	Budgeted Expenditures	Planned Actions/Services

It is our expectation that these services will result in increased performance in ELA CAASPP scores over the course of the next three years with an overarching district goal of all students being literate by 3rd grade.	To address this need, Sanger Unified is committed to maintaining and enhancing class size reduction in grades TK-12. Maximum class size for TK-6 is negotiated at 32. Maximum class size for 7-12 is negotiated at 34. This includes, but is not limited to, additional staffing at middle school, high school, physical education and special education.	Low at -42.2 points from Level 3 in Mathematics Assessment and increased 3.9 points. However, the Sanger Unified attendance rate is high (English Learner - 96%, SED 95.1%) and the CA Dashboard for graduation rates remain High for English Learners 84.7% and increased by 5.7%. In addition, socioeconomically disadvantaged students remains High at 93.35% and increased by 2.2%.	Planned Actions/Services
			Budgeted Expenditures
			Actual Expenditures

#### Goal Analysis

A description of how funds budgeted for Actions/Services that were not implemented were used to support students, families, teachers, and staff

teachers through the distance learning process. All the Actions/Services were implemented with some limitations due to the safety protocols of COVID 19. Funds were used to support students, families and

### Goal 1 Action 1 Base Services

The amount went up by 8 million dollars due bargained compensation increase and staffing increases

### Goal 1 Action 2 Additional Programs

closure during the pandemic we did not have additional transportation cost. We paid our bus drivers the contracted salary. Pupil Transportation is also included in this section. The decrease in expenditures of 3 million was primarily due to decrease in transportation cost, due to school

### Goal 1 Action 4a Athletics

Athletic activities during the school year. The decrease in expenditures for Athletics was primarily the decrease of 1.1 million due the pandemic and activities on hold at school sites and the reduction of

### Goal 1 Action 5 Admin Services

The salaries increased of 2.5 million was due to budget bargained compensation increase and additional staff hired for safety due to the pandemic

### Goal 1 Action 9 College and Career

Due to the pandemic, we had to purchase more iPads than projected so the entire amount came out COVID relief funds instead of LCAP for a decrease of 1.5

A description of the successes and challenges in implementing the actions/services to achieve the goal

### School Site Allocation

technology support personnel. Expenditures included site level training of personnel focused on student access to reduce the learning gaps materials for early literacy, English learners, and intervention. Technology hardware and software to support student access to supplementary materials and English Proficient Pupils, and Foster Youth, and other subgroups identified to close achievement gaps. Expenditures focused on supplementary instructional The entire action was fully implemented at each site and as a district. Site expenditures focused on low-income pupils, English Learners, Re-designated Fluent

#### echnology

with addition of positions for data analysis. Technology 1:1 devices were fully implemented implementation of technology integration instruction and assessment we ensured staffing for technical support and instructional coaching was maintained along The technology software was fully implemented, but from another funding source. The technology support specialist was fully implemented. To ensure the

#### Early Literacy

event which educates parents on ways to support literacy development in their children in a fun and creative atmosphere. Preschool services were fully support the literacy-rich environment was fully implemented. However, some sites no longer needed the additional funding. Text sets, guided reading books, disadvantaged, English Learns, Homeless and Foster Youth. implemented. The funding provided support early literacy development at no cost to increase access to students with risk factors such as socio-economic expanded classroom libraries, and home/school support were readily available. In addition, all elementary schools hosted literacy nights, a community and family increased opportunities for English-learners and Low-Income students to access and participate in a balanced literacy learning environment. The action to The Literacy Specialist Teacher action was fully implemented. Literacy Specialist Teachers provided coaching and support in evidenced-based practices that

### College and Career Readiness

### Professional Learning

Professional Learning (PL) was fully implemented. The PL provided to our teachers to meet the needs of English Learners, Socially Disadvantaged Students Learners, Universal Design for Learning, College Career Readiness, and Project Based Learning. (SED), Homeless and Foster Youth. This year we provided PL to teachers for writing, Math Lesson studies, Next Generational Science Standards, English

Science Standards (NGSS). homeless and foster youth. Additionally, we had two consultants help with Professional Learning Communities (PLC) for math instruction and Next Generational additional support for the secondary levels at the high school and middle school and district collaboration around best practices for English Learners. Our District Viable Curriculum. However, not all sites used the two days per teacher training allocated. English Learner PL was fully implemented. The district focused on discuss best strategies learned in PD and plan, did instructional focused walk-throughs to identify best practices, and aligned instruction to our Guaranteed Actions for site level PL was not fully implemented. Funds were allocated to sites to implement PD learned at district level. Teachers had time to work in PLCs to Instructional Specialists action was fully implemented. We provided most of the PL that included learning to reduce the barriers for English Learners, SED,

#### <u> Enrichment</u>

hiring of two additional music teachers to support elementary music instruction. Enrichment opportunities for students in grades K-8 was fully implemented included support for classroom enrichment materials based on site and grade level need and after school site needs to support students in drama, athletics and arts implementation for all students K-12 especially targeting access for our low-income, English Learners and foster youth. Funds were allocated to support the Provided summer school enrichment activities that were fully implemented. Resources supported the VAPA TSA and the additional music teachers that facilitated

as well as robotics after school literacy nights. Enrichment in district led STEM activities was fully implemented included in class materials for coding, computer science, and hands on science

Support for the Dual Language programs were fully implemented. Support included supplemental resources and supplies, conference and travel and teacher

### Library Media Services

additional academic training. Library hour extension was fully implemented. However, we did not use all the funding. Additional library support days and additional support for Library Service coordinator was fully implemented. Extend hours of libraries at Wilson, SHS, WAMS, and "rover" to covered in town schools provided opportunities for extended academic success, provided access to books for students and parents to read, and provided opportunities for parents and community members to receive learning time for students through tutorial sessions, allowed students, parents to enhance technology access with computers and ipads to support student

### Class Size Reduction

physical education and special education. was maintained at 32. Maximum class size for 7-12 was maintained at 34. This includes, but is not limited to, additional staffing at middle school, high school, Class size reduction was fully implemented. To address this need, Sanger Unified maintained class size reduction in grades TK-12. Maximum class size for TK-6

#### Goal 2

The district will provide a high quality educational system for all students focusing on high academic rigor with a Multi-Tiered System with a focus on narrowing the achievement gap for all Student Groups.

State and/or Local Priorities addressed by this goal:

State Priorities: Priority 4: Pupil Achievement (Pupil Outcomes)

Priority 5: Pupil Engagement (Engagement)

Priority 8: Other Pupil Outcomes (Pupil Outcomes)

Local Priorities:

### **Annual Measurable Outcomes**

Metric/Indicator  13. English Learners making annual growth as measured by CELDT/ELPAC annual growth data  (Priority 4)  19-20  Positive Growth from 2018-19  Baseline  No AMAO 1 for 2016, However:
19-20 Positive Growth from 2018-19  Baseline No AMAO 1 for 2016, However: 59.97% percent EL students made progress on CELDT
No AMAO 2 for 2016, However: 31.3% EL students proficient on CELDT for students less than 5 years 46.3 % EL students proficient on CELDT for students greater than 5 years
English Learner Progress Indicator Status - 71.% Change - 0.4%

Expected	Actual
Metric/Indicator  14. English Learner Reclassification rate	English Learner Reclassification rate 20.2%
(Priority 4)	
19-20 Maintain reclassification rate	
Baseline English Learner Reclassification rate 13.3%	
Metric/Indicator 15. Middle school dropout rates for all and applicable Student Groups	0% for All and Student Groups
(Priority 5)	
<b>19-20</b> Maintain Middle School Dropout rate for All students and applicable Student Groups.	
Baseline 0% for All and Student Groups	
Metric/Indicator  16. High school dropout rates for all and applicable Student Groups	High School Dropout Rates  ALL: 3.4%  Africa Am. 607
(Priority 5)	Asian: 0% EL: 4%
<b>19-20</b> Meet or be lower than the state and county rates for all and applicable Student Groups	Hispanic: 3.6% Homeless: * Multiple: * SED: 3.6%
Baseline High School Dropout Rates	SWD: * White: *
ALL: 3.1%	* Not significant number of students in this group

ALL: 95.5% African Am: 100% Asian: 98.3% EL: 93.3% Hispanic: 95.7% Homeless: * Multiple: 83.3% SED: 95.3% SWD: 78.7% White: 92.2%	<ul><li>19-20</li><li>Meet or be higher than the state and county rates for all and applicable Student Groups</li><li>Baseline</li><li>High School Graduation Rates</li></ul>	17. High school graduation rates for all and applicable Student Groups (Priority 5)	* Not significant number of students in this group	African Am: 0% Asian: 0% EL: 4% Hispanic: 2.9% Homeless: * Multiple: 16.7% SED: 3.3% SWD: 6.4% White: 5.6%	Expected
* Not significant number of students in this group	Hispanic: 95.3% Homeless: * Multiple: * SED: 95% SWD: 81.1% White: 96.1%	ALL: 95.6% African Am: 93.8% Asian: 96.5% EL: 86.2%	High School Graduation Rates		Actual

ALL: 48.4% African Am: 55.0% Asian: 71.7% EL: 25.7% Hispanic: 47.3% Homeless: 28.1% Multiple: 58.6% SED: 49.4% SWD: 21.2% White: 57.7%	<ul><li>19-20</li><li>Positive Growth from 2018-19 for all and applicable Student Groups</li><li>Baseline</li><li>Sanger Pledge/Central Valley Promise Rates</li></ul>	<ul> <li>Metric/Indicator</li> <li>18. Locally defined Sanger Pledge/Central Valley Promise rate of: <ul> <li>GPA 2.7 or better</li> <li>No D/F in Math/English Language Arts/Science/Social Studies</li> <li>Attendance rate of 96% or better</li> <li>No suspensions</li> </ul> </li> <li>(Priority 8)</li> </ul>	* Not significant number of students in this group	7
	White: 66.9%	2019-2020 Sanger Pledge/Central Valley Promise Rates  ALL: 54.0% African Am: 51.4% Asian: 64.5% EL: 35.3% Hispanic: 49.2% Homeless: * Multiple: 71.7% SED: 50.7% SWD: 42.2%	Actual	A

### Actions / Services

#### Actions/Services **Planned**

Academic Intervention and Support

are Low at -56.2 points from Level 3 in Mathematics and increased 1.9 student performance was Low at -16.4 points from Level 3 in English our English Learners and Socioeconomically Disadvantaged Students Performance Indicators shows improvement is needed with respect to by 5.7%. In addition, socioeconomically disadvantaged students graduation rates remain High for English Learners 84.7% and increased high (English Learner - 96%, SED 95.1%) and the CA Dashboard for increased 3.9 points. However, the Sanger Unified attendance rate is points. Socioeconomically Disadvantaged student performance was CAASPP unduplicated pupil data indicators show that English Learners however, they increased 3.6 points. Socioeconomically Disadvantaged Learners are Low at -40.3 points from Level 3 in English Language Arts Our CAASPP unduplicated pupil data indicators show that English Sanger Unified's CA School Dashboard ELA and Mathematics remains High at 93.35% and increased by 2.2%. Low at -42.2 points from Level 3 in Mathematics Assessment and Language Arts Assessment and increased 8.7 points. In addition, Our

and Low-Income students. To expand access and opportunity to Sanger Unified will: academic intervention and supports to these targeted student groups, unique risk factors for English Learners including Migrant, Foster Youth, targeted and uniquely designed to take into account additional and these services and supports are offered within the school day, but not accelerate learning to close the achievement gap. To address this need multi-tiered system of supports in order to remediate skill deficits and This specific action is principally directed to increase interventions and limited to beyond the school day. Interventions and supports are

support services that are designed to meet the unique needs of English Learners, Low Income, and Foster Youth students. To enhance services will be added to content courses to bridge language as the supports for English Learners including Migrant, additional push in barrier to learning Continue to support schools by providing multi-tiered systems of

#### **Expenditures** Budgeted

Supplemental/Concentration Personnel Salaries Local 1000-1999: Certificated

\$1,163,000 Supplemental/Concentration Operating Expenditures Local 5000-5999: Services And Other

729,568.88

Not Applicable \$0

Supplemental/Concentration Salaries Local 2000-2999: Classified Personnel

Local Supplemental/Concentration 4000-4999: Books And Supplies

\$1,535,000 Supplemental/Concentration Salaries Local 2000-2999: Classified Personnel

Supplemental/Concentration Operating Expenditures Local 5000-5999: Services And Other

Not Applicable \$0

#### **Expenditures** Actual

Supplemental/Concentration Operating Expenditures Local 66,058.13 Supplemental/Concentration 5000-5999: Services And Other Personnel Salaries Local 1000-1999: Certificated

Personnel Salaries Local 44,306.92 Supplemental/Concentration 1000-1999: Certificated

811,177.43 Supplemental/Concentration Salaries Local 2000-2999: Classified Personnel

Local Supplemental/Concentration 57,651.82 4000-4999: Books And Supplies

1,252,247.50 Supplemental/Concentration Personnel Salaries Local 1000-1999: Certificated

12,661.62 Supplemental/Concentration Operating Expenditures Local 5000-5999: Services And Other

And Other Operating Supplemental/Concentration Dept 9005 5000-5999: Services Expenditures Local

Provide opportunities to engage parents in their child's education. Activities/Events by providing College Knowledge Academy, participation on LCAP Guidance Committee, Migrant Parent Meetings and Events and District level Parent Involvement Meetings. To support	Each school site in Sanger Unified has unique needs tailored to their unduplicated students. To address the unique needs, additional support personnel including intervention teachers, curriculum support providers, and additional English learner teachers support academically struggling students. The support personnel also offer guidance and training to the classroom teachers to meet the needs of struggling students.	To improve and increase services to English Learners, additional supports will include: materials and supplies, targeted tutoring after school, push in support at the high school/middle school level, translating services and conference and travel for Professional Development opportunities to build the capacity of teachers and administrators to improve services and achievement outcomes for English Learner students.	Student Advocates (8) at both SHS and WAMS with 50% of the expenditures from District LCAP and 50% from SHS/WAMS LCAP allocation. This action/services is principally direct to increase services and supports directly to Low income, English Learners, and Foster Youth students to increase school engagement and academic achievement.	No cost enrollment at Sanger High, Sequoia, and Quail Lake School, and additional funds for Washington Academic Middle School specifically designed to provide access for Low Income and English Learner students to increase their participation in After School Programming. Priority enrollment is given to English Learners, Foster Youth, and Homeless Youth. By providing no-cost After School Program that includes a coordinator, support staff, teachers, and materials for intervention and enrichment specifically directed to create enrollment and participation opportunities for these target groups.	Planned Actions/Services
					Budgeted Expenditures
					Actual Expenditures

Reduced Targeted English Learner IT support	Reduced allocation of resources to sites	Provide, Response to Intervention (RTI) training and support to sites on processes and procedures. This action is designed to increase the capacity of staff to better identify and serve those struggling in reading and math, provide supplemental curriculum and materials as needed. Evidenced-based instructional strategies, designed specifically to target the unique language needs for English-learners, as well as additional risk-factors faced by low-socioeconomic, Homeless and Foster Youth are used to support RTI programming and services.	Math RTI pilots and scaling up to additional sites. Sanger will extend math RTI to additional pilot sites. This will increase the number of schools implementing math RTI through universal screening, diagnostic assessment, benchmark and progress monitoring of student growth, instructional shifts, student goal setting and predictive data.	MODIFICATION:  Removed the following section of this action from the previous year:	Our expectation is that these services will result in increased performance of the unduplicated students on CAASPP and A-G completion over the next three years.	Offer Summer School for remediation, intervention, course completion, and course re-takes that fulfill a-g requirements, principally directed towards at risk, low income, English Learners, Foster Youth students.	and increase parent engagement and access, a parent advocate will be made available	Planned Actions/Services
								Budgeted Expenditures
								Actual Expenditures

### Actions/Services

graduation rates remain High for English Learners 84.7% and increased are Low at -56.2 points from Level 3 in Mathematics and increased 1.9 student performance was Low at -16.4 points from Level 3 in English Our CAASPP unduplicated pupil data indicators show that English our English Learners and Socioeconomically Disadvantaged Students Performance Indicators shows improvement is needed with respect to by 5.7%. In addition, socioeconomically disadvantaged students high (English Learner - 96%, SED 95.1%) and the CA Dashboard for points. Socioeconomically Disadvantaged student performance was CAASPP unduplicated pupil data indicators show that English Learners Sanger Unified's CA School Dashboard ELA and Mathematics remains High at 93.35% and increased by 2.2%. increased 3.9 points. However, the Sanger Unified attendance rate is Low at -42.2 points from Level 3 in Mathematics Assessment and Language Arts Assessment and increased 8.7 points. In addition, Our however, they increased 3.6 points. Socioeconomically Disadvantaged Learners are Low at -40.3 points from Level 3 in English Language Arts

The district is adding social-emotional support personnel (expansion of psychological support services), principally directed, to support the social-emotional health of at-risk students including; low income, English learner, and foster youth. SEL personnel train at-risk and trauma affected youth, to acquire and effectively apply the knowledge, attitudes, and skills necessary to understand and manage emotions, set and achieve positive goals, feel and show empathy for others, establish and maintain positive relationships, and make responsible decisions. These skills, encouraging positive school experience, are shown to have a positive impact on academic growth. This approach is also directed at teaching anti-bullying skills in our schools and helpful in informing our parents on anti-bullying preventive measures taken in our schools. It is anticipated that this action will support positive CAASPP growth from 2017/18 baseline.

Funding principally directed to a Community Liaison whose goal is to provide on-site support to foster youth and homeless students as well as increase identification and tracking of incoming students. The Liaison will also coordinate and collaborate with care providers, social workers, service providers, and school-based service providers to ensure that

#### Budgeted Expenditures

1000-1999: Certificated
Personnel Salaries Local
Supplemental/Concentration
\$450,000

457,240.18

1000-1999: Certificated Personnel Salaries Local Supplemental/Concentration \$100,000

4000-4999: Books And Supplies Local Supplemental/Concentration \$10,000

1000-1999: Certificated Personnel Salaries Local Supplemental/Concentration \$250,000

1000-1999: Certificated Personnel Salaries Local Supplemental/Concentration \$87,500

2000-2999: Classified Personnel Salaries Local Supplemental/Concentration \$70,000

### Expenditures 1000-1999: Certificated Personnel Salaries Local Supplemental/Concentration

1000-1999: Certificated Personnel Salaries Local Supplemental/Concentration 104,054.17

4000-4999: Books And Supplies Local Supplemental/Concentration 6985.05

1000-1999: Certificated Personnel Salaries Local Supplemental/Concentration 257,938.60

1000-1999: Certificated Personnel Salaries Local Supplemental/Concentration 101,000.00

2000-2999: Classified Personnel Salaries Local Supplemental/Concentration 62,058.45

5000-5999: Services And Other Operating Expenditures Local Supplemental/Concentration 316.00

Planned	Budgeted	Actual
Actions/Services	Expenditures	Expenditures
foster and homeless youth receive the full benefit of their education. This		
support, encouraging positive school experience, has shown to have a		
positive impact on academic growth. It is anticipated that this action will		

support positive CAASPP growth from 2017/18 baseline

Implementation of a Positive Behavior Intervention in Supports (PBIS) framework, principally directed, for assisting school personnel in maintaining and organizing evidence-based behavioral interventions into an integrated continuum that enhances academic and social behavior outcomes for students including; low income, English learner, and foster youth. This framework is also supplemented by a Restorative Justice system focused on mediation, relationship-reparation, and alternatives to a punitive punishment response that is principally directed to those same at-risk, Tier 2 students who require specific support for unique needs. This support, encouraging positive school experience, has shown to have a positive impact on academic growth. It is anticipated that this action will support positive CAASPP growth from 2017/18 baseline.

The district is adding 2 Restorative Justice (RJ) personnel to support the middle school and high school system as it implements RJ programming focused on mediation, relationship-reparation, and alternatives to a punitive punishment response. These positions are principally directed to those same at-risk, Tier 2 students who require specific support for unique needs. This support, encouraging positive school experience, has been shown to have a positive impact on academic growth. It is anticipated that this action will support positive CAASPP growth from 2017/18 baseline.

The district is adding a Center for Behavioral Evaluation; a short-term intensive intervention program for students with significant social, emotional, and behavioral needs primarily those students who are low-income, English Learners, and/or foster youth.. This will require the addition of a teacher and three para-educators

#### Goal Analysis

A description of how funds budgeted for Actions/Services that were not implemented were used to support students, families, teachers, and staff

teachers through the distance learning process. All the Actions/Services were implemented with some limitations due to the safety protocols of COVID 19. Funds were used to support students, families and

A description of the successes and challenges in implementing the actions/services to achieve the goal

#### Academic Intervention and Supports

Meetings. Sanger provided an opportunity for students to enroll in a Dual Language Program included College Knowledge Academy, participation on LCAP Guidance Committee, Migrant Parent Meetings and Events and District level Parent Involvement services and achievement outcomes for English Learner students. Provided parent engagement opportunities for their child's education. Activities/Events level, translating services and conference and travel for Professional Development opportunities to build the capacity of teachers and administrators to improve additional supports for English Learners were included: materials and supplies, targeted tutoring after school, push in support at the high school/middle school eight Student Advocates at both SHS and WAMS with 50% of the expenditures from District LCAP and 50% from SHS/WAMS LCAP allocation. We provided increase the capacity of staff to better identify and serve those struggling in reading and math, provide supplemental curriculum and materials as needed. Funded Response to Intervention (RTI) training and support to sites on processes and procedures directly through Intervention Teacher PLCs. This action is designed to assessment, benchmark and progress monitoring of student growth, instructional shifts, student goal setting, and predictive data. We continued to provide, were in year two of piloting software in five elementary schools. The five schools did participate in piloting math RTI through universal screening, diagnostic Provided after school programs at Sanger High, Sequoia, and Quail Lake School, and additional funds for Washington Academic Middle School. Math RTI pilots

#### Socio-Emotional Learning Support

growth. This approach is also directed at teaching anti-bullying skills in our schools and helpful in informing our parents on anti-bullying preventive measures for assisting school personnel in maintaining and organizing evidence-based behavioral interventions has shown to have a positive impact on academic growth. Implementation of a Positive Behavior Intervention in Supports (PBIS) framework, principally directed based service providers to ensure that foster and homeless youth receive the full benefit of their education. This support, encouraging positive school experience identification and tracking of incoming students. The Liaison also coordinated and collaborated with care providers, social workers, service providers, and school taken in our schools. SUSD provided a Community Liaison whose goal is to provide on-site support to foster youth and homeless students as well as increase positive relationships, and make responsible decisions. These skills, encouraging positive school experience, are shown to have a positive impact on academic attitudes, and skills necessary to understand and manage emotions, set and achieve positive goals, feel and show empathy for others, establish and maintain personnel (expansion of psychological support services). SEL personnel train at-risk and trauma affected youth, to acquire and effectively apply the knowledge, para-educators at the beginning of the year and then hired the third para-educator at the end of the year in May. The district added social-emotional support Social Emotional Learning- Classified personnel to support new Center for Behavioral Evaluation was not fully expended. We hired two of the three expected

Goal 3

The District will operate with increasing efficiency and effectiveness in all areas of operation promoting a safe school environment.

State and/or Local Priorities addressed by this goal:

State Priorities: Priority 1: Basic (Conditions of Learning)

Priority 3: Parental Involvement (Engagement)

Priority 5: Pupil Engagement (Engagement)

Priority 6: School Climate (Engagement)

Local Priorities:

### **Annual Measurable Outcomes**

Expected	Actual
Metric/Indicator 19. Properly Credentialed teachers as measured by Misassignments of teachers of English Learners, total teacher misassignments and vacant teacher positions	Properly Credentialed Teacher Mis-assignments of teachers of English learners - 0 Total teacher mis-assignments - 0 Vacant teacher positions - 0
(Priority 1)	
19-20 Maintain and/or improve levels	
<b>Baseline</b> Properly Credentialed Teacher 86.5% (2015-16 Highly Qualified in core academic subjects. Misassignments of teachers of English Learner - 0 Total teacher misassignments - 0 Vacant teacher positions - 2	
Metric/Indicator  20. Facilities maintained through the Facilities Inspection Tool	Facilities maintained through the Facilities Inspection Tool Facilities range from 96%- Good to 99% Exemplary
(Priority 1)	

Expected	Actual
<b>19-20</b> Maintain above 95%	
<b>Baseline</b> Facilities Inspection Tool 2015-16 97.8%	
<b>Metric/Indicator</b> 21. Parent involvement through the local indicator tool	Not Available for 2019-2020
(Priority 3)	
<b>19-20</b> Maintain above 80% on parent survey	
<b>Baseline</b> Maintain Parent Involvement above 80% as measured by Parent Survey - 82.5%	
Metric/Indicator	2019-2020 Student Attendance Rates
22. Student attendance rates for all and applicable Student Groups	ALL: 96.9% African Am: 97.1%
(Priority 5)	Asian: 98.0% EL: 97.1%
<b>19-20</b> Maintain above 95% for all and applicable Student Groups	Hispanic: 96.6% Homeless: 93.7% Multiple: 97.8%
<b>Baseline</b> Student Attendance Rates	SED: 97.1% SWD: 95.7% White: 97.1%
ALL: 95.6% African Am: 95.2%	
Asian: 97.6%	

Suspension Rates - 2020	Metric/Indicator
	ALL: 7.26% African Am: 7.9% Asian: 3.6% EL: 6.31% Hispanic: 7.9% Homeless: 28.4% Multiple: 3% SED: 7.3% SWD: 15.6% White: 7.3%
SED: 8.8% SWD: 11.2% White: 5.6%	Baseline Chronic Absenteeism Rates
EL: 6.5% Hispanic: 8.7% Homeless: 25.0% Multiple: 3%	<b>19-20</b> Maintain and/or improve levels for all and applicable Student Groups
ALL: 7.5% African Am: 11.7% Asian: 2.5%	(Priority 5)
Chronic Absenteeism Rates 18-19 (19-20 Data not Valid for Reporting)	Metric/Indicator  23. Chronic absenteeism rates for all and applicable Student Groups
	EL: 95.5% Hispanic: 95.1% Homeless: 93% Multiple: 97.2% SED: 95.2% SWD: 93% White: 96.6%
Actual	Expected

ALL: 4.2% African Am: 7.2% Asian: 1.5% EL: 2.7% Hispanic: 4.8% Homeless: * Multiple: 1.6% SED: 4.1% SWD: 8.2% White: 3.1%	white: "% s for all and applicable Student Groups  White: "%	white: % es for all and applicable Student Groups 0% for All and applicable Student Groups at or below
		0% for All and
	0% for All and	0% for All and

7th/9th/11th Grade School Engagement and Supports - All sub-areas High School Safety - 67%% Disciplinary Environment - 90% Substance Use - 13%	Sth Grade School Engagement and Supports - All sub-areas High School Safety - 83% Disciplinary Environment - 90% Lifetime Substance Abuse - 2%	Baseline From CHKS:	19-20 Maintain data from local indicator toolool	(Priority 6)	Metric/Indicator  26. School climate from locater indicator tool	ALL: 0.18% African Am: 0% Asian: 0% EL: 0.04% Hispanic: 0.25% Homeless: 0% Multiple: 0% SED: 0.2% SWD: 0.8% White: 0.06%	Expected
Rigorous Expectations - 72% favorable Teacher-Student Relationships - 64% favorable Sense of Belonging - 45% favorable	Grades 6-12 Social Awareness - 60% favorable Growth Mindset - 53% favorable Self-Efficacy - 49% favorable Emotion Regulation 46% favorable	Rigorous Expectations - 81% favorable Teacher-Student Relationships - 81% favorable Sense of Belonging - 71% favorable	Self-Efficacy - 54% favorable Emotion Regulation 46% favorable	Grades 3-5 Social Awareness - 33% favorable Growth Mindset - 59% favorable	Panorama Data - Spring 2021		Actual



Additional Transportation  20  The Sanger Unified School District is committed to providing quality seducation to its students; and student school attendance is vital to a student's academic success. In addition, the Sanger Unified attendance rate is high (EL - 95.5%, SED 95.2%) and the CA Dashboard for graduation rates remain High for English Learners (993.3%) and High for Socially Disadvantaged students (95.3%). To ensure all our students including English Learners and Socially Disadvantaged students are provided equal access and opportunities.	The difference between the budged and actual expenditure was due to approval of additional facility projects at multiple sites after LCAP preparation.	It is our expectation that these services to the facilities will result in a safer, well maintained and up to date facilities and have a positive impact on the academic progress of the unduplicated students, and suspensions for all students as well as the English Learner and Socio-Economically Disadvantaged students.	The unduplicated student population have some of the least access to technology which an essential component of education and assessment in the 21st century. The unduplicated students benefit the most from a classroom environment that increases the capacity for best first instruction. The Sanger Unified School District is committed to providing quality education to its students that includes student safety and well maintained up to date facilities. Facilities upgrades included a focus on enhancing technological access, classroom reconfiguration to provide greater student collaboration, and classroom redesign to enhance teacher presentation. It is our expectation that these services to the facilities will result in greater student collaboration and more efficient teacher presentation that will enhance the learning experience of the unduplicated student population. The enhanced technology will facilitate quicker English acquisition for our English Learners. A well maintained and up to date facilities will have a positive impact on student performance for English Learner and Socioeconomically Disadvantaged students as well as all students.	Planned Actions/Services
2000-2999: Classified Personnel Salaries Local Supplemental/Concentration \$2,030,000				Budgeted Expenditures
2000-2999: Classified Personnel Salaries Local Supplemental/Concentration 1,954,795.18				Actual Expenditures

Planned Buddered Actual	ZIIQQeTeQ

#### Goal Analysis

A description of how funds budgeted for Actions/Services that were not implemented were used to support students, families, teachers, and staff

teachers through the distance learning process All the Actions/Services were implemented with some limitations due to the safety protocols of COVID 19. Funds were used to support students, families and

#### Goal 3 Action 1 - Facilities

The difference between the budged and actual expenditure was due to the input from our LCAP parent survey to promote college and career readiness and the approval of additional facility projects with a Career Technology Education emphasis to enhance our Agriculture Career Pathways and additional projects to enhance student safety during the pandemic at multiple sites to meet the needs of our students.

A description of the successes and challenges in implementing the actions/services to achieve the goal

#### acilities

The District will operate with increasing efficiency and effectiveness in all areas of operation promoting a safe school environment

The Sanger Unified School District is committed to providing quality education to its students that includes student safety and well maintained up to date facilities Facilities upgrades included a focus on enhancing technological access, classroom reconfiguration to provide greater student collaboration, and classroom redesign to enhance teacher presentation.

Disadvantaged students as well as all students. our English Learners. Well maintained and up to date facilities have had a positive impact on student performance for English Learner and Socioeconomically presentation that enhanced the learning experience of the unduplicated student population. The enhanced technology facilitated quicker English acquisition for These services provided safety improvements districtwide. These services to the facilities also resulted in greater student collaboration and more efficient teacher

#### Transportation:

their home to school transportation status, Sanger Unified provided additional transportation services to students. To ensure all our students including English Learners and Socio-Economic Disadvantaged students are provided equal access and opportunities regardless of

District transportation continues to ensure student access to daily educational services and interventions before and after school Sanger Unified transportation services covers approximately one hundred eighty square miles and transports over five thousand students daily;

# Annual Update for the 2020–21 Learning Continuity and Attendance Plan

The following is the local educational agency's (LEA's) analysis of its 2020-21 Learning Continuity and Attendance Plan (Learning Continuity Plan).

### In-Person Instructional Offerings

## **Actions Related to In-Person Instructional Offerings**

Description	Total Budgeted Funds	Estimated Actual Expenditures	Contributing
In order to provide a safe environment, work stations will adhere to physical distancing requirements. Work stations will include plexiglass partitions and safety precautions will be adhered to including proper PPE and cleaning supplies.	\$350,000	1,111,000	N <sub>o</sub>
Signage includes messages regarding: Social distancing, Face mask signs, Self screening questions, and proper hand washing steps.	\$60,000	83,000	No

A description of any substantive differences between the planned actions and/or budgeted expenditures for in-person instruction and what was implemented and/or expended on the actions

and the middle schools in Sanger April. The enhancement of the safety environment was greater than the original estimates to phased in for all elementary school sites using a hybrid schedule option. The high schools provided in-person instruction in in March support the safe environment and safety protocols to support in-person instruction. In-person instruction started in November and was environment and support in-person instruction. Signage to support communication to staff, parents, and students was purchased to Maintenance and Operations department established a high caliber air purification and ventilation system that provided high standard Sanger Unified contributed substantial resources to the safety of the in-person offerings through the safe environment. The establish a high standard environment to support the in-person instruction. Operations department constructed multiple work stations throughout the district with plexiglass dividers to support the staff safety of indoor air quality to support in-person instruction for all staff members throughout the district. in addition, the Maintenance and

### Analysis of In-Person Instructional Offerings

A description of the successes and challenges in implementing in-person instruction in the 2020-21 school year

Sanger Unified provided in-person instruction for the K-6 students starting in November of the school year. Many staff meetings Department of Public Health, and the Fresno County Department of Public Health. The elementary schools provided a hybrid safety procedures followed and adapted to all requirements and guidelines of the Center for Disease Control, the California included the appropriate discussion of safety protocols and the development of the district Standard Operating Procedures (SOP). The

guidelines for the timeline of implementation for in-person instruction, the 7-12 students have also returned to a hybrid schedule with shifted to provide enough space for approximately 17 students with a six foot distance protocol. The transportation team also staff workstations and a high standard of ventilation and air purification methods. The physical environments in the classrooms were approach to in-person instruction that allowed for daily teacher and student interaction. The safety environment played an important daily interaction with teachers California Department of Public Health and the Fresno County Department of Public Health guidelines. Despite the more strict person learning environments. The Maintenance and Operations team acted in a pro-active manner to provide plexiglass barriers at instruction. The safety environment also played a significant role in the staff including both support staff and teachers returning to inrole to the high degree of participation in the in-person instruction with approximately 70% of our students returning to in-person The large comprehensive middle and high school was under a more limited timeline to open to in-person instruction due to the responded to provide opportunities under safety protocol conditions for all bus riders interested in returning to in-person instruction.

#### Distance Learning Program

## **Actions Related to the Distance Learning Program**

Student access to Devices and Connectivity:  Student access to Devices and Connectivity:  Student access to Devices and Connectivity:  Students support our English learner, homeless, foster youth, and students with disabilities, who may be at greater risk of learning loss due to the COVID-19 pandemic, SUSD will provide all students and all families who do not have internet services will provided and acress to hotspots. This action increases the level of support to close the opportunity and achievement gap by providing equitable resources to devices and connectivity. All students are issued an I pad and all families have access to hotspots.  Access to devices and connectivity. All students are issued an I pad and all families have access to hotspots. Soot, 000  Staff Device Refresh and Update:  To best support our English learner, homeless, foster youth, and students with disabilities, who may be at greater risk of learning loss due to the COVID-19 pandemic, SUSD will provide staff refresh and updates to their current devices. This will ensure better instruction and communication with students and families. This action increases the level of support to close the opportunity and achievement gap by providing equitable resources to these student groups.  Staff Device Refresh and Upgrade Staff Laptop Estimated Cost: \$235,000	Actions included to the platence	100 Leaning - 1091	211	
seless, foster youth, and greater risk of learning loss will provide all students an ernet services will provided the level of support to close providing equitable  students are issued an I pad students are issued are issued an I pad students are i		Total Budgeted Funds	Estimated Actual Expenditures	Contributing
seless, foster youth, and greater risk of learning loss vill provide all students an ernet services will provided the level of support to close providing equitable  students are issued an I pad \$2,285,000 \$2,313,000 leless, foster youth, and greater risk of learning loss vill provide staff refresh and lensure better instruction amilies. This action increases lity and achievement gap by udent groups.	Student access to Devices and Connectivity:	\$500,000	950,000	N <sub>o</sub>
students are issued an I pad  \$2,285,000 2,313,000  seless, foster youth, and greater risk of learning loss vill provide staff refresh and lensure better instruction amilies. This action increases ity and achievement gap by udent groups.	To best support our English learner, homeless, foster youth, and students with disabilities, who may be at greater risk of learning loss due to the COVID-19 pandemic, SUSD will provide all students an iPad and all families who do not have internet services will provided acess to hotspots. This action increases the level of support to close the opportunity and achievement gap by providing equitable resources to these student groups.			
\$2,285,000 2,313,000  seless, foster youth, and greater risk of learning loss will provide staff refresh and lensure better instruction amilies. This action increases with and achievement gap by udent groups.	Access to devices and connectivity. All students are issued an I had			
\$2,285,000 2,313,000 ss nd ses by	and all families have access to hotspots.  2 Additional iPad Grade Level Purchases  Estimated Cost: \$500,000			
To best support our English learner, homeless, foster youth, and students with disabilities, who may be at greater risk of learning loss due to the COVID-19 pandemic, SUSD will provide staff refresh and updates to their current devices. This will ensure better instruction and communication with students and families. This action increases the level of support to close the opportunity and achievement gap by providing equitable resources to these student groups.  Staff Device Refresh and Upgrade Staff Laptop Estimated Cost: \$2,000,000 Staff iPad Estimated Cost: \$285,000	Staff Device Refresh and Update:	\$2,285,000	2,313,000	No
	To best support our English learner, homeless, foster youth, and students with disabilities, who may be at greater risk of learning loss due to the COVID-19 pandemic, SUSD will provide staff refresh and updates to their current devices. This will ensure better instruction and communication with students and families. This action increases the level of support to close the opportunity and achievement gap by providing equitable resources to these student groups.  Staff Device Refresh and Upgrade Staff Laptop Estimated Cost: \$2,000,000 Staff iPad Estimated Cost: \$285,000			

Additional Equipment/Material:  To best support our English learner, homeless, foster youth, and students with disabilities, who may be at greater risk of learning loss due to the COVID-19 pandemic, SUSD will provide all students with headphones and additional material including whiteboards and dry erase markers which are critical for checking for understanding in a virtual classroom. This action increases the level of support to close the opportunity and achievement gap by providing equitable resources to these student groups.  Equipment (\$180K) Headphones W/ Microphone (\$79K) Student(\$62K)Teachers (\$17K) iPad Stylus (\$3K)	Total Budgeted Funds \$257,000	Estimated Actual Expenditures 365,000	Contributing
students with disabilities, who may be at greater risk of learning loss due to the COVID-19 pandemic, SUSD will provide all students with headphones and additional material including whiteboards and dry erase markers which are critical for checking for understanding in a virtual classroom. This action increases the level of support to close the opportunity and achievement gap by providing equitable resources to these student groups.			
Equipment (\$180K) Headphones W/ Microphone (\$79K) Student(\$62K)Teachers (\$17K) iPad Stylus (\$3K) iPad Tripod (\$19K)			
Material (\$77K) Small white board (\$37k) Dry Erase Markers (\$40k)			
Online Learning Supply Cost:	\$626,000	523,000	N <sub>o</sub>
In an effort to ensure all students are equipped with essential school supplies, especially our English learner, homeless, foster youth, and students with disabilities, who may be at greater risk of learning loss due to the COVID-19, SUSD will provide school supplies at the cost of \$50 per student. This action increases the level of support to close the opportunity and achievement gap by providing equitable resources to these student groups.			
Online Learning Supply Cost \$50 per student 12,526 TK-12 students			

Description	Total Budgeted Funds	Estimated Actual Expenditures	Contributing
Estimated Total: \$626,000			
Teaching Resources- Apps:	\$225,000	479,300	No
To ensure virtual learning capacity, SUSD is committed to providing the necessary teaching resources. These resources will provide accessibility for all students including English learner, homeless, foster youth, and students with disabilities, who may be at greater risk of learning loss due to the COVID-19. This action increases the level of support to close the opportunity and achievement gap by providing equitable resources to these student groups.			
Apps (\$225K)			
Seesaw Premium (\$31K) TK-6 Nearpod (\$49K) HMH (\$83K)			
Class Kick (\$25K)  Reading A-7 (\$21K)			
Screencastify (\$14K) Boom Learning-TK (\$2K)			
Diagnostic Assessment:	\$210,000	210,000	No
To best support our English learner, homeless, foster youth, and students with disabilities, who may be at greater risk of learning loss due to the COVID-19 pandemic, SUSD will utilize the i-Ready Diagnostic Assessment to better understand and address the needs of our students.			
All students will take the i-Ready Diagnostic Assessment. Teachers will utilize the data to go through our barrier-based backwards mapping. All students will have access to individualized instruction via			

This action increases the level of support to close the opportunity and	Online 101- Distance Learning Playbook Expectations from CDE regarding online learning Canvas training- Management of curriculum and instruction IReady training- Diagnostic Assessment for ELA and Math Mypath lessons created at student level based on assessment Grade Level Meetings-Monthly meetings led by Education Services Department	All staff will receive the book, "The Distance Learning Playbook". The C & I Department will create training that coincides with the modules found in the book. The District Instructional Specialist (DIS) will be attending a professional learning opportunity with Corwin based on the book, "The Distance Learning Playbook". In addition, all staff also received the following trainings in preparation of opening the school year in a distance learning format:	To best support our English learner, homeless, foster youth, and students with disabilities, who may be at greater risk of learning loss due to the COVID-19 pandemic, SUSD is committed to Professional Learning for staff to better serve our students during Distance Learning.	Professional Learning: \$95,000	i-Ready mypath to provide targeted support. Teachers will provide targeted virtual small group instruction on grade-level standards for Tier 2 and Tier 3 students. This action increases the level of support to close the opportunity and achievement gap by providing equitable resources to these student groups.	Total Budgeted Funds
				\$20,000		Estimated Actual Expenditures
				N <sub>o</sub>		Contributing

Description
Total Budgeted Funds
Estimated Actual Expenditures
Contributing

implemented and/or expended on the actions. A description of any substantive differences between the planned actions and/or budgeted expenditures for the distance learning program and what was

and the monthly access cost. Currently over 2,200 devices are used by students in the district. In addition, we had to upgrade two grades to contain safety issues due to sharing of equipment. Professional Learning expenditures typically are the result of substitute student materials to support online learning as well as hybrid learning upon return. SUSD provided students with classroom supplies grade level lpads to functionally work in a remote setting with the new apps and other systems. Additional funds were also used for teachers, but this practice was limited during the distance learning environment. to use during distance learning to ensure students had the materials to complete assignments and during hybrid learning in the lower home, we increased the number of wireless devices to assist families with connection to the internet. The cost included the device The lack of connectivity to the internet was underestimated based on initial estimates. As a result of teacher outreach to each student

### **Analysis of the Distance Learning Program**

A description of the successes and challenges in implementing each of the following elements of the distance learning program in the 2020-21 school year, as applicable: Continuity of Instruction, Access to Devices and Connectivity, Pupil Participation and Progress, Distance Learning Professional Development, Staff Roles and Responsibilities, and Support for Pupils with Unique Needs

#### Continuity of Instruction:

Sanger Unified developed grade level Guaranteed and Viable Curriculum that identified the enduring standards for English Language were substantially taught. The first GVC survey was completed by the teachers in January and the second was completed in May. Arts and Math for TK-12th grade students. Sanger Unified teachers completed a survey to determine the enduring standards that

### Access to Devices and Connectivity:

provided those hotspots to any household that requested. We provided connectivity to over 1,000 students. connectivity from home and identified households that needed additional support. The district purchased mobile hotspots and at home and we just needed to shift to the virtual platform. In terms of connectivity, our staff conducted an outreach to determine Sanger Unified is a one to one iPad district for all of our TK-12th grade students and has been over the last five years. However, we have only sent home the iPads in the past for 7-12th grade students. As a result, 100% of our students had access to an iPad to use

#### Pupil Participation and Progress:

starting in March of 2021. also allowed for some students to remain on distance learning if requested. The 7-12th grade students returned to a hybrid setting district sites and grade levels. Sanger Unified's TK-6 students returned to a hybrid am/pm in-person setting in November of 2020 and and investigative of the barriers than punitive. The engagement and participation rates of the students remained high throughout the basis. In addition, sites enhanced their Multi-Tiered Systems of Supports (MTSS) that has been in place in the district over the last ten Sanger Unified provided guidance to school sites to develop student engagement logs to monitor student participation on a daily the teacher, parent meetings, home visits and a modified School Attendance Review Board (SARB) process that was more supportive years to include a tiered system of support for student engagement in the virtual instruction setting. The support included outreach by

### Distance Learning Professional Development:

development for teachers and administrators was modeled from the Distance Learning Playbook (Fisher and Frey, 2020) environment. The C and I staff also provided site level and grade level support on an as needed basis. The support and professional through the Guaranteed and Viable Instruction (GVI). The GVI was modified to extend the learnings to the virtual instruction teachers and support staff. The approach was layered on the existing Guaranteed and Viable Curriculum provided to all students and The Sanger Unified Curriculum and Instruction department provided professional learning support for all the grade level certified

#### Staff Roles and Responsibilities:

custodians, nurses, teachers and administrators followed appropriate guidelines to enhance the safety environment during the staff to ensure the working environment was clean, safe and monitored diligently. All employees from bus drivers, food workers ensure the safety of our staff and students. Many different adjustments and protocols were set in motion by the entire Sanger Unified to in-person instruction pandemic. The enhanced team effort for the safety environment allowed for the early return and high level of interest of our students In addition to the changes in teaching pedagogy to the virtual setting, the greatest adjustment and enhancement that occurred was to

### Support for Pupils with Unique Needs

virtual setting. IEP meetings for parents were conducted virtually and the appropriate instructional support minutes were provided to our students. The high level of student learning and teacher support for our students with disabilities continued to be strong The Pupil Services Department continued to provide high quality instruction and support to our students despite the many barriers of a

#### Pupil Learning Loss

### Actions Related to the Pupil Learning Loss

This action increases the level of support to close the opportunity and achievement gap by providing equitable resources to these student groups.	All students take the i-Ready Diagnostic Assessment. This assessment will be taken three times a year to identify what students strengths and areas needing support are. It will also measure progress over the year. Teachers will utilize the data to go through our barrier-based backwards mapping. All students will have access to individualized instruction via i-Ready mypath to provide targeted support.	To best support our English learner, homeless, foster youth, and students with disabilities, who may be at greater risk of learning loss due to the COVID-19 pandemic, SUSD is committed to diagnostic assessment to better serve our students during Distance Learning.	Description
		\$210,000	Total Budgeted Funds
		210,000	Estimated Actual Expenditures
		N <sub>o</sub>	Contributing

A description of any substantive differences between the planned actions and/or budgeted expenditures for addressing pupil learning loss and what was implemented and/or expended on the actions.

There was not a substantial difference between the budgeted and estimated actual expenses related to student learning loss

### Analysis of Pupil Learning Loss

address Pupil Learning Loss to date. A description of the successes and challenges in addressing Pupil Learning Loss in the 2020-21 school year and an analysis of the effectiveness of the efforts to

enabled sites to pinpoint student growth and mastery of the California standards. The diagnostic assessments were complete in Sanger Unified implemented a new district-wide effort to limit the student learning loss this year. The use of iReady diagnostic system myPath software. In addition, the teacher professional learning communities (PLCs) at each site monitored the instructional loss due September, January and May. Teachers used the diagnostic assessments to target support in the classroom and through the iReady

to the limited time from distance learning or hybrid learning models. The PLCs identified the degree of implementation of district identified Guaranteed and Viable Curriculum for the school year by each grade.

# Analysis of Mental Health and Social and Emotional Well-Being

A description of the successes and challenges in monitoring and supporting mental health and social and emotional well-being in the 2020-21 school year

support for all grade levels within the framework of routines, relationships and resiliency. Sanger Unified has continued to have success enhancing and expanding our continuum of SEL supports for students and staff in Tiers 1, 2, and 3. Due to the COVID-19 school shut down we created and trained all staff on a virtual toolkit of resources for SEL

evaluation of PBIS strategies for all schools using the rubric from the California PBIS coalition and found that the majority of schools endorsements for student-teacher connections for all grade levels that participated in the survey. Finally Sanger completed a program administered the Panorama survey to students in Fall 2020 and in Spring 2021 and showed significant improvements in student expand AHA! as a student connections program at all our elementary schools and our middle school for grades 4 through 8. Sanger met criteria for Platinum status. learning at WAMS, and a weekly digital "We Care" survey to all students attending Sanger High School. We have also continued to Tier 1 expansions have included a pilot program for Positivity Project at two elementary schools, daily SEL blocks during virtual

growth for student support. developed based on the student needs identified through the Panorama survey results at some sites. This is a continued area of by counselors for topic-specific areas and student progress has been monitored using pre/post surveys. In addition, SAP groups were increase student engagement and work completion. Finally, Student Assistant Program (SAP) groups have continued to be provided learning. Sanger Unified has also continued utilizing student advocates and Restorative Justice practices in secondary schools to Tier 2 services have continued and been enhanced by co-taught Second Step lessons with teachers and counselors during in-person

robust method for completing and reports suicide assessments that take place across the district. county-based mental health provider. Sanger completed ASIST training for staff, including student advocates, and continue to have a psychologists at all elementary schools in the district. In addition, individual counseling and outside referrals to All 4 Youth as a Tier 3 services have expanded to include additional staff support groups through CARE team and for student support due to additiona

employees that may be struggling with stress and anxiety during this time. about any changes that were made to health and safety guidelines and about Employee Assistance Program services available to all that affect students and staff. Finally, through district leadership, including Human Resources, information was provided to employees in Adverse Childhood Experiences (ACEs), mindfulness, and verbal de-escalation. ACEs and mindfulness were discussed as topics SEL tools and techniques available through the SEL virtual toolkit. We also trained all staff on methods for including Beyond School Staff SEL support has consisted of Mindfulness videos produced by the CARE team, as well as professional development related to Connections in the daily or weekly schedule for students receiving in-person or virtual services. Secondary staff also received training

# **Analysis of Pupil and Family Engagement and Outreach**

A description of the successes and challenges in implementing pupil and family engagement and outreach in the 2020-21 school year.

Successes and Challenges

weekly updates as schools planned to re-open in the early part of Fall. Powerschool, social media platforms, and newsletter to send vital messages and information. Our district superintendent delivered The success of our Distance Learning format was the amount of outreach done by the district and sites. Each site utilized Remind,

Site leaders and staff did a great job of establishing relationships with families via consistent communication. The foundation set by teachers, allowed for sites to be creative in selecting the small pods for interventions prior to re opening.

assistance in trouble shooting technology help were available. Students who needed mental health services received virtually SARB panel working with sites to provide additional services to families and students was key. Parents who needed additional family resource centers. Families that needed additional help with students in academics were assigned to intervention pods and or recieved tutoring within our

specify trends that could be addressed by our resources population were considered chronically truant by missing 10% or more for unexcused absences. SUSD closely monitored reasons to One of the challenges of distance learning was the amount of students who were chronically truant. Nearly 8% of our student The biggest success had to be our district's ability to maintain a 96% attendance rate for the district during distance learning

#### Pupil Engagement and Outreach

component in assisting families. Both centers are located near Jefferson elementary and Wilson Elementary. The FRC helps with importance of daily attendance and healthy living habits. We partnered with Food-4-Thought to provide families with fruit boxes and SARB panel is anchored by its participants that include: principals, counselors, psychologists, resource officers, probation officers support outreach. CWA generated flyers that were posted in our district newsletter, assisted with home visits to ensure connectivity, aimed at providing information in many outputs to ensure that parents, students, and our community are well informed about all the During the distance learning format, Sanger Unified School District strived to stay in touch with students and parents. The goal was resources, and mental health. connecting families to outside resources or agencies for help with rehabilitation, physical health, living assistance, community presentation was given to inform parents about school avoidance barriers. Our Family Resource Centers (FRC) is also a key foster/homeless liaison, and community partners. This group helped create a Saturday workshop designed to help educate the partnered with Family Resource Center, and utilized our Student Attendance Review Board (SARB) to help conquer barriers Child Welfare and Attendance (CWA) department monitored attendance from the beginning and partnered with the sites to help happenings at the sites and within the district. We utilized programs such as Remind, Powerschool, and social media outlets. The

virtual and covered topics such as: parenting skills, behavior management skills, and home/school communication. Our Child Nutrition or other accommodations to help get to the barrier that was blocking students from engaging in their learning. Officers helped deliver our sites all collaborated to help families connect to school. Through all the home visits, we connected families with MiFi's, iPads, and Department has set up lunch pick up spots at various locations around SUSD to provide meals for students since March 2020 In addition to various engagement and outreach programs with our CARE teams to provide various workshops. Workshops were new technology or even helped with transportation at times for students who qualified for small pods of interventions. Our Truancy Intervention Probation officer, Sanger Police Department Resource Officers, SUSD District Campus Safety Officer, and

#### Tiered reengagement strategies

instruction and asynchronous assignments. for all students. Sanger Unified teachers will provide at least the minimum instructional minutes through both daily live synchronous In the distance learning format, Sanger Unified teachers will continue to provide an environment of high quality instruction and learning

support and promote student access and learning and re-engage the students. turned into the site leaders. The synchronous and asynchronous participation of the students will be monitored by the site leaders to each student. Weekly engagement records of the attendance and participation of the students will be completed by the teachers and In this distance learning format, teachers will take "attendance" based on the daily live interaction of the synchronous lessons with

create a connection to our SUSD resources. This first initial process begins after students miss 3 days and or 18 period absences outreach, social media platforms, and periodic outreach by the district superintendent. In addition, sites verify contact information to socio-emotionally, and technology support. The outreach occurs through district and site newsletters, district and site Remind expectations of the staff, students and parents, the schedules for student engagement, and the support opportunities academically, to promote a culture of attendance. SUSD provides district wide outreach summarizing the elements of SUSD distance learning, the The first tier of the re-engagement plan involves the communication from Sanger Unified to the students and parents to engage them Attendance (A2A) website for analyzing trends to provide intervention and support to grade levels, teachers, and individual students The site level Multi-Tiered Systems of Support teams will monitor the school-wide data from our Tableau Server and Attention to

coaching to parents and students site intervention systems such as: daily check ins, intervention time, mandatory small pods intervention groups, and or technology SARB 2 letters that are sent to parents are created via A2A. Site MTSS teams support students and families with resources and or student attendance and participation data to identify the need for academic, behavioral, or socio-emotional support. SARB 1 and or elementary schools and period absences for secondary schools. Site and district level Multi-tiered Systems of Support teams analyze Powerschool SIS system. Teachers will play an initial role in the analysis of student attendance for patterns of absenteeism and the Remind, Classdojo, etc. In addition, the attendance office will complete parent contact through Remind for daily absences for lack of participation and establish early awareness of student chronic absence. Teachers will provide outreach through phone calls, The second tier of re-engagement outreach is to Identify the barriers and type of disengagement by site and student within the

and for 5 x number of periods per day for the secondary schools. Following notification, the SARB 2 conference will occur at the site exhausted the resources of the school site. The SARB 1 notification will occur after 3+ daily truant events for elementary and for 3 x recommend the return of the student to in person instruction when feasible per county health orders The SARB panel's goal is to re engage students into learning and not to distribute punitive consequences. AS well as if possible secondary schools. Chronic absenteeism letters will occur after 10% of the school year is missed by the students via our A2A system. level. The SARB 3 notification will occur after 7+ daily truant events for elementary and for 7 x number of periods per day for the number of periods per day for the secondary schools. The SARB 2 notification will occur after 5+ daily truant events for elementary The third tier of re-engagement is the School Attendance and Review Board (SARB) process and serves students who have

engaging in instruction Efforts of the LEA in reaching out of pupils and guardians when pupils were not meeting compulsory education requirements or

behavior support, attendance support, and or socio-emotional support. Within each tier, teachers initiate the discovery of patterns Site MTSS teams collectively are responsible for aligning students to the appropriate intervention whether its academic support,

Site level MTSS teams report to the district in efforts to help support sites with additional services or focal areas of concerns needing levels of support for socio-emotional needs. Supervisor of CWA and district safety officer helps sites with home visits as well. providers help connect families to learning virtually. Counselors and psychologists help with home visits at times if students are Attendance clerks help verify contact information, part time intervention teachers help make phone calls, and curriculum support

#### **Analysis of School Nutrition**

A description of the successes and challenges in providing school nutrition in the 2020-21 school year

through a wagon meal service which facilitated meals as the students were exciting campuses while ensuring 6 feet social distance support a safe return of students through a hybrid learning model. Such service models allowed the provision of healthy meals access by providing meals at bus stop locations in the community. As the year progressed, meal service models were incorporated to Sanger USD school location. It was then expanded by collaboratively working with the Transportation Department to increase food Department started off the 20-21 school year with the delivery of meals through a "Grab N Go" curbside pick-up concept at every while continuously modifying meal service delivery methods to comply with all COVID 19 safety parameters. The Child Nutrition Sanger Unified School District has successfully prepared healthy food, adhere nutrition standards, navigate student food allergies

meals during these unprecedented times. and staff. As schools reopen fully, Sanger Unified School District will continue to ensure all children 18 under have access to healthy nutrition program waivers that facilitated navigating through such challenges. Despite the challenges identified, Sanger Unified School nutrition employees balance many roles and follow numerous federal, state and local regulations to ensure safe and healthy School District has provided over 1.2 million school meals to children 18 and under while maintaining a safe environment for children costs, staff shortages, and food supply and vendor chain disruptions. Sanger Unified School District participated in many school meals are available in schools. Certain challenges the department successfully navigated included increased food and operational

### Additional Actions and Plan Requirements

# Additional Actions to Implement the Learning Continuity Plan

Section
Description
Total Budgeted Funds
Estimated Actual Expenditures
Contributing

A description of any substantive differences between the planned actions and budgeted expenditures for the additional plan requirements and what was implemented and expended on the actions

No Additional Actions provided.

#### Overall Analysis

An explanation of how lessons learned from implementing in-person and distance learning programs in 2020-21 have informed the development of goals and actions in the 2021–24 LCAP.

supported and validated the need to continue, but refine the Goals and Actions of the LCAP increase in socio-emotional support was needed and will continue in the 2021-24 LCAP. Input from our stakeholders and survey district. The LCAP Goals and Actions supported the implementation of the Strategies and Initiatives and will continue in the 2021-24 Readiness. Although we altered some of the methods of instruction, the Strategies and Initiatives provided the direction for our Professional Development, Effective Instruction, Multi-Tiered Systems of Support, Balanced Literacy and College and Career The implementation of in-person and distance learning programs in 2020-21 were supported by the SUSD Strategies and Initiatives of LCAP. The increase in Health and Safety was complemented by the funding of the LCP for PPE, safety equipment, signage etc. The

An explanation of how pupil learning loss continues to be assessed and addressed in the 2021–24 LCAP, especially for pupils with unique needs

each grade level and determine if any instructional loss occurred to support the need for brief remediation and appropriate scaffolds determine the status of the students grade level proficiency. The PLCs have analyzed the student data and are developing plans for proficiency of the students through iReady, BAS, DIBELs and other assessments to determine next steps to English Language Learners. The Pupil Services Department have analyzed the implementation of IEPs as well as the grade level for acceleration. To address the unique needs each school site is creating an EL Needs assessment to address learning loss specific providing additional support. The PLCs at the school sites identified the implementation of the Guaranteed and Viable curriculum to The pupil learning loss has been assessed through multiple means. The iReady data provided three diagnostic assessments to

A description of any substantive differences between the description of the actions or services identified as contributing towards meeting the increased or improved services requirement and the actions or services implemented to meet the increased or improved services requirement.

Program, and Learning Loss substantive differences were provided in each section. All the Actions/Services on the LCAP were implemented with some limitations due to the safety protocols of COVID 19. Funds were used to support students, families and teachers through the distance learning process. The In-Person instruction, Distance Learning

# Overall Analysis of the 2019-20 LCAP and the 2020-21 Learning Continuity and Attendance Plan

A description of how the analysis and reflection on student outcomes in the 2019-20 LCAP and 2020-21 Learning Continuity and Attendance Plan have informed the development of the 21-22 through 23-24 LCAP.

- students and provided guidance for next steps. The actions included the following: Sanger Unified analyzed all the actions in the previous LCAP and determined the effectiveness of each action on unduplicated 1. How did what we learned about what worked and didn't work the past two years inform the LCAP Development
- 1.1: Balanced Literacy-District Pre-School
- Maintain with monitoring data of Action
- 1.2: College and Career Readiness-Career Technology Education, Program (VROP) Personnel Support, Advanced Placement Exams
- Maintain Action
- 1.3: Technology-Devices for 1:1 Program, Technology Site Support
- Maintain and Expand Action
- 1.4: Professional Learning-District Professional Learning Initiatives, Teacher Development and Retainment
- Maintain Action
- 1.5: Enrichment Opportunities-Summer School Enrichment, Visual and Performing Arts Support, Dual Language Enrichment Support
- Maintain and Expand Action
- 1.6: Parent and Family Engagement-Parent and Family Engagement Support, Parent Education Program Specialist
- Maintain and Expand Action
- 1.7: Additional Site Allocation- School Site Allocation
- Maintain with monitoring data of Action
- 2.1: Academic Intervention and Support-Additional site After School Program Support, Parent/Student Advocates
- Modify Action
- 2.2: Social-Emotional and Behavioral Support-Psychologist at each site, Homeless/Foster Liaison, Restorative Practices Personnel
- Maintain with monitoring data of Action and Expand
- 2.3: English Learner Support-EL Program Specialist, English Learner PD

Maintain with monitoring data of Action and Expand

- 3.1: Facilities, Safe School Environment
- Maintain with monitoring data of Action
- 3.2: Additional Transportation
- Maintain with monitoring data of Action
- 3.3: Class Size Reduction
- Maintain with monitoring data of Action
- 2. How did stakeholder input inform the LCAP development

trend data and progress monitoring, the following aspects of the LCAP were explored for adjustment: As a result of stakeholder input and the analysis of Hanover Research on the 20-21 LCAP Survey and Sanger Unified's analysis of

education parents and staff. The addition of a Parent Education Program Specialist will add the needed support system for outreach and Parent and Family Engagement will continue to provide classes in a variety of settings and will include topics recommended by

English Learner Support will include a English Learner Program Specialist that will serve all sites in the district. have fully implemented the guided reading program and have trained staff to continue to coach and support teachers in this area. Balanced Literacy will now only include District Pre-School. The Literacy Specialist Teachers will not be funded this year, as all sites

Actions to continue based on stakeholder input and supporting documents to ensure effectiveness include:

Goal 1- Raise Student Achievement for All Students

Balanced Literacy: District Pre- School

College and Career Readiness: AP Exam, CTE VROP Personnel

Technology: Tech Support Specialist to Support One-on-One, Tech Devices 1:1 Program

Professional Learning: District Professional Learning Initiatives, Teacher Development

Enrichment Opportunities: Summer School Enrichment, Visual and Performing Arts, Dual Language Site Support

Additional Site Allocation: Will now include Intervention and Curriculum Support Providers and Site Professional Learning Parent Engagement: Parent and Family Engagement Support

Goal 2- Close the Achievement Gap Academic Intervention and Support: SHS/Sequoia/Quail Lake/WAMS After School Programs, Parent Student Advocates

Justice Personnel, Teacher for Center for Behavioral Support, 7 Para Educators Social, Emotional and Behavioral Support: Psychologist at each site; expansion of services, Homeless/Foster Liaison, Restorative

English Learner Support: English Learner Professional Development, English Learner Program Specialist

Goal 3- Ensure a Safe Environment

Facilities, Additional Transportation, Class Size Reduction

Actions supporting this focus are reflected in Goal 2 of the LCAP. Sanger Unified School District will continue to collaborate with There will be a continued focus on closing the achievement gap between all students, EL students and students with disabilities

stakeholders throughout the school year to explore and monitor the progress of implemented actions.

Stakeholders were supportive in maintaining the broad goals that captured specific actions intended to provide services to all students including English Learners, foster youth, low-income students, and students with exceptional needs

3. In what other ways have the past two years experiences informed the LCAP

continue to maintain, monitor and in some cases expand our current LCAP Actions The stakeholder input including the LCAP Survey, LCAP Guidance Committee and evidence from our Actions verified the need to

#### Instructions: Introduction

Attendance Plan must be completed as part of the development of the 2021-22 LCAP. In subsequent years, the Annual Update will be completed using the LCAP template and expenditure tables adopted by the State Board of Education. The Annual Update Template for the 2019-20 Local Control and Accountability Plan (LCAP) and the Annual Update for the 2020–21 Learning Continuity and

Education's (CDE's) Local Agency Systems Support Office by phone at 916-319-0809 or by email at <a href="Icff@cde.ca.gov">Icff@cde.ca.gov</a>. For additional questions or technical assistance related to the completion of the LCAP template, please contact the local COE, or the California Department of

### Instructions: Annual Update for the 2019–20 Local Control and Accountability Plan Year Annual Update

The planned goals, state and/or local priorities, expected outcomes, actions/services, and budgeted expenditures must be copied verbatim from the approved 2019-20 Local Control and Accountability Plan (LCAP). Minor typographical errors may be corrected. Duplicate the Goal, Annual Measurable Outcomes, Actions / Services and Analysis tables as needed.

#### Annual Measurable Outcomes

available. If an alternative metric was used to measure progress towards the goal, specify the metric used and the actual measurable outcome for that metric. the goal. If an actual measurable outcome is not available due to the impact of COVID-19 provide a brief explanation of why the actual measurable outcome is not For each goal in 2019-20, identify and review the actual measurable outcomes as compared to the expected annual measurable outcomes identified in 2019-20 for

#### Actions/Services

implement the actions/services. Identify the planned Actions/Services, the budgeted expenditures to implement these actions toward achieving the described goal and the actual expenditures to

Using available state and local data and input from parents, students, teachers, and other stakeholders, respond to the prompts as instructed

- If funds budgeted for Actions/Services that were not implemented were expended on other actions and services through the end of the school year, describe how the funds were used to support students, including low-income, English learner, or foster youth students, families, teachers and staff. This description may include a description of actions/services implemented to mitigate the impact of COVID-19 that were not part of the 2019-20 LCAP
- Describe the overall successes and challenges in implementing the actions/services. As part of the description, specify which actions/services were not implemented due to the impact of COVID-19, as applicable. To the extent practicable, LEAs are encouraged to include a description of the overall effectiveness of the actions/services to achieve the goal

# <u>Instructions: Annual Update for the 2020–21 Learning Continuity and Attendance Plan</u>

The action descriptions and budgeted expenditures must be copied verbatim from the 2020-21 Learning Continuity and Attendance Plan. Minor typographical

## Actions Related to In-Person Instructional Offerings

- expenditures to implement the actions. Add additional rows to the table as needed In the table, identify the planned actions and the budgeted expenditures to implement actions related to in-person instruction and the estimated actual
- and/or expended on the actions, as applicable. Describe any substantive differences between the planned actions and/or budgeted expenditures for in-person instruction and what was implemented

### Analysis of In-Person Instructional Offerings

students in 2020-21, please state as such. challenges experienced in implementing in-person instruction in the 2020-21 school year, as applicable. If in-person instruction was not provided to any Using available state and/or local data and feedback from stakeholders, including parents, students, teachers and staff, describe the successes and

## Actions Related to the Distance Learning Program

- actual expenditures to implement the actions. Add additional rows to the table as needed. In the table, identify the planned actions and the budgeted expenditures to implement actions related to the distance learning program and the estimated
- implemented and/or expended on the actions, as applicable. Describe any substantive differences between the planned actions and/or budgeted expenditures for the distance learning program and what was

### Analysis of the Distance Learning Program

- challenges experienced in implementing distance learning in the 2020-21 school year in each of the following areas, as applicable: Using available state and/or local data and feedback from stakeholders, including parents, students, teachers and staff, describe the successes and
- Continuity of Instruction,
- Access to Devices and Connectivity,
- Pupil Participation and Progress
- Distance Learning Professional Development,
- Staff Roles and Responsibilities, and
- 0 Supports for Pupils with Unique Needs, including English learners, pupils with exceptional needs served across the full continuum of placements pupils in foster care, and pupils who are experiencing homelessness

was not provided to any students in 2020-21, please state as such To the extent practicable, LEAs are encouraged to include an analysis of the effectiveness of the distance learning program to date. If distance learning

### Actions Related to Pupil Learning Loss

- actual expenditures to implement the actions. Add additional rows to the table as needed In the table, identify the planned actions and the budgeted expenditures to implement actions related to addressing pupil learning loss and the estimated
- Describe any substantive differences between the planned actions and/or budgeted expenditures for addressing pupil learning loss and what was implemented and/or expended on the actions, as applicable.

### Analysis of Pupil Learning Loss

challenges experienced in addressing Pupil Learning Loss in the 2020-21 school year, as applicable. To the extent practicable, include an analysis of the Using available state and/or local data and feedback from stakeholders, including parents, students, teachers and staff, describe the successes and

effectiveness of the efforts to address pupil learning loss, including for pupils who are English learners; low-income; foster youth; pupils with exceptional needs; and pupils who are experiencing homelessness, as applicable

# Analysis of Mental Health and Social and Emotional Well-Being

school year, as applicable. challenges experienced in monitoring and supporting Mental Health and Social and Emotional Well-Being of both pupils and staff during the 2020-21 Using available state and/or local data and feedback from stakeholders, including parents, students, teachers and staff, describe the successes and

## Analysis of Pupil and Family Engagement and Outreach

who were absent from distance learning and the efforts of the LEA in reaching out to pupils and their parents or guardians when pupils were not meeting challenges related to pupil engagement and outreach during the 2020-21 school year, including implementing tiered reengagement strategies for pupils compulsory education requirements or engaging in instruction, as applicable Using available state and/or local data and feedback from stakeholders, including parents, students, teachers and staff, describe the successes and

#### Analysis of School Nutrition

instruction or distance learning, as applicable. challenges experienced in providing nutritionally adequate meals for all pupils during the 2020-21 school year, whether participating in in-person Using available state and/or local data and feedback from stakeholders, including parents, students, teachers and staff, describe the successes and

# <u>Analysis of Additional Actions to Implement the Learning Continuity Plan</u>

- implement the actions, as applicable. Add additional rows to the table as needed In the table, identify the section, the planned actions and the budgeted expenditures for the additional actions and the estimated actual expenditures to
- Describe any substantive differences between the planned actions and/or budgeted expenditures for the additional actions to implement the learning continuity plan and what was implemented and/or expended on the actions, as applicable

# Overall Analysis of the 2020-21 Learning Continuity and Attendance Plan

The Overall Analysis prompts are to be responded to only once, following an analysis of the Learning Continuity and Attendance Plan

- Provide an explanation of how the lessons learned from implementing in-person and distance learning programs in 2020-21 have informed the development of goals and actions in the 2021–24 LCAP.
- As part of this analysis, LEAs are encouraged to consider how their ongoing response to the COVID-19 pandemic has informed the development and social-emotional well-being and engaging pupils and families of goals and actions in the 2021–24 LCAP, such as health and safety considerations, distance learning, monitoring and supporting mental health
- who are experiencing homelessness). (including low income students, English learners, pupils with disabilities served across the full continuum of placements, pupils in foster care, and pupils Provide an explanation of how pupil learning loss continues to be assessed and addressed in the 2021–24 LCAP, especially for pupils with unique needs
- as contributing towards meeting the increased or improved services requirement within the In-Person Instruction, Distance Learning Program, Learning Describe any substantive differences between the actions and/or services identified as contributing towards meeting the increased or improved services meet the increased or improved services requirement. If the LEA has provided a description of substantive differences to actions and/or services identified requirement, pursuant to California Code of Regulations, Title 5 (5 CCR) Section 15496, and the actions and/or services that the LEA implemented to Loss, or Additional Actions sections of the Annual Update the LEA is not required to include those descriptions as part of this description.

# Overall Analysis of the 2019-20 LCAP and the 2020-21 Learning Continuity and Attendance Plan

Attendance Plan. The Overall Analysis prompt is to be responded to only once, following the analysis of both the 2019-20 LCAP and the 2020-21 Learning Continuity and

Describe how the analysis and reflection related to student outcomes in the 2019-20 LCAP and 2020-21 Learning Continuity and Attendance Plan have informed the development of the 21-22 through 23-24 LCAP, as applicable.

California Department of Education January 2021

# Annual Update for the 2019–20 Local Control and Accountability Plan Year Expenditure Summary

Total Expenditures by Funding Sour	ource	
Funding Source	2019-20 Annual Update Budgeted	2019-20 Annual Update Actual
All Funding Sources	111,838,524.00	119,110,560.00
	0.00	0.00
Base	89,690,000.00	96,371,166.34
Local Supplemental/Concentration	22,148,524.00	22,739,393.66

<sup>\*</sup> Totals based on expenditure amounts in goal and annual update sections.

Total Expenditures by Object Type	סֿ	
Object Type	2019-20 Annual Update Budgeted	2019-20 Annual Update Actual
All Expenditure Types	111,838,524.00	119,110,560.00
0000: Unrestricted	89,690,000.00	96,371,166.34
1000-1999: Certificated Personnel Salaries	12,561,551.00	12,290,779.51
2000-2999: Classified Personnel Salaries	5,870,200.00	4,754,483.07
4000-4999: Books And Supplies	1,608,711.00	603,866.91
5000-5999: Services And Other Operating Expenditures	1,508,062.00	1,129,831.63
6000-6999: Capital Outlay	600,000.00	3,268,912.65
7000-7439: Other Outgo	0.00	691,519.89
Not Applicable	0.00	0.00
	0.00	0.00
	0.00	0.00

<sup>\*</sup> Totals based on expenditure amounts in goal and annual update sections.

	Total Expenditures by Object Type and Funding Source	g Source	
Object Type	Funding Source	2019-20 Annual Update Budgeted	2019-20 Annual Update Actual
All Expenditure Types	All Funding Sources	111,838,524.00	119,110,560.00
0000: Unrestricted	Base	89,690,000.00	96,371,166.34
1000-1999: Certificated Personnel Salaries	Local Supplemental/Concentration	12,561,551.00	12,290,779.51
2000-2999: Classified Personnel Salaries	Local Supplemental/Concentration	5,870,200.00	4,754,483.07
4000-4999: Books And Supplies	Local Supplemental/Concentration	1,608,711.00	603,866.91
5000-5999: Services And Other Operating Expenditures	Local Supplemental/Concentration	1,508,062.00	1,129,831.63
6000-6999: Capital Outlay	Local Supplemental/Concentration	600,000.00	3,268,912.65
7000-7439: Other Outgo	Local Supplemental/Concentration	0.00	691,519.89
Not Applicable		0.00	0.00
		0.00	0.00
		0.00	0.00
		0.00	0.00
		0.00	0.00

<sup>\*</sup> Totals based on expenditure amounts in goal and annual update sections.

Goal 3	Goal 2	Goal 1	Goal	
2,630,000.00	4,595,500.00	104,613,024.00	Total Expenditures by Goal 2019-20 Annual Update Budgeted	
5,220,641.55	3,964,188.12	109,925,730.33	2019-20 Annual Update Actual	

<sup>\*</sup> Totals based on expenditure amounts in goal and annual update sections.

# Annual Update for the 2020–21 Learning Continuity and Attendance Plan Expenditure Summary

Total Exp	Total Expenditures by Offering/Program	
Offering/Program	2020-21 Budgeted	2020-21 Actual
In-Person Instructional Offerings	\$410,000.00	\$1,194,000.00
Distance Learning Program	\$4,198,000.00	\$4,860,300.00
Pupil Learning Loss	\$210,000.00	\$210,000.00
Additional Actions and Plan Requirements		
All Expenditures in Learning Continuity and Attendance Plan	\$4,818,000.00	\$6,264,300.00

Expenditures by Offering/Program	Expenditures by Offering/Program (Not Contributing to Increased/Improved requirement	equirement)
Offering/Program	2020-21 Budgeted	2020-21 Actual
In-Person Instructional Offerings	\$410,000.00	\$1,194,000.00
Distance Learning Program	\$4,198,000.00	\$4,860,300.00
Pupil Learning Loss	\$210,000.00	\$210,000.00
Additional Actions and Plan Requirements		
All Expenditures in Learning Continuity and Attendance Plan	\$4,818,000.00	\$6,264,300.00

Expenditures by Offering/Progr	Expenditures by Offering/Program (Contributing to Increased/Improved requirement)	quirement)
Offering/Program	2020-21 Budgeted	2020-21 Actual
In-Person Instructional Offerings		
Distance Learning Program		
Pupil Learning Loss		
Additional Actions and Plan Requirements	0	0
All Expenditures in Learning Continuity and Attendance Plan		

# Local Control Accountability Plan

The instructions for completing the Local Control and Accountability Plan (LCAP) follow the template.

Sanger Unified School District Adela Madrigal Jones Superintendent	Local Educational Agency (LEA) Name Contact Name and Title
adela_jones@sangerusd.net (559) 524-6521	e Email and Phone

### **Plan Summary [2021-22]**

### General Information

A description of the LEA, its schools, and its students

population living below the poverty line. as White and 2.9% Asian (July 2019 US Census Quick Facts). The median income for a household in the city was \$48,929 and 26.7% of the Sanger is a rural, agriculturally based community with a population of 25,339. Of the total population, 83% are identified as Hispanic, 12.4 % Sanger is located in the heart of the Central Valley, approximately 12 miles southeast of the City of Fresno, in Fresno County. The city of

schools currently number 12,641 students. Of Sanger Unified students, 68% (8,589 students) of our students qualify for Free and Reduced Attendance rate, a rate we continually strive to improve. Lunch, and 14% (1,788 students) are English Language learners. Despite the challenges our children face, Sanger has an 84% Daily Centerville, Del Rey, Fairmont, Lone Star, Tivy Valley and portions of the Sunnyside area of metropolitan Fresno. Attendance in the District's square miles and serves a population of 56,614. Within the boundaries of Sanger Unified are the city of Sanger and the communities of Sanger Unified has twenty schools, including three charter schools, a community day school, and an adult school. The district covers 180

successful and achieve their dreams." Our district is centered on the educational practices that focus all efforts on three goals: Our district operates on the vision that "All students will have the options to demonstrate what they learn and the opportunities to be

- 1. Raise the achievement of ALL students
- Close the achievement gap
   Ensure a safe environment

We push to achieve those goals through the following Strategies and Initiatives:

#### Strategies

- 1. Professional Learning Communities
- 2. Effective Instruction
- Multi-Tiered Systems of Support

Initiatives

- Balanced Literacy
- 2. College and Career Readiness

Unified: Sanger Unified's success continues to be built on foundational Beliefs that have been consistent and are pervasive in the culture of Sanger

Hope is not a strategy

Don't blame the kids

It's about learning

Every child can and must learn

### Reflections: Successes

A description of successes and/or progress based on a review of the California School Dashboard (Dashboard) and local data.

decreased in Suspension Dashboard. of specific schools, 13 out of 17 schools increased in the ELA Dashboard, 13 out of 17 increased in Math Dashboard, 5 out of 20 schools disadvantaged student group increased in both ELA and Math Dashboards. The Hispanic student group increased in ELA and Math. In terms Mathematics Dashboard. The English Learner student group increased in English Language Arts Dashboard. The socioeconomically well as Student Groups. In terms of progress, the All student group increased in both the English Language Arts Dashboard and the Mathematics, Chronic Absenteeism, College and Career, Graduation Rate and Suspension Rate. We examined the data for all students as Sanger Unified focused on the analysis of the most recent release of the California Dashboards for English Language Arts,

### Reflections: Identified Need

A description of any areas that need significant improvement based on a review of Dashboard and local data, including any areas of low performance and significant performance gaps among student groups on Dashboard indicators, and any steps taken to address those areas.

groups. For Chronic Absenteeism, the All group was at the Green level with a rate of 6.4% and the Homeless group was at the Red level with Sanger Unified performed at an Orange level in English Language Arts and Math on the overall for the All student group. The English Absenteeism and Graduation showed a discrepancy of two or more performance levels between the All students and targeted student level was also the result of a minimal increase (1.5) in the average distance from the standard. In addition, the indicators of Chronic Language Arts performance level was due to a minimal increase (1.1) in the average distance from the standard and the Math performance

rate of 21.3%. For Graduation, the All group was at the Blue level with a rate of 96.6% and the White student group at the Yellow level with rate of 92.3%

#### Plan of Action

our student data, by setting clear goals as Implement Universal Design for Learning- designed to provide access to all learners especially those on the margins as indicated in

identified by the standards while providing students options and choice

- Continue to focus on Academic Discourse in student discussion and lesson design, expand teacher and leadership capacity in implementing and monitoring Academic Discourse
- Teachers continue to use and refine Effective instruction to improve student achievement
- Professional development for new teachers and referred to teachers which focuses on best practices and effective instruction
- Professional Learning Communities utilize high leverage team actions to address instructional practices that analyze a unit (before after and during) to improve student achievement
- Multi Tiered Systems of Support (MTSS) improvement cycle process will be used for continual and consistent analysis and progress monitoring of student performance data
- Supported MTSS improvement cycle process for targeted schools and/or student groups
- Differentiated supports will be provided to schools based on identified areas of need
- Include special education teachers in training aimed at unpacking standards and determination of essential standards
- RTI implemented with fidelity and utilizing a model that does not pull a student from core content to offer support
- Modeled instruction by District Instructional Specialist (DIS) and Curriculum Support Provider (CSP)
- Lesson study opportunities at sites
- Math walks with DISs, administration, and CSPs supporting high quality math instruction using mathematical practices
- Maximize time in general education classroom accessing core instruction through expansion of co-teaching and other embedded models of support.
- Continued Professional Development on Designated (ELD) topics to build capacity of administration, coaches (e.g., EL Site Contacts), and teachers which will improve

effectiveness of site ELD implementation.

- Push in extra support with DIS on a regular basis to support sites on how to utilize ELD resources available in Sanger Learns
- Refocus teachers on using Language Matrices aligned to ELD and CA standards for Speaking and Listening
- Peer observations/instructional rounds to observe ELD strategies and academic discourse
- Differentiated supports will be provided to schools based on identified areas of need
- Increase support in core content areas for Special Education Students

#### **LCAP Highlights**

A brief overview of the LCAP, including any key features that should be emphasized

Sanger Unified has maintained a clear and articulate focus on the goals of the district. The goals were established prior to the development of our first LCAP and have been the driving force behind the clarity of leadership and stability from the SUSD school board, Superintendent, principals, teachers and classified staff. The three goals that guide our decision making process include the following:

- 1. Raise the Achievement of ALL Students
- Close the Achievement Gap
- 3. Ensure a Safe Environment

Unified strategies (Professional Learning Communities, Effective Instruction and Multi-tiered Systems of Support) and the Sanger Unified Sanger Unified leadership analyzed multiple measures of data including; the California Dashboards, the required LCAP metrics and other initiatives (Balanced Literacy and College and Career Readiness). local measures at the district and site levels to determine student achievement. In addition, we focused on the implementation of our Sanger

Through the analysis we have determined to focus on the following actions

College and Career Readiness Skills

Academic Intervention and Support

Social-Emotional and Behavioral Support

**Enrichment Arts and Science** 

Professional Learning

Technology

Additional School Site Allocation

Early Literacy

Class Size Reduction

Facilities

Additional Transportation

data and progress monitoring, the following aspects of the LCAP were explored for adjustment: As a result of stakeholder input and the analysis of Hanover Research on the 20-21 LCAP Survey and Sanger Unified's analysis of trend

fully implemented the guided reading program and have trained staff to continue to coach and support teachers in this area Balanced Literacy will now only include District Pre-School. The Literacy Specialist Teachers will not be funded this year, as all sites have staff. The addition of a Parent Education Program Specialist will add the needed support system for outreach and education Parent and Family Engagement will continue to provide classes in a variety of settings and will include topics recommended by parents and

English Learner Support will include a English Learner Program Specialist that will serve all sites in the district.

and Performing Arts, Transportation and safety of Facilities as another top recommendation. Actions also high on the list this year include: Class Size Reduction, Enrichment Arts and Science, Visual include: Social Emotional Support, Academic Intervention and College and Career. Support Systems and Education for families is emerging including English Learners, foster youth, low-income students, and students with exceptional needs. The top 3 priorities of stakeholders Stakeholders were supportive in maintaining the broad goals that captured specific actions intended to provide services to all students

Actions to continue based on stakeholder input and supporting documents to ensure effectiveness include

Goal 1- Raise Student Achievement for All Students

Balanced Literacy: District Pre- School

College and Career Readiness: AP Exam, CTE VROP Personnel

Technology: Tech Support Specialist to Support One-on-One, Tech Devices 1:1 Program

Professional Learning: District Professional Learning Initiatives, Teacher Development Enrichment Opportunities: Summer School Enrichment, Visual and Performing Arts, Dual Language Site Support

Parent Engagement: Parent and Family Engagement Support

Additional Site Allocation: Will now include Intervention and Curriculum Support Providers and Site Professional Learning

Goal 2- Close the Achievement Gap

Academic Intervention and Support: SHS/Sequoia/Quail Lake/WAMS After School Programs, Parent Student Advocates

Social, Emotional and Behavioral Support: Psychologist at each site; expansion of services, Homeless/Foster Liaison, Restorative Justice

Personnel, Teacher for Center for Behavioral Support, 7 Para Educators

English Learner Support: English Learner Professional Development, English Learner Program Specialist

Goal 3- Ensure a Safe Environment

Facilities, Additional Transportation, Class Size Reduction

There will be a continued focus on closing the achievement gap between all students, EL students and students with disabilities. Actions supporting this focus are reflected in Goal 2.

of implemented actions Sanger Unified School District will continue to collaborate with stakeholders throughout the school year to explore and monitor the progress

# Comprehensive Support and Improvement

An LEA with a school or schools eligible for comprehensive support and improvement must respond to the following prompts

### Schools Identified

A list of the schools in the LEA that are eligible for comprehensive support and improvement.

Sanger Community Day School

# Support for Identified Schools

A description of how the LEA has or will support its eligible schools in developing comprehensive support and improvement plans

opportunities to be successful and achieve their dreams." Our district is centered on the educational practices that focus all efforts on three Sanger Unified School District operates on the vision that "All students will have the options to demonstrate what they learn and the

goals: 1) Raise the achievement of ALL students, 2) Close the achievement gap, and 3) Ensure a safe environment. These three goals have been established over the last 15 years and continue to provide guidance for all schools. We push to achieve those goals through the child can and must learn. consistent and are pervasive in the culture of Sanger Unified: Hope is not a strategy, Don't blame the kids, It's about learning, and Every Literacy, and College and Career Readiness. Sanger Unified's success continues to be built on foundational Beliefs that have been following Strategies and Initiatives: Professional Learning Communities, Effective Instruction, Multi-Tiered Systems of Support, Balanced

students in preparation toward our comprehensive high schools (middle school students) and progressing toward graduation (high school safety officer, one noon aide, one part time custodian, and one district food service personnel. one part-time school psychologist. CDS' support staff consists of: one full time office manager, one part time clerical assistance, one campus intervention teachers, one part-time Resource Specialist (RSP) teacher, one full time Students Assistance Program (SAP) counselor, and students in grades 7-10. CDS certificated staff consists of a principal, four full-time teachers for core curriculum areas, two part-time students). The school is currently serving 37 students. During the 2019-2020 school year, CDS enrolled and served approximately 90 consistent and engaging learning environment that meets the individual needs of all students enrolled at CDS. Ultimately, CDS assists An average length of time of placement for students is one semester, depending on their rehabilitation plan. Our purpose is to create a provide them the options and opportunities their peers have to succeed. All students must eventually transfer to another school to graduate. services based on the offense. Our goal is to keep students in the district and maintain their understanding that our goal as a district is to stipulations on the rehabilitation contract. A student must maintain a 2.0 GPA, 97% attendance, no suspensions, counseling, and any other CDS for an expellable offense. If the student is granted a "second chance" at staying in Sanger Unified via CDS, he or she must follow the to a traditional school setting. Students are at risk of not graduating because of poor attendance, lack of credits, or serious behavior having difficulties in the following areas: behavioral issues, academic credit recovery, attendance issues, and/or having difficulty transitioning Sanger Community Day School (CDS) provides an alternative educational environment to students in grades 7th through 10th, who are Some of the students are on temporarily suspended expulsions. A suspended expulsion is granted when a student is placed at

Chronic Absenteeism, or English Learner dashboards on the state exams CDS only receives the color designation for the Suspension dashboard and not the English Language Arts, Mathematics majors and have taken a downward trend. A point to consider is that due to the low number of students that attend and grade levels tested offenses were at their highest in 2017/2018 but have declined in the last two years. Minors offenses appear to follow a similar pattern to students). As a result of meeting the CSI criteria for two years in a row, CDS was designated a CSI school. On local measures, Major students (12.2% - 9 of 74 students). In addition, the 2019 California Department of Education Dashboard showed Red levels for All Students ameliorate the issues. The committee was notified that CDS was identified as a CSI school during the 2018/2019 school-year due to its high committee. The purpose of the committee was to identify the practices which lead CDS to the CSI eligibility and search for practices to Upon the identification of the CSI status, Sanger Unified School District and Sanger Community Day School (CDS) developed a CSI (23.0% - 20 of 87), Socioeconomically Disadvantaged students (24.1% - 19 of 79 students), and Hispanic students (23.0% - 17 of 74 levels for All Students (12.9% - 11 of 85 students), Socioeconomically Disadvantaged students (14.3% - 11 of 77 students), and Hispanic rates of suspensions and meeting the criteria for a CSI school. The 2018 California Department of Education Dashboard showed Orange

Community Day school is the limited number of students and the relationship building culture of the staff. As the team analyzes data, they are The team met once per week to analyze the data and determine the best plan of action to address the issue at hand. The strength of the

able to discuss student by student rather than raw numbers and subgroup demographic only data. The team was composed of teachers, parents, office staff, support staff, school counselor, school administrator and a district supervisor. The team analyzed data from a variety of the Café Con Ponce meetings and School Site Council meetings. Stakeholders also completed annual parent surveys in the spring of each Principal Summit is delivered to the site, stakeholders, and district office personnel. In addition, stakeholders were able to provide input via principal develops a Principal's Summit that provides insight to the data and identifies school established goals to meet for the year. The minor/major data, restorative justice practices, counseling referrals, CDS Internal discipline logs, and the CDE data dashboard. Each year the Achievement (SPSA) plan, Comprehensive School Safety Plan (CSSP), Power-school, grades, attendance, Healthy Kids Surveys, by gathering and analyzing data from the current Western Association of Schools and Colleges (WASC) visit, School Plan for Student improvement began with the FCSS CSI collaborative team along with our SUSD/CDS CSI team. The team developed a needs assessment sources such as grades, absenteeism, rates, mental health referrals, and academic achievement. Furthermore, the process of continuous

CCR program at CDS increasing student self-efficacy, student engagement, and reducing the discipline and suspension rates would be by the expansion of the safe environment. Based on these data discussions, it was determined that the most effective approach to strengthening the school culture teachers reported that on those days, they had opportunities to strengthen their relationships with their students which led to a positive and Furthermore, the needs assessment yielded a decline in discipline referrals and suspensions on Wednesdays and on days which expanded learning beyond the classroom. Students participate in the College and Career Readiness (CCR) Program on Wednesdays. In addition,

The 5th outcome goal is to allow the student to develop a relationship with a possible employer once the student is of age continue to learn and engage in a safe manner. The 4th phase will allow students to engage in real life career activities i.e. learn in real time expose them to the environment. The 3rd phase will be the apprenticeship component. Students will be transported to the worksite choosing. The 1st phase will be the onsite career day. The 2nd phase will provide students opportunities to go directly to the work area basis, which students at CDS currently do not have. CDS will develop a multi-tier system to allow students to explore careers of their SUSD will continue to meet and evaluate MTSS data. Students at comprehensive high schools have a variety of career options on a daily careers they have chosen to explore. The goal is for CDS to continue to expand its college and career readiness options for our students. courses offers an off-site component. This phase of the course is designed to give students real-life exposure and experiences in the as Culinary Arts, Video Production, Culinary, Wood Working, Computer Programming, and Entrepreneurship. Each of the aforementioned Sanger Community Day School offers a CCR class one time per week. Students have the option of selecting from a variety of courses such

delivered daily along with the 2nd Step in the Leadership class. The 2nd step program appears more of a psycho-analytical (getting to the CDS will utilize the 7 Habits of Highly Effective Teens books, curriculum and activities along with the CCR program. These activities will be more relevant program to CDS students, we will implement a supplemental personal growth/goal setting curriculum. To achieve this goal, experiences for our students. The goal is to ensure the CCR Program is predictable and sustainable for years to come. In an effort to offer a turn will facilitate trips to those locales. With access to transportation, teachers will feel more confident to plan and organize such offsite weekly basis. Teachers will be responsible for connecting and developing relationships with community businesses and colleges, which in Readiness Component. Teachers and Counselors will have the responsibility of planning a variety of real-life experience expeditions on a In an effort to reduce the number of suspensions, CDS will have the ease and confidence to deliver a more robust College and Career root of the problem) approach. The 7 habits main focus is on a cognitive behavior approach (learning replacement behaviors). In other

professional careers. CDS will utilize the data to develop career options and opportunities of high interest for our students provided to every student at CDS. The data will serve to provide students with a guide as they progress throughout their educational and words, moving forward from here. These curriculums will be utilized daily during the Leadership class (1st period). A career inventory will be

provided to the site. We have not determined any resource inequities both budgetary and personnel for CDS relative to all the other SUSD requires small class sizes with appropriate support staff. An Area Administrator is assigned to CDS to ensure appropriate resources are teacher ratios to students are appropriate for a community day school setting. Sanger Unified recognizes the community day school setting are equal to all the other sites within the district. The Administrative staff, Counseling staff, Health staff, clerical, and safety officer, and Sanger Unified provides equal to or greater level of funding for Sanger Community Day School. The funding formulas for Title I and LCAP

the learning gap sites. The collaboration is not only within our site's staff, but outreaches to other sites and district instructional specialists to assist in bridging continue to look at curriculum, strategies, and rigor to develop scaffolds that can help students achieve upon returning to their comprehensive at refining our curriculum to match that to our parent schools: Washington Academic Middle School and Sanger High School. CDS PLCs Common Core State Standards (CCSS) and California Assessment of Student Performance and Progress (CAASPP) have shifted us to look PLC collaborates to design curriculum and instruction to meet the needs of all learners with strong first time lessons. The changes to SUSD Guaranteed and Viable Curriculum. The work for improving strategies is due to our staff's approach in Professional Learning CDS staff prides itself on their instructional practices that are always improving and engaging students in learning with the goal of providing Community (PLCs). Our PLC is special because it contains all disciplines rather than traditional PLCs that are designed by grade level. The

# Monitoring and Evaluating Effectiveness

A description of how the LEA will monitor and evaluate the plan to support student and school improvement

student knowledge of CCR initiatives at the beginning and end of the year or entry and exit if the student leaves mid-year compared to the other output data from the MTSS process described below. In addition, CDS plans to provide a pre-test and post-test of participation in CCR, engagement data provided by the teachers and reflection summaries of the student experience will be analyzed and appropriate. The implementation and impact of the CCR program will be added to the MTSS process. Additional data of student of the academic, behavioral, and socio-emotional data of all students, targeted student groups as well as individual student needs when the last 10 years. Currently the sites are expected to identify district and site level data each month and provide analysis by identifying trends the services are calibrated with the CSI plan. The MTSS process is used throughout the district and has been implemented and refined over The CSI stakeholders along with a SUSD supervisor will meet monthly to analyze Multi-Tiered Systems of Support (MTSS) data to ensure

discipline data, various types of PBIS data, D/F list data, SEL data, iReady data, NWEA data, Restorative practice data, students on-track site focused data as well as district data expectations. Examples of data includes reading scores in DIBELs and BAS, minor and major of improvement. The cycle of improvement not only includes the site level, but also the feedback loop includes leaders from other sites in our constant progress monitoring. The process ensures equity and access for all learners and expects the implementation of a continuous cycle The purpose of the SUSD MTSS process addresses the needs of students through screening data, researched based interventions, and Administrative Professional Learning Communities, and district leaders in the District MTSS team. The data analyzed varies and includes

data, seniors on-track data, Attendance and Engagement data, Chronic absenteeism data, classroom walkthrough data, English Learner Western Association of Schools and Colleges (WASC) plan, the principal's summit plan and district/school Local Control Local Control and practices data and college and career readiness data, attendance and engagement data, D/F and GPA data will be discussed in the MTSS Sanger Community Day school, the specific data related to minor/major discipline infractions, suspension and expulsion data, Restorative specific data, FAFSA completion data, A-G on track data, suspension and expulsion data, and college and career readiness data. For the Accountability Plan (LCAP) at Community Day School. meetings. In addition to the CSI plan, the MTSS data analysis supports the School Plan for Student Achievement (SPSA) plan, the site level

## Stakeholder Engagement

A summary of the stakeholder process and how the stakeholder engagement was considered before finalizing the LCAP

been clearly identified and articulated as the following: Stakeholder engagement for the LCAP followed the same communication structures in addition to specific presentation sessions focused on the LCFF and provided information to parents, administrators, teachers, and students. Throughout this process, the goals of the district have Sanger Unified School District has existing structures in place to disseminate information and seek input from parents, staff, and community.

- 1. Raise the Achievement of ALL Students
- 2. Close the Achievement Gap
- 3. Ensure a Safe Environment

Parent/School Staff/ Student/Community LCAP Stakeholder Survey

opportunities to respond to current LCAP services including Student Support Services, Multi-Tiered Systems of Support, College and Career Readiness, School Climate and Culture, Professional Development, Parent and Community Engagement and District Priorities. to survey parents, teachers/staff, students and community. Survey included a series screener questions, background questions, as well as As part of the planning process for updating our Local Control Accountability Plan (LCAP), Sanger Unified contracted with Hanover Research

as an open ended response with any additional thoughts related to community involvement in Sanger Unified Respondents were able to indicate how much they agree or disagree with statements, how satisfied they are with a variety of topics as well

Survey responses contained a statistically-appropriate sample of all stakeholder groups

A total of 4,120 responded to the online survey from February 2- February 12.

are on an Individualized Education Plan, 1% are Migrant and .2% are foster parents and 65% were none of the above Of the respondents, 27% qualify for free or reduced price meals, 7% indicated their children are English Learners, 4% indicated their children

survey is distributed in English, Spanish and Hmong the input is used improve services for students. The expected return rate is 85% for elementary sites and 75% for secondary sites. The In addition to the LCAP Survey, the District also provides a Parent Survey to all parents and every school. The survey goes out in March and

# LCAP Presentation/Discussion/Input sessions

Components of the communication include the following: Each site principal communicates the imporatance and intent of LCAP and encourages input from all stakeholders

#### Three District Goals

Goal 1: The District will provide a high quality system to raise the academic achievement of all students

- 1. Students provided sufficient access to standards aligned curricular materials as measured by local indicator self-reflection tool. (Priority 1)
- 2. Implementation of the CA state standards as measured by the state self-reflection tool. (Priority 2)

- (Priority 4) . CAASPP Student Average Distance from Level 3 in English Language Arts (ELA) for all students including applicable Student Groups
- 4. CAASPP Student Average Distance from Level 3 in Mathematics for all students including applicable Student Groups (Priority 4) 5. A-G Completion rates for all students including applicable Student Groups (Priority 4)
- 6. Career Tech Education Pathway Completion rate for all students including applicable Student Groups (Priority 4)
- 7. Advanced Placement pass rate for all students scoring 3 or higher including applicable Student Groups (Priority 4)
- students including applicable Student Groups. (Priority 4) 8. Early Assessment Program English Language Arts (ELA) pass rate for students meeting Conditionally Ready or higher status for all
- applicable Student Groups. (Priority 4) 9. Early Assessment Program Mathematics pass rate for students meeting Conditionally Ready or higher status for all students including
- 10. Student access to a broad course of study as measured by the analysis of school site master schedule (Priority 7)
- CDE Interim Comprehensive Assessments for English Language Arts (ELA) (Priority 8) 11. Other Pupil Outcome - Student Met or Exceeded rate on SUSD TK-2 District Progress Assessments in English Language Arts (ELA) and
- 12. Other Pupil Outcome Student Met or Exceeded rate on SUSD TK-2 District Progress Assessments in Mathematics and CDE Interim Comprehensive Assessments for Mathematics (Priority 8)

with a focus on narrowing the achievement gap for all subgroups. Goal 2: The District will provide a high quality educational system for all students focusing on high academic rigor with a Multi-Tiered System

- 13. English Learners making annual growth as measured by/ELPAC annual growth data (Priority 4)
- English Learner Reclassification rate (Priority 4)
- 15. Middle school dropout rates for all and applicable Student Groups (Priority 5)
- High school dropout rates for all and applicable Student Groups (Priority 5)
- 17. High school graduation rates for all and applicable Student Groups (Priority 5)
- 18. Locally defined Sanger Pledge/Central Valley Promise (Priority 8)

Goal 3: The District will operate with increasing efficacy and effectiveness in all areas of operation promoting a safe school environment.

- vacant teacher positions (Priority 1) 19. Properly Credentialed teachers as measured by Misassignments of teachers of English Learners, total teacher misassignments and
- 20. Facilities maintained above 95% as measured by the Facilities Inspection Tool (Priority 1)
- 21. Parent involvement through the local indicator tool (Priority 3)
- 22. Student attendance rates for all and applicable Student Groups (Priority 5)
- 23. Chronic absenteeism rates for all and applicable Student Groups (Priority 5)
- 24. Student suspension rates for all and applicable Student Groups (Priority 6)
- 25. Student expulsion rates for all and applicable Student Groups (Priority 6)
- School climate from locater indicator tool (Priority 6)

In addition to the school site communication, SUSD holds LCAP Stakeholder meetings/ input opportunities

# LCAP stakeholder Presentation/ Input:

February 2-12 Hanover LCAP Stakeholder Survey

March 23, April 15 SELPA Meeting- No input provided

April/May Sanger Unified Teachers Association Leadership- Certificated Bargaining Unit collection of responses

April/May Sanger Unified Classified Bargaining Unit collection of responses

April/May SHS/ WAMS Student Groups collection of responses

April/May Foster/ Homeless personal phone calls

April 15, 2021 Dolores Huerta Foundation Community Group

feedback to the district. February 2-12 - Teachers and staff were provided an opportunity during the school day to complete the LCAP survey which provided

Some completed the digital survey during staff meetings and others completed on their own time.

Community Stakeholders also provided feedback through an open ended survey. Stakeholders were given an opportunity to give input regarding LCAP Actions and Allocations

- 1. What services do you suggest Sanger Unified should continue?
- 2. What current services do you suggest Sanger Unified enhance or expand on?
- 3. What services do you suggest Sanger Unified provide that we are not currently providing?
- 4. Other suggestions and input

Goal, Actions, Services and Expenditures Committee. The feedback was one of the many different forms of communication to the district leadership teams to determine on going LCAP This information was compiled and shared with the district leadership, site leadership, the DELAC committee and the LCAP Guidance

Additional School Site Allocation LCAP Actions and Services

Early Literacy Technology

Academic Intervention and Support

Socio-Emotional and Behavioral Support

**English Learner Support** 

College and Career Readiness

Parent and Community Involvement

**Professional Development** 

**Enrichment in Arts and Science** 

Class Size Reduction

Library and Media Services

Transportation

Another avenue for communication and stakeholder input is the LCAP Guidance Committee

review annual progress on District goals, and 4) review other stakeholder input. The role of the LCAP Guidance Committee is to: 1) Advise on LCAP Budget allocation, 2) share information with community members, 3)

plan that authentically reflects the diverse interests of the community. Through facilitated meetings, the LCAP Guidance Committee members provide important feedback that helps SUSD to shape the LCAP Composition: Ensure that parents of students in Sanger Unified, including LCFF target subgroups, make up a majority of the membership

The LCAP Guidance Committee includes 30 members

3 EL

15 Parents

8 SED

4 None of above

4 Students 2 Teachers

1 Other employee

2 Administrators

SUSD board member

Community member

Certificated and Classified Local Bargaining units members

#### Observers

Superintendent - Adela Jones

Assistant Superintendent Tim Lopez

LCAP Guidance Committee Calendar and Focus Area

August 26, 2020 Learning Continuity Plan review and comment

January 27, 2021 Intro, Norms, Purpose and LCFF/LCAP Overview, LCAP Past and Present, Metrics and Goals and Priorities

March 16 ,2021 Student Achievement, Dashboard, EL Services, Stakeholder Input

Overview of Goals, Actions, Services and Expenditures, LCAP Survey Results

April 20, 2021 May 18, 2021 LCAP Writers small group discussions with committee, Budget Overview, Stakeholder Overview, Committee Input

June 15, 2021 @ 4pm District English Language Advisory Council review of LCAP Draft @ 6pm District Advisory Council Review of LCAP Draft

June 15, 2021

Curriculum and Instruction Cabinet Meetings- March- May 2021

LCAP survey and LCAP stakeholder feedback and developed recommendations Met with the curriculum and instruction department leaders and provided an opportunity for input. The team synthesized the input from the

Meetings and Opportunities to Provide additional input to LCAP Draft

teedback. May/June LCAP Guidance Committee meeting. Members will be given opportunities to review LCAP proposed allocations and provide

download and send to the district. In addition, the LCAP draft will be posted on May 24, 2021 on the district website for comment. An online form was made available to The Superintendent sent a letter to the DELAC/DAC and LCAP Guidance committees in response to specific questions June 15, 2021 LCAP Guidance Committee/DAC review of LCAP draft and provided opportunities for feedback. May 12, 2021 District English Learner Advisory Council to review LCAP draft and provided opportunities for feedback

June 8, 2021 - Public Hearing at Board Meeting

June 22, 2021 - Board Meeting adoption of Sanger Unified LCAP, Annual Update, Budget and Local Indicators

A summary of the feedback provided by specific stakeholder groups

LCAP Survey 20-21, 19-20, 18-19

social or emotional problems, makes them aware of resources that could help them with these needs, and teaches them how to get help for emotional support for students. Around 60 percent of students feel that their school provides resources for helping them when they have communication on social and emotional support services and the 18-19 survey suggested SUSD should provide improved social and existing support networks and to make resources more visible to parents and students. The 19-20 survey suggested increasing Stakeholders for 20-21 survey suggest SUSD provide additional resources and staff for social emotional learning and to further develop Two areas have emerged as a common trend in each of the last 3 years of the LCAP Survey. The first is Social Emotional Learning

students have the skills to succeed in the workforce or in college after graduation. was to emphasize skills development as part of its College and Career Readiness efforts. Less than two-thirds of staff members agree that preparation. The 19-20 survey suggested SUSD increase opportunities for Career and Technical Education. In 18-19 a top recommendation A recommendation from the 20-21 survey suggested SUSD work with students to ensure they are provided with adequate college and career The second action that emerged in the last 3 years of the LCAP Survey is a focus on College and Career and Career Technical Education.

of the parents and staff mentioned this as a top priority. 18-19, results suggested that SUSD should prioritize developing a system of resources and interventions for struggling students. Nearly half networks for families to support their children. In the 20-21 survey, intervention for struggling students was the number one key finding. In Two additional actions that emerged in the top 3 recommendations for 2 out of the 3 years include intervention for struggling students and

survey, a top recommendation was to provide parents more information on how to support students at home The second service that was in the top 3 recommendations for 2 out of 3 years was support systems and networks for families. In 20-21, it is recommended that SUSD further develop existing support networks and make resources more visible to families and students. In the 19-20

school facilities for safety, Rounding out top findings and/or recommendations include: Reduce Class size, eliminate programs that are not working and modernize

Overall Results by specific groups:

Students: College and Career, Social Emotional Support and Enrichment, Arts, and Science.

DELAC: Academic Intervention, Social Emotional Support, Enrichment, Arts, and Science, Visual and Performing Arts, Family Engagement Bargaining Units: Social Emotional Support, Class Size Reduction, Library, Visual and Performing Arts, Academic Intervention

Support Community: Social Emotional Support, Academic Intervention, College and Career, Academic Intervention, Transportation, English Learner

Common trends based on written responses for 20-21

What services to you suggest Sanger Unified should continue?

Intervention Teachers

Literacy Support

Reading Intervention

Social Emotional Support including Special Friends/Friendship Club

Class Size Reduction

Parent Classes/Engagement

Career Pathways

English Language Development

Curriculum and Staff to support English Language Development

Library services

LEAP Program (Academic as well as Enrichment)

PE and Music Teachers

Summer School

Student Advocates

Technology including apps

Professional Learning

Response to Intervention

Healthy Lunch

Accelerated Reader

Teacher Planning Days

New Social Studies Curriculum

Campus Monitors

Health Services

Pupil Services

What current services do you suggest Sanger Unified enhance or expand on?

Intervention

Reading Intervention Teachers

Early Literacy

Social Emotional Support

STEM Hands on classes: Wood Shop, Auto, Ag Mechanics, Home Economics Math Support English Language Learner Support/ Including PD Class size reduction Mental Health Support for Teachers Saturday Tutoring Enrichment for Math, Science and Social Studies Social Emotional Support for Students **Build Arts and Reading Programs** Programs to enhance healthy eating for families Outreach for Non English Speaking Families Aides for RSP teacher support Materials and supplies for school sites Special Education Services-Hire more teachers, psychologists and speech pathologist Professional Learning Field Trips Science Programs for anti-bullying Technology Smaller class size Welcoming Families GATE opportunities at all schools Phonics Curriculum Increase Professional Learning to include Innovation Aides for TK/ Kinder/ elementary classes Liaison to reach out and help parents learn about school programs Interventions What services do you suggest Sanger Unified provide that we are not currently providing? New electives Athletic Facilities After school tutoring Library Services Visual and Performing Arts including music teacher at all levels Family Support Systems Technology Support for Families Transportation- Possibly charge if students live within walking distance

Accelerated Reader/ iReady Curriculum, science kits

Hire more Social Emotional Support Staff Increase teacher planning days Use people already in special assignments to coach Other suggestions and input

The LCAP Guidance Committee ranked the actions in the following order:

Social Emotional Support Academic Intervention

College and Career

Class Size Reduction

English Learner Support

Literacy, Technology, Enrichment, Parent Engagement, Additional Site Allocation, Additional Transportation, Professional Learning

A description of the aspects of the LCAP that were influenced by specific stakeholder input

data and progress monitoring, the following aspects of the LCAP were explored for adjustment: As a result of stakeholder input and the analysis of Hanover Research on the 20-21 LCAP Survey and Sanger Unified's analysis of trend

fully implemented the guided reading program and have trained staff to continue to coach and support teachers in this area Balanced Literacy will now only include District Pre-School. The Literacy Specialist Teachers will not be funded this year, as all sites have staff. The addition of a Parent Education Program Specialist will add the needed support system for outreach and education Parent and Family Engagement will continue to provide classes in a variety of settings and will include topics recommended by parents and

English Learner Support will include a English Learner Program Specialist that will serve all sites in the district.

and Performing Arts, Transportation and safety of Facilities. as another top recommendation. Actions also high on the list this year include: Class Size Reduction, Enrichment Arts and Science, Visual include: Social Emotional Support, Academic Intervention and College and Career. Support Systems and Education for families is emerging including English Learners, foster youth, low-income students, and students with exceptional needs. The top 3 priorities of stakeholders Stakeholders were supportive in maintaining the broad goals that captured specific actions intended to provide services to all students

Actions to continue based on stakeholder input and supporting documents to ensure effectiveness include:

Goal 1- Raise Student Achievement for All Students

Balanced Literacy: District Pre- School

College and Career Readiness: AP Exam, CTE VROP Personnel

Technology: Tech Support Specialist to Support One-on-One, Tech Devices 1:1 Program

Professional Learning: District Professional Learning Initiatives, Teacher Development Enrichment Opportunities: Summer School Enrichment, Visual and Performing Arts, Dual Language Site Support

Parent Engagement: Parent and Family Engagement Support

Additional Site Allocation: Will now include Intervention and Curriculum Support Providers and Site Professional Learning

Goal 2- Close the Achievement Gap

Personnel, Teacher for Center for Behavioral Support, 7 Para Educators Social, Emotional and Behavioral Support: Psychologist at each site; expansion of services, Homeless/Foster Liaison, Restorative Justice Academic Intervention and Support: SHS/Sequoia/Quail Lake/WAMS After School Programs, Parent Student Advocates

English Learner Support: English Learner Professional Development, English Learner Program Specialist

Goal 3- Ensure a Safe Environment

Facilities, Additional Transportation, Class Size Reduction

supporting this focus are reflected in Goal 2. There will be a continued focus on closing the achievement gap between all students, EL students and students with disabilities. Actions

of implemented actions Sanger Unified School District will continue to collaborate with stakeholders throughout the school year to explore and monitor the progress

### Goals and Actions

#### Goal

<b>-</b>	Goal #
The district will provide a high quality educational system to raise the academic achievement of ALL students.	Description

# An explanation of why the LEA has developed this goal.

stakeholders and will adjust actions as necessary if data begins to reflect a decrease in outcomes state board adopted standards and provide EL students access to standards for purposes of gaining academic content knowledge and the positive progress by monitoring the implementation of each action described below. The district will continue to consult with English Language proficiency. The district, in collaboration with school staff, will ensure the actions aligned with the goal continue to sustain facilities in good repair and all students have sufficient access to standards aligned materials. Additionally, teachers continue to implement This goal was developed to reflect the core program provided to all students in the district. Data reflects that the district continues to have all

students, including unduplicated students and student groups with a performance gap. The actions and metrics associated with this goal illustrate the year to year growth of both students and students groups with performance gaps were chosen specifically to target and improve academic performance of all students while closing the achievement gaps. The metrics will This goal was developed because student achievement data shows that Sanger Unified needs to increase the academic achievement of all

# Measuring and Reporting Results

Metric Baseline Year 1 Outcome Year 2 Outcome Over 2023–24  Appropriately assigned and fully Credentialed teachers Data Year: 2020-21 Data Source: CALSAAS  Access to standards aligned instructional materials Indicator  Metric Baseline Year 1 Outcome Year 2 Outcome Over 2023–24  Pear 2 Outcome Over 2023–24  O% misassignment O% pata Year: 2020-21  O% vacancies Data Year 2023-24  Data Source: CALSAAS  100% Data Year 2023-24  Data Source: Local Indicator
eents  ents  20-21  20-21  cocal  Year 2 Outcome  Year 3 Outcome  1
Year 2 Outcome  Year 3 Outcome
utcome Year 3 Outcome
Desired Outcome for 2023–24  0% misassignment 0% vacancies Data Year 2023-24 Data Source: CALSAAS  100% Data Year 2023-24 Data Source: Local Indicator

Pupil Achievement Math	Pupil Achievement ELA	Implementation of State Standards	Metric
Data Year: 2018-19 Data Source: State Dashboard All: 43% African Am: 43% Asian: 56% EL: 13% Hispanic: 37% Homeless: 28% SED: 36% SWD: 9%	Data Year: 2018-19 Data Source: State Dashboard All: 53% African Am: 41% Asian: 63% EL: 14% Hispanic: 48% Homeless:50% SED: 37% SWD: 14% White: 73%	Data Year: 2020-21 Data Source: State Self Reflection Tool score of 3.78	Baseline
			Year 1 Outcome
			Year 2 Outcome
			Year 3 Outcome
Data Year: 2023-24 Data Source:State Dashboard Positive Growth	Data Year: 2023-24 Data Source State:Dashboard Positive Growth	Data Year: 2023-24 Data Source: State Self Reflection Tool - Positive Growth from baseline	Desired Outcome for 2023–24

Data Year: 2023-24 Data Source: DataQuest AP Test Report(CollegeBoard) Positive Growth				DataYear: 2019 - 20 Data Source: DataQuest AP Test Report(CollegeBoard) All: 65%	Pupil Achievement- AP Pass Rate for all students scoring 3 or higher including
Data Year: 2023-24 Data Source: CALPADS Cohort Outcome 3.14 Report" Positive Growth				Data Year: 2019-20 Data Source: CALPADS Cohort Outcome 3.14 Report" ALL: 96% African Am: * Asian: 97% EL: * Hispanic: 95% Homeless* SED: 95% SWD: * White: 96%	Pupil Achievement- CTE Completion
Data Year: 2023-24 Data Source: CALPADS Cohort Outcome 15.2 Report" Positive Growth				Data Year: 2019-20 Data Source: CALPADS Cohort Outcome 15.2 Report" ALL: 48% African Am: 43% Asian: 75% EL: 11% Hispanic: 43% Homeless* SED: 45% SWD: 6% White: 58%	Pupil Achievement A- G
				White: 63%	
Desired Outcome for 2023–24	Year 3 Outcome	Year 2 Outcome	Year 1 Outcome	Baseline	Metric

Data Year: 2023-24 Data Source: CAASP Test Results Positive Growth				Data Year: 208-19 Data Source: CAASPP Test Results All:37% African Am: 28% Asian: 55% EL: 3% Hispanic: 30% Homeless* SED: 32% SWD: 7% White: 66%	Pupil Achievement- Early EAP Math pass rate for students meeting conditionally ready for higher status for all students including student groups
Data Data Year: 2023- 24 Data Source: CAASPP Test Results Positive Growth				Data Year: 2018-19 Data Source: CAASPP Test Results All: 64% African Am: 44% Asian: 75% EL: 3% Hispanic: 60% Homeless* SED: 59% SWD: 23% White: 85%	Pupil Achievement- Early EAP English Language Arts pass rate for students meeting conditionally ready for higher status for all students including student groups
				African Am: 43% Asian: 75% EL: 11% Hispanic: 43% Homeless* SED: 45% SWD: 6% White: 58%	applicable student groups
Desired Outcome for 2023–24	Year 3 Outcome	Year 2 Outcome	Year 1 Outcome	Baseline	Metric

Other Pupil Outcomes- i ready Math	Other Pupil Outcomes- i ready ELA	Access to a Broad Course of Study	Metric
Data Year: 2020-21 Data Source: i ready diagnostic reports. First year of implementation. Will have diagnostic report in June for future comparison to be used as the 20-21 baseline data 26% On Grade Level or Above Diagnostic	Data Year: 2020-21 Data Source: i ready diagnostic reports. First year of implementation. Will have diagnostic report in June for future comparison to be used as the 20-21 baseline data 38% On Grade Level or Above Diagnostic Results for #2 of 3 Grades K-8	Data Year: 2020-21 100% of students have access to Broad Course of Study Data Source: School Site Master Schedules	Baseline
			Year 1 Outcome
			Year 2 Outcome
			Year 3 Outcome
Data Year: 2020-21 Data Source: i ready diagnostic reports showing positive growth	Data Year: 2020-21 Data Source: i ready diagnostic reports showing positive growth	Data Year: 2023-24 100% of students have access to Broad Course of Study Data Source: School Site Master Schedules	Desired Outcome for 2023–24

Other Pupil Outcomes - US/CSU Coursework - US/CSU Coursework Percentage of pupils who have successful completed both requirements for entrance to UC/CSU and completed courses that satisfy the requirements for CTE sequences  2020-21. All Student Number of Grads 827 Meeting A-G 446 53.93% CTE Completer 239 28.90% Both A-G and CTE 153 18.50%		Metric
Data Year: 2020-2021 Percentage of pupils who have successfully completed both requirements for entrance to UC/CSU and completed courses that satisfy the requirements for CTE sequences  2020-21. All Students Number of Grads 827 Meeting A-G 446 53.93% CTE Completer 239 28.90% Both A-G and CTE 153 18.50%	Results for #2 of 3 Grades K-8	Baseline
		Year 1 Outcome
		Year 2 Outcome
		Year 3 Outcome
Positive progress in percentage		Desired Outcome for 2023–24

#### ∿ctions

Action #	Title		Total Funds	Contributing
ــــــــــــــــــــــــــــــــــــــ	Base Services	Base Services include on-going operating costs to maintain existing programs and services to students such as teachers; administrators; instructional supplies; technology; clerical support; salaries, statutory costs and benefits; co-curricular and extra-curricular programs; Alternative Education; and pupil assessment.  Additional Programs include on-going operating costs to maintain existing programs and support services to students such as Special Friends, Guidance Learning Specialists, Counselors, Psychologists, Nurses and Health assistants. Pupil Transportation is also included in this section.  Special Education include providing services to students with Individual Education Plans (IEPs) or otherwise qualifying for special education programs/services.  Administrative Services includes District Operations including Business, Human Resources, Facilities and Grounds, Maintenance, Data Management, and other centralized district operations Athletics includes Elementary and Secondary Athletic Programs, including coaches, supplies and equipment, and transportation to and from game venues.  Career Technical Education support provides initial career technical education courses at high school including supplies, equipment, facilities and some staff.	\$97,975,596.00	Z
2	Balanced Literacy	District Pre-School (\$775,000) The Sanger Unified English Language Arts and Math data from state dashboard and local measures of the Desired Results Developmental Profile (DRDP) indicate a need focus on early literacy and numeracy for improved achievement outcomes by 3rd grade for unduplicated students. The district will continue to provide additional preschool services to support early literacy and numeracy development and increase access to students with added risk factors such as socioeconomic disadvantaged, English Learners, Homeless and Foster Youth. Sanger Unified will monitor the Desired Results Developmental Profile (DRDP) and the Kindergarten readiness profiles have shown	\$775,000.00	Yes

Yes	\$2,450,000.00	Devices for 1:1 program (\$1,500,000) Technology site support (\$950,000) Unduplicated students perform at a lower proficiency rates on the state indicators on the CAASPP for English Language Arts and Math.	Technology	4
Yes	\$1,980,000.00	Career Technology Education (CTE) Valley Regional Occupational Program (VROP) Personnel Support (\$1,950,000) Advanced Placement Exams (\$30,000) The unduplicated students have lower rates on the CCI indicator and lower attendance and graduation rates. Career Technology Education programs enhance student engagement and college and career readiness as demonstrated by a high level of CTE course completion, dual enrollment college course completion, and high school graduation rates, access to industry partners through internships, and enrollment in post-secondary advanced training programs. The CTE VROP courses and teachers enable students to enroll in high quality CTE Pathways that provide workforce connections as well as connection to the local community colleges. Ninety-five percent of students that complete a CTE capstone course graduate and seventy four percent enroll in a post-secondary program. Additional funding provides support for unduplicated students to take the College Board Advanced Placement exams for a reduced fee. This action provides the students access to a rigorous course sequence and the opportunity to receive college credit. The above data would indicate continuing and expanding these opportunities would have a positive impact on the CCI, attendance and graduation rates of the unduplicated student populations	College and Career Readiness	ω
		individual student growth from the entry and exit of the program over the last four years of implementation and will be monitored to demonstrate student growth throughout the year. It is our expectation that these services will result in increased performance in ELA CAASPP scores over the course of the next three years with an overarching district goal of all students being literate by 3rd grade.		
Contributing	Total Funds	Description	Title	Action #

ത	Q		Action #
Enrichment Opportunities	Professional Learning		Title
Summer School Enrichment (\$50,000)  Visual and Performing Arts Support (\$267,000)  Dual Language Enrichment Support (\$180,000)	District Professional Learning Initiatives (\$100,000) Teacher Development and Retainment (\$700,000) Unduplicated students perform at a lower proficiency rates on the state indicators on the CAASPP for English Language Arts and Math. Professional Development will be provided for all Pre-K through 12th grade teachers to build their capacity in educational pedagogy and assessment. Professional learning goals will meet the needs for all students especially low-income students, English learners, and foster youth. The topics of the PD will be centered on our district's initiatives of high achievement for all students and closing the achievement gap. The teacher recruitment, development and retainment program provides additional support to incoming and new teachers in the district regarding the Sanger Unified initiatives and strategies. The expectation is that the teachers will successfully implement strategies that maximize student learning and specifically to the unduplicated students. It is our expectation that these services will result in increased performance of our unduplicated students on the ELA and Math CAASPP over the course of the next three years.	To ensure our unduplicated students have access to high quality instructional options, we continue to provide one to one ipad devices to our students. The devices are used in and out of the classroom on a daily basis to access specific blended learning programs, enhance student to student collaboration, teacher interaction and access to tech enhanced curriculum. The additional site technology support personnel enable the students to have seamless access to the local technology system in a safe and productive manner. It is our expectation that these services will result in increased performance In ELA and Math CAASPP as well as local scores over the course of the next three years.	Description
\$497,000.00	\$800,000.00		Total Funds
Yes	Yes		Contributing

7		Action #
Parent Engagement		Title
Parent and Family Engagement Support (\$86,000) As a result of stakeholder feedback, the need to support families in the education of their children has increased in the past year. This action was in the top 3 recommendations for 2 out of 3 years. In 20-21, it is recommended that SUSD further develop existing support networks	Sanger Unified's state academic indicators in ELA and Math on CAASPP and local indicators on iReady ELA and Math show improvement is needed with respect to unduplicated students and students and students with disabilities. As a result, SUSD will enhance the access to Arts, Science, and enrichment opportunities for all students with an emphasis on unduplicated students and other subgroups identified to close achievement gaps. Sanger Unified will continue to provide increased summer school enrichment activities for students. Approximately 900 K-5 students confirmed to attend summer intervention/enrichment program to include fine arts, physical education and STEM.  In addition, SUSD will provide a VAPA teacher on Special Assignment (TSA) for the regular school year. The TSA will facilitate arts implementation for all students K-12, especially targeting access for our unduplicated students. Additional instruments will be purchased to support the growing opportunities for students.  Dual Language Programs at Centerville and Del Rey will continue to offer Dual Language Instruction. The district will continue to add at least three (3) new Dual Language classrooms each school year to support our growing program. Centerville Elementary has also been approved to grow into a K-8 dual language magnet. The continued success and growing interest in Dual Language Programs support the need to continue services. Professional development, paraprofessional support, supplemental resources, and program expansion into middle school (2022-2024) and high school (2024-2028) will enhance the programs moving forward. The future goal would be to add a Dual Language preschool program to provide a solid Spanish literacy foundation. It is our expectation that students in by 5th grade.	Description
\$86,000.00		Total Funds
Yes		Contributing

<b>∞</b>		Action #
Additional Site Allocation		Title
School Site Allocation (\$2,600,000) Sanger Unified's state academic indicators in ELA and Math on CAASPP and local indicators on iReady ELA and Math show improvement is needed with respect to unduplicated students and students with disabilities. Each school site in Sanger Unified has unique academic and socio-emotional needs tailored to their unduplicated students. To address the unique needs of the schools, Therefore, school sites will be allocated funding based on the number of unduplicated students to provide support identified by the stakeholders of the site. All site expenditures allocated must be budgeted and included on the SPSA. The school site council/leadership teams approve the federal funds for SPSA and informed on the LCAP funding. District Administration monitors the appropriate expenditure of these funds. Site expenditures are required to principally focus on with an emphasis on low-income pupils, English Learners, Re-designated Fluent English Proficient Pupils, and Foster Youth, and other subgroups identified to close achievement gaps. Expenditures focus on supplementary instructional materials for early literacy, English learners, and intervention. Technology hardware and	and make resources more visible to families and students. In the 19-20 survey, a top recommendation was to provide parents more information on how to support students at home. SUSD will continue to offer Parent and Family Engagement classes for the 21-22 school year. The new format will include a variety of virtual and in person classes in addition to offering the class materials on the District's Website. To ensure our unduplicated students and families are successful and supported, SUSD will be combining services of our current Migrant Education, Comprehensive Youth Services and the District CARE Team. All three agencies will work together in a new Sanger Family Resource Center opening in June 2021. A Parent Education Program Specialist will be hired to serve and support all families. This action will increase awareness and participation in Parent and Family Engagement that will result in increased academic achievement for our unduplicated students as will as provide resources for Social Emotional Support.	Description
\$2,600,000.00		Total Funds
Yes		Contributing

	Action # Title
	U
software to support student access to supplementary materials and technology support personnel. Expenditures include site level training of personnel focused on student access to reduce the learning gaps. It is our expectation that the implementation of these unique site services will target the unduplicated students and result in higher levels of student literacy and an increased performance of students on the ELA and Math CAASPP. local indicator of iReady for ELA and Math and the College and Career Indicator as well as graduation rates at the secondary levels.	Description
	Total Funds
	Contributing

### Goal Analysis [2021-22]

An analysis of how this goal was carried out in the previous year.

A description of any substantive differences in planned actions and actual implementation of these actions.

Analysis of the 2021-22 goals will occur during the 2022-23 update cycle.

An explanation of material differences between Budgeted Expenditures and Estimated Actual Expenditures.

Analysis of the 2021-22 goals will occur during the 2022-23 update cycle

An explanation of how effective the specific actions were in making progress toward the goal.

Analysis of the 2021-22 goals will occur during the 2022-23 update cycle.

A description of any changes made to the planned goal, metrics, desired outcomes, or actions for the coming year that resulted from reflections on prior practice

Analysis of the 2021-22 goals will occur during the 2022-23 update cycle

A report of the Estimated Actual Expenditures for last year's actions may be found in the Annual Update Expenditures Table.

### Goals and Actions

#### Goal

2	Goal #
The district will provide a high quality educational system for all students focusing on high academic rigor with a Multi-Tiered System with a focus on narrowing the achievement gap for all Student Groups.	Description

An explanation of why the LEA has developed this goal.

students, including unduplicated students and student groups with a performance gap. The actions and metrics associated with this goal were chosen specifically to target and improve academic performance of all students while closing the achievement gaps. The metrics will This goal was developed because student achievement data shows that Sanger Unified needs to increase the academic achievement of all illustrate the year to year growth of both students and students groups with performance gaps.

# Measuring and Reporting Results

Pupil Achievement- Middle School Drop out rates	Pupil Achievement- English Learner Reclassification Rate	Pupil Achievement- English Learners making annual growth as measured by English Learner Progress Indicator	Metric
Data Year: 2019-20 Data Source:CALPADS 19- 20 Fall 1 Less than 1%	Data Year: 2020-21 Data Source: Data Quest 2019-20 20.1 %	Data Year: 2018-19 Data Source: ELPI State Dashboard 2019 47.4 % making progress	Baseline
			Year 1 Outcome
			Year 2 Outcome
			Year 3 Outcome
Data Year: 2019-20 Data Source:CALPADS 19- 20 Goal is zero	Data Year: 2023-24 Data Source: Data Quest Stay above RFEP rate for state and county	Data Year: 2023-24 Data Source: ELPI State Dashboard 2024 Positive Growth	Desired Outcome for 2023–24

				66% Student Supports and Environment 4th-5th	
measures for 45h-5th and 6th-12th.				Student Competency 4th-5th Emotional Regulation: 45% Growth Mindset: 57% Self-Efficacy: 51% Social Awareness:	
Data Year: Fall 2023 Data Source: Panorama Education Positive Growth on all				Data Year: Fall 2020 Data Source: Panorama Education	Panorama Data
Data Year: 2023-24 Data Source: Data Quest 97%				Data Year: 2019-20 Data Source: Data Quest All 94.4% African American 93.8% Asian 96.5% Filipino *% Hispanic 94.1% White 93.5%	Pupil Achievement- High School Cohort Graduation Rate
Data Year: 2023-24 Data Source: CALPADS Cohort Outcome report 19-20 Less than 1%				Data Year: 2019-20 Data Source:CALPADS Cohort Outcome report 19-20 3.39 %	Pupil Achievement- High School Drop out rates
Desired Outcome for 2023–24	Year 3 Outcome	Year 2 Outcome	Year 1 Outcome	Baseline	Metric

	Metric
Rigorous Expectations: 79% Sense of Belonging: 71% Teacher-Student Relationships: 79% Student Competency 6th-12th Emotional Regulation: 46% Growth Mindset: 52% Self-Efficacy: 42% Social Awareness: 61% Student Supports and Environment 6th-12th Rigorous Expectations: 73% Sense of Belonging: 46% Teacher-Student Relationships: 66%	Baseline
	Year 1 Outcome
	Year 2 Outcome
	Year 3 Outcome
	Desired Outcome for 2023–24

#### Actions

Action #	Title	Description	Total Funds	Contributing
	Academic	Additional site After School Programs Support (\$1,063,000)	\$1,413,000.00	Yes
	Intervention and	Parent/Student Advocates (\$350,000)		
	Support	A high number of middle school and high school students are at risk of		
		not meeting graduation requirements and/or are struggling socially		
		and behaviorally. In addition,		
		the unduplicated student groups have shown a persistent learning gap		
		on state and local assessment. Additional supportive interventions		

Action #	Title	Description	Total Funds	Contributing
		through the use of After School Programs and Parent/Student advocates are essential. According to our Hanover LCAP Survey, actions that emerged in the top 3 recommendations for 2 out of the 3 years includes intervention for struggling students. In the 20-21 survey, intervention for struggling students was the number one key finding. In 18-19, results suggested that SUSD should prioritize developing a system of resources and interventions for struggling students. Nearly half of the parents and staff mentioned this as a top priority.  SUSD will continue to provide no cost enrollment at Sanger High, Sequoia and Quail Lake School. Additional funds for Washington Academic Middle School specifically designed to provide access for unduplicated student groups and students with special needs to increase their participation in After School Programming. Priority enrollment is given to unduplicated students and students with Special Needs. By providing no-cost After School Program that includes a coordinator, support staff, teachers, and materials for intervention and enrichment specifically directed to create enrollment and participation opportunities for these target groups.  According to local data, students have shown growth in areas of attendance, grades and behavior. Common metrics for entering and exiting the program have been established and are monitored by administration. SUSD will continue to provide Parent/Student Advocates to support unduplicated students.		
N	Social-Emotional and Behavioral Support	Psychologist at each site - Expansion of Services (\$500,000) Homeless/Foster Liaisons (\$112,000) Restorative Practices Personnel (\$295,000) Teacher - Center for Behavioral Support (\$100,000) Para Educators (\$215,000) The district is adding social-emotional support personnel (expansion of psychological support services), principally directed, to support the social-emotional health of at-risk students including; low income, English learner, and foster youth. SEL personnel train at-risk and trauma affected youth, to acquire and effectively apply the knowledge,	\$1,222,000.00	Yes

				-
Yes	\$175,000.00	EL Program Specialist (\$145,000) English Learner PD (\$30,00)	English Learner Support	ယ
		attitudes, and skills necessary to understand and manage emotions, set and achieve positive goals, feel and show empathy for others, establish and maintain positive relationships, and make responsible decisions. These skills, encouraging positive school experience, are shown to have a positive impact on academic growth. This approach is also directed at teaching anti-bullying skills in our schools and helpful in informing our parents on anti-bullying preventive measures taken in our schools. It is anticipated that this action will support positive CAASPP growth from the established baseline. Funding principally directed to a Community Liaison whose goal is to provide on-site support to foster youth and homeless students as well as increase identification and tracking of incoming students. The Liaison will also coordinate and collaborate with care providers, social workers, service providers, and school-based service providers to ensure that foster and homeless youth receive the full benefit of their education. This support, encouraging positive school experience, has shown to have a positive impact on academic growth. It is anticipated that this action will support positive CAASPP growth from the established baseline. The district is adding 2 Restorative Justice (RJ) personnel to support the middle school and high school system as it implements RJ programming focused on mediation, relationship-reparation, and alternatives to a punitive punishment response. These positions are principally directed to those same at-risk. Tier 2 students who require specific support for unique needs. This support, encouraging positive school experience, has been shown to have a positive impact on academic growth. It is anticipated that this action will support positive CAASPP growth from the established baseline. The district is adding a Center for Behavioral Evaluation; a short-term intensive intervention program for students with significant social, emotional, and behavioral needs primarily those students who are low-income, Eng		
Contributing	Total Funds	Description	Title	Action #

## Goal Analysis [2021-22]

An analysis of how this goal was carried out in the previous year.

A description of any substantive differences in planned actions and actual implementation of these actions.

Analysis of the 2021-22 goals will occur during the 2022-23 update cycle.

An explanation of material differences between Budgeted Expenditures and Estimated Actual Expenditures.

Analysis of the 2021-22 goals will occur during the 2022-23 update cycle

An explanation of how effective the specific actions were in making progress toward the goal.

Analysis of the 2021-22 goals will occur during the 2022-23 update cycle.

A description of any changes made to the planned goal, metrics, desired outcomes, or actions for the coming year that resulted from reflections on prior practice.

Analysis of the 2021-22 goals will occur during the 2022-23 update cycle

A report of the Estimated Actual Expenditures for last year's actions may be found in the Annual Update Expenditures Table.

### Goals and Actions

#### Goal

ယ	Goal #
Provide a safe school environment.	Description

An explanation of why the LEA has developed this goal.

Student learning is maximized when the learning environment is comfortable and well-maintained, and when all students feel secure at school.

# Measuring and Reporting Results

Attendance Rates	Facilities maintained in good repair	Parent Involvement	Metric
Data Year: 2018-19	Data Year: 2020-21 Data Source: Facility Inspection Tool All Facilities maintained in good repair	Data Year: 2020-21 Data Source: State Evaluation Tool- Full Implementation/Full Implementation and Sustainability Building Relationships: 74% Building Partnerships: 73% Seeking Input: 62%	Baseline
			Year 1 Outcome
			Year 2 Outcome
			Year 3 Outcome
Data Year: 2023-24	Data Year: 2023-24 Data Source: Facility Inspection Tool All Facilities maintained in good repair	Data Year: 2023-24 Data Source: State Evaluation Tool- Full Implementation/Full Implementation and Sustainability Building Relationships: 75% Building Partnerships: 75% Seeking Input: 70%	Desired Outcome for 2023–24

Suspension Rates	Chronic Absenteeism		Metric
Data Year: 2019-20 Data Source: DataQuest 19-20 (Old	Data Year: 2018-19 Data Source: Data Quest All 7.5% African American 11.7% Asian 2.5% Filipino 5.7% Hispanic 8.7% White 5.6% Two or more Races 3.1% English Learners SED Foster Students with Disabilities	Data Source: CALPADS ALL: 96.1% African American 95% Asian 97% Filipino 98% Hispanic 96% White 96% English Learners 96% SED 96% Homeless 94% Students with Disabilities 95%	Baseline
			Year 1 Outcome
			Year 2 Outcome
			Year 3 Outcome
Data Year: 2023-24 Data Source: Data Quest 3 %	Data Year: 2023-24 Data Source: Data Quest 5%	Data Source: CALPADS 97%	Desired Outcome for 2023–24

School Climate	Expulsion Rates		Metric
Data Year: 2019-20 Data Source: Panorama Students 61% Parents 89% Teachers 87% Data Year: 2019-20 Data Source: Panorama and LCAP Survey	Data Year: 2018-19 Data Source: Data Quest Less than 1%	Metric Dashboard Fall 2019) All 2.1% African American 6.8% Asian 0.8% Filipino 0% Hispanic 2.5% White 1.4% Two or more Races 0.6%	Baseline
			Year 1 Outcome
			Year 2 Outcome
			Year 3 Outcome
Data Year: 2023-24 Data Source: Panorama Students 70% Parents 90% Teachers 90% Data Year: 2023-24 Data Source: Panorama and LCAP Survey	Data Year: 2023-24 Data Source: Data Quest Below 1%		Desired Outcome for 2023–24

#### Actions

<b>1</b> □ ○ ○ □ □ □ ○ ○ □ □ □ ○ ○ □ □ □ ○ ○ □ □ □ ○ ○ □ □ □ □ ○ ○ □ □ □ □ ○ ○ □ □ □ □ ○ ○ □ □ □ □ ○ ○ □ □ □ □ ○ ○ □	Action # Title
Facilities (\$377,357)	Description
\$377,357.00	Total Funds
Yes	Contributing
	\$377,357.00

N		Action #
Additional Transportation		Title
Additional Transportation (\$2,050,000)  The Sanger Unified School District is committed to providing quality education to its students; and student school attendance is vital to a student's academic success. In addition, the Sanger Unified attendance rate is high (EL - 95.5%, SED 95.2%) and the CA Dashboard for graduation rates remain High for English Learners (95.6%) and High for Socially Disadvantaged students (96.6%). To ensure all our students including English Learners and Socially Disadvantaged students are provided equal access and opportunities regardless of their home to school transportation status, Sanger Unified will provide additional transportation services to students. Sanger Unified transportation services covers approximately one	(2.9%) for English Learners, and a Medium and Yellow (4.2%) level for Socioeconomically Disadvantaged students. The Facilities Inspection Tool shows well maintained facilities (98.6%). The Sanger Unified School District is committed to providing quality education to its students that includes student safety and well maintained up to date facilities. Facilities upgrades included a focus on enhancing technological access, classroom reconfiguration to provide greater student collaboration, and classroom redesign to enhance teacher presentation. It is our expectation that these services to the facilities will result in greater student collaboration and more efficient teacher presentation that will enhance the learning experience of the unduplicated student population. The enhanced technology will facilitate quicker English acquisition for our English Learners. A well maintained and up to date facilities will have a positive impact on student performance for English Learner and Socioeconomically Disadvantaged students as well as all students. It is our expectation that these services to the facilities will result in a safer, well maintained and up to date facilities and have a positive impact on the academic progress of the unduplicated students, and suspensions for all students as well as the English Learner and Socio-Economically Disadvantaged students. Stakeholders have identified facilities as a top action over the past 2 years. This action has been effective at providing a safe learning environment for all students.	Description
\$2,050,000.00		Total Funds
Yes		Contributing

ω		Action #
Class Size Reduction		Title
Class Size Reduction (\$6,900,000) Sanger Unified's CA School Dashboard ELA and Mathematics Performance Indicators shows improvement is needed with respect to our English Learners and Socioeconomically Disadvantaged Students. To address this need, Sanger Unified is committed to maintaining and enhancing class size reduction in grades TK-12. Maximum class size for TK-6 is negotiated at 32. Maximum class size for 7-12 is negotiated at 34. This includes, but is not limited to additional staffing at middle school, high school, physical education and special education. It is our expectation that these services will result in increased performance In ELA CAASPP scores over the course of the next three years with an overarching district goal of proficient student literacy and numeracy by 3rd grade. This action has been a top request by district employee and	hundred eighty square miles and transports over five thousand students daily; District transportation is an integral part of ensuring student access to daily educational services and interventions before and after school. Prior to 18-19 transportation services to and from school are provided as follows:  Kindergarten: one (1) mile  Grades 1-3: one and one-quarter (1 1/4) miles  Grades 9-12: two and one-half (2 1/2) miles  It is the intent of the Sanger Unified to maintain the busing area to the following:  Kindergarten: one-half (1/2) miles  Grades 1-3: three-quarter (3/4) miles  Grades 9-12: two (2) miles  Grades 9-12: two (3/4) miles  Grades 9-13: three-quarter (3/4) miles  Grades 9-14: two (2) miles  Grades 9-15: two (3/4) miles  Grades 9-16: two (1/2) miles  Grades 9-17: two (1/2) miles  Grades 9-18: one and one-half (1 1/2) miles  Grades 9-19: two (1/2) miles  Grades 9-19: two (1/2) miles  Grades 9-10: two (1/2) miles  Grades 9-10: three-quarter (3/4) miles  Grades 9-10: three-quarter (3/4) miles  Grades 1-3: three-quarter (3/4	Description
\$6,900,000.00		Total Funds
Yes		Contributing

	Action #
	Title
Sanger Unified families. This action has been effective at increasing literacy development and numeracy by the 3rd grade.	Description
	Total Funds
	Contributing

## Goal Analysis [2021-22]

An analysis of how this goal was carried out in the previous year.

A description of any substantive differences in planned actions and actual implementation of these actions.

Analysis of the 2021-22 goals will occur during the 2022-23 update cycle.

An explanation of material differences between Budgeted Expenditures and Estimated Actual Expenditures.

Analysis of the 2021-22 goals will occur during the 2022-23 update cycle.

An explanation of how effective the specific actions were in making progress toward the goal.

Analysis of the 2021-22 goals will occur during the 2022-23 update cycle

A description of any changes made to the planned goal, metrics, desired outcomes, or actions for the coming year that resulted from reflections on prior practice

Analysis of the 2021-22 goals will occur during the 2022-23 update cycle

A report of the Estimated Actual Expenditures for last year's actions may be found in the Annual Update Expenditures Table.

# Increased or Improved Services for Foster Youth, English Learners, and Low-Income Students [2021-22]

22.0%	Percentage to Increase or Improve Services Ir	
\$21,325,357	ncome students	Increased Apportionment based on the Enrollment of Foster Youth, English Learners, and Low-

The Budgeted Expenditures for Actions identified as Contributing may be found in the Increased or Improved Services Expenditures Table

### Required Descriptions

youth, English learners, and low-income students were considered first, and (2) how these actions are effective in meeting the goals for these students For each action being provided to an entire school, or across the entire school district or county office of education (COE), an explanation of (1) how the needs of foster

unduplicated student groups is contained in the Goals, Actions & Services section of this plan. The contributing funding under the Local Control Funding Formula (LCFF). The details of the required justifications for how the district is increasing and improving services for the Using the calculation tool provided by the state, Sanger Unified School District has calculated that it will receive \$21,325,357 in Supplemental and Concentration action titles are:

Goal and Action Number List Example:

- 1.1: Balanced Literacy-District Pre-School
- 1.2: College and Career Readiness-Career Technology Education, Program (VROP) Personnel Support, Advanced Placement Exams
- Technology-Devices for 1:1 Program, Technology Site Support
- 1.4: Professional Learning-District Professional Learning Initiatives, Teacher Development and Retainment
- 1.5: Enrichment Opportunities-Summer School Enrichment, Visual and Performing Arts Support, Dual Language Enrichment Support 1.6: Parent and Family Engagement-Parent and Family Engagement Support, Parent Education Program Specialist
- 1.7: Additional Site Allocation- School Site Allocation
- 2.1: Academic Intervention and Support-Additional site After School Program Support, Parent/Student Advocates
- 2.2: Social-Emotional and Behavioral Support-Psychologist at each site, Homeless/Foster Liaison, Restorative Practices Personnel
- 2.3: English Learner Support-EL Program Specialist, English Learner PD
- 3.1: Facilities, Safe School Environment
- 3.2: Additional Transportation
- 3.3: Class Size Reduction

section of this plan, each action marked "yes" for contributing contains a detailed explanation of how that action is principally directed toward the unduplicated student in doing this is to increase transparency for stakeholders when reading this plan so they can better understand the rationale behind each unique district-wide action. developed using a careful analysis of data and input from our stakeholders. These contributing actions are principally directed toward our unduplicated student our unduplicated population with further consideration of the actions design, content, method and/or location that best meets the identified need. All actions were Section 15496 into the description of each specific action's language because each response is unique and specific to each contributing action in this plan. Our intention population and effective in helping close equity and performance gaps and meet the goals of our LEA. We incorporated the language required by 5 CCR population to help Sanger Unified School District be effective in meeting the LEA LCAP goals and the identified needs of the unduplicated student groups. In the goals All actions and expenditures of funds marked as contributing to increased or improved services were developed focusing on the needs, conditions, or circumstances of These actions and services are being performed on a districtwide basis in order increase their overall efficiency and effectiveness

A description of how services for foster youth, English learners, and low-income students are being increased or improved by the percentage required.

the prompt above and as explained in detail in each contributing action description within this plan. and/or concentration funds on actions or services that are principally directed towards the unduplicated student population as summarized in calculated at 22%. Our LEA has demonstrated that it has met the 22% proportionality percentage by planning to expend all the supplemental funding under the Local Control Funding Formula (LCFF). The proportionality percentage to increase or improve services has been Using the calculation tool provided by the state, our LEA has calculated that it will receive \$21,325,357 in Supplemental and/or Concentration

## **Total Expenditures Table**

\$119,300,953.00	LCFF Funds
	Other State Funds
	Local Funds
	Federal Funds
\$119,300,953.00	Total Funds

Totals:	Totals:
\$101,462,615.00	Total Personnel
\$17,838,338.00	Total Non-personnel

-3	-3	-3	-	-3	-3	_	_	Goal
œ	7	6	ζī	4	ω	N	_	Action #
English Foster Youth Low Income	English Foster Youth Low Income	A	Student Group(s)					
Additional Site Allocation	Parent Engagement	Enrichment Opportunities	Professional Learning	Technology	College and Career Readiness	Balanced Literacy	Base Services	Title
\$2,600,000.00	\$86,000.00	\$497,000.00	\$800,000.00	\$2,450,000.00	\$1,980,000.00	\$775,000.00	\$97,975,596.00	LCFF Funds
								Other State Funds   Local Funds
								Federal Funds
\$2,600,000.00	\$86,000.00	\$497,000.00	\$800,000.00	\$2,450,000.00	\$1,980,000.00	\$775,000.00	\$97,975,596.00	Total Funds

ယ	ယ	ယ	20	20	8	Goal
ω	2	ے	ω	N	٦	Action #
English Foster Youth Low Income	English Foster Youth Low Income	Student Group(s)				
Class Size Reduction	Additional Transportation	Facilities	English Learner Support	Social-Emotional and Behavioral Support	Academic Intervention and Support	Title
\$6,900,000.00	\$2,050,000.00	\$377,357.00	\$175,000.00	\$1,222,000.00	\$1,413,000.00	LCFF Funds
						Other State Funds   Local Funds   Federal Funds
						Local Funds
						Federal Funds
\$6,900,000.00	\$2,050,000.00	\$377,357.00	\$175,000.00	\$1,222,000.00	\$1,413,000.00	Total Funds

# **Contributing Expenditures Tables**

Totals by Type	Total LCFF Funds	Total Funds
Total:	\$21,325,357.00	\$21,325,357.00
LEA-wide Total:	\$21,325,357.00	\$21,325,357.00
Limited Total:	\$0.00	\$0.00
Schoolwide Total:	\$0.00	\$0.00

7	_	_	_	_	_	_	Goal
ω	7	ത	СП	4	ω	N	Action #
Additional Site Allocation	Parent Engagement	Enrichment Opportunities	Professional Learning	Technology	College and Career Readiness	Balanced Literacy	Action Title
LEA-wide	Scope						
English Learners Foster Youth Low Income	Unduplicated Student Group(s)						
All Schools	Location						
\$2,600,000.00	\$86,000.00	\$497,000.00	\$800,000.00	\$2,450,000.00	\$1,980,000.00	\$775,000.00	LCFF Funds
\$2,600,000.00	\$86,000.00	\$497,000.00	\$800,000.00	\$2,450,000.00	\$1,980,000.00	\$775,000.00	Total Funds

ယ	ω	ω	10	ю	ю	Goal
ω	N	<b>-</b>	ω	N	٠	Action #
Class Size Reduction	Additional Transportation	Facilities	English Learner Support	Social-Emotional and Behavioral Support	Academic Intervention and Support	Action Title
LEA-wide	LEA-wide	LEA-wide	LEA-wide	LEA-wide	LEA-wide	Scope
English Learners Foster Youth Low Income	English Learners Foster Youth Low Income	Unduplicated Student Group(s)				
All Schools	All Schools	Location				
\$6,900,000.00	\$2,050,000.00	\$377,357.00	\$175,000.00	\$1,222,000.00	\$1,413,000.00	LCFF Funds
\$6,900,000.00	\$2,050,000.00	\$377,357.00	\$175,000.00	\$1,222,000.00	\$1,413,000.00	Total Funds

# Annual Update Table Year 1 [2021-22]

Annual update of the 2021-22 goals will occur during the 2022-23 update cycle.

Last Year's Goal #
Last Year's Action #
Prior Action/Service Title
Contributed to Increased or Improved Services?
Last Year's Total Planned Expenditures
Total Estimated Actual Expenditures

Totals:	Totals:
	Planned Expenditure Total
	Estimated Actual Total

#### Instructions

#### Plan Summary

Stakeholder Engagement

#### Goals and Actions

<u>Increased or Improved Services for Foster Youth, English Learners, and Low-Income Students</u>

For additional questions or technical assistance related to the completion of the LCAP template, please contact the local COE, or the California Department of Education's (CDE's) Local Agency Systems Support Office by phone at 916-319-0809 or by email at l<u>cff@cde.ca.gov</u>.

## Introduction and Instructions

Accountability Plan (LCAP) using the template adopted by the State Board of Education. The Local Control Funding Formula (LCFF) requires LEAs to engage their local stakeholders in an annual planning process to evaluate their progress within eight state priority areas encompassing all statutory metrics (COEs have ten state priorities). LEAs document the results of this planning process in the Local Control and

The LCAP development process serves three distinct, but related functions:

- meet student and community needs to ensure opportunities and outcomes are improved for all students performance data. Local educational agencies (LEAs) should continually evaluate the hard choices they make about the use of limited resources to Comprehensive Strategic Planning: The process of developing and annually updating the LCAP supports comprehensive strategic planning (California Education Code [EC] 52064(e)(1)). Strategic planning that is comprehensive connects budgetary decisions to teaching and learning
- Effective strategic planning will incorporate these perspectives and insights in order to identify potential goals and actions to be included in the stakeholder engagement (EC 52064(e)(1)). Local stakeholders possess valuable perspectives and insights about an LEA's programs and services Meaningful Stakeholder Engagement: The LCAP development process should result in an LCAP that reflects decisions made through meaningful
- show that they have complied with various requirements specified in the LCFF statutes and regulations, most notably: Accountability and Compliance: The LCAP serves an important accountability function because aspects of the LCAP template require LEAs to
- 0 the amount of additional funding those students generate under LCFF (EC 52064(b)(4-6)). Demonstrating that LEAs are increasing or improving services for foster youth, English learners, and low-income students in proportion to
- 0 Establishing goals, supported by actions and related expenditures, that address the statutory priority areas and statutory metrics (EC 52064(b)(1) & (2)).
- Annually reviewing and updating the LCAP to reflect progress toward the goals (EC 52064(b)(7)).

development process, which should: (a) reflect comprehensive strategic planning (b) through meaningful engagement with stakeholders that (c) meets legal requirements, as reflected in the final adopted LCAP. The sections included within the LCAP template do not and cannot reflect the full development process, just as the LCAP template The LCAP template, like each LEA's final adopted LCAP, is a document, not a process. LEAs must use the template to memorialize the outcome of their LCAP itself is not intended as a stakeholder engagement tool

to which entity's budget (school district or county superintendent of schools) all budgeted and actual expenditures are aligned and file for review and approval a single LCAP consistent with the requirements in EC sections 52060, 52062, 52066, 52068, and 52070. The LCAP must clearly articulate If a county superintendent of schools has jurisdiction over a single school district, the county board of education and the governing board of the school district may adopt

the LCAP to make adopted LCAPs more accessible for stakeholders and the public. to meeting the requirement to increase or improve services for foster youth, English learners, and low-income students, and to streamline the information presented within Chapter 243, Statutes of 2018. These statutory changes enhance transparency regarding expenditures on actions included in the LCAP, including actions that contribute The revised LCAP template for the 2021–22, 2022–23, and 2023–24 school years reflects statutory changes made through Assembly Bill 1840 (Committee on Budget),

be meaningful and accessible for the LEA's diverse stakeholders and the broader public. are leading to improved opportunities and outcomes for students. LEAs are strongly encouraged to use language and a level of detail in their adopted LCAPs intended to At its most basic, the adopted LCAP should attempt to distill not just what the LEA is doing, but also allow stakeholders to understand why, and whether those strategies

engagement functions: In developing and finalizing the LCAP for adoption, LEAs are encouraged to keep the following overarching frame at the forefront of the strategic planning and stakeholder

English learners, and low-income students? respond to student and community needs, and address any performance gaps, including by meeting its obligation to increase or improve services for foster youth, Given present performance across the state priorities and on indicators in the California School Dashboard, how is the LEA using its budgetary resources

the biggest impact on behalf of its students LEAs are encouraged to focus on a set of metrics or a set of actions that the LEA believes, based on input gathered from stakeholders, research, and experience, will have

completing the LCAP itself. Additionally, information is included at the beginning of each section emphasizing the purpose that each section serves These instructions address the requirements for each section of the LCAP, but may include information about effective practices when developing the LCAP and

#### Plan Summary

#### urpose

meaningfully related to the content included in the subsequent sections of the LCAP information about student needs and performance. In order to provide a meaningful context for the rest of the LCAP, the content of this section should be clearly and A well-developed Plan Summary section provides a meaningful context for the LCAP. This section provides information about an LEA's community as well as relevant

# Requirements and Instructions

an LEA's LCAP. General Information – Briefly describe the students and community. For example, information about an LEA in terms of geography, enrollment, or employment, the number and size of specific schools, recent community challenges, and other such information as an LEA wishes to include can enable a reader to more fully understand

goals, local self-assessment tools, stakeholder input, and any other information, what progress is the LEA most proud of and how does the LEA plan to maintain or build students have led to improved performance for these students upon that success? This may include identifying specific examples of how past increases or improvements in services for foster youth, English learners, and low-income Reflections: Successes – Based on a review of performance on the state indicators and local performance indicators included in the Dashboard, progress toward LCAF

category or any local indicator where the LEA received a "Not Met" or "Not Met for Two or More Years" rating AND (b) any state indicator for which performance for any Reflections: Identified Need - Referring to the Dashboard, identify: (a) any state indicator for which overall performance was in the "Red" or "Orange" performance

on the Dashboard. and performance gaps? Other needs may be identified using locally collected data including data collected to inform the self-reflection tools and reporting local indicators student group was two or more performance levels below the "all student" performance. What steps is the LEA planning to take to address these areas of low performance

**LCAP Highlights** – Identify and briefly summarize the key features of this year's LCAP

Succeeds Act must respond to the following prompts: Comprehensive Support and Improvement - An LEA with a school or schools identified for comprehensive support and improvement (CSI) under the Every Student

- Schools Identified: Identify the schools within the LEA that have been identified for CS
- assessment, evidence-based interventions, and the identification of any resource inequities to be addressed through the implementation of the CSI plan. Support for Identified Schools: Describe how the LEA has or will support the identified schools in developing CSI plans that included a school-level needs
- student and school improvement. Monitoring and Evaluating Effectiveness: Describe how the LEA will monitor and evaluate the implementation and effectiveness of the CSI plan to support

## Stakeholder Engagement

#### urpose

critical to the development of the LCAP and the budget process. Consistent with statute, such stakeholder engagement should support comprehensive strategic planning accountability, and improvement across the state priorities and locally identified priorities (EC 52064(e)(1)). Stakeholder engagement is an ongoing, annual process Significant and purposeful engagement of parents, students, educators, and other stakeholders, including those representing the student groups identified by LCFF, is

keep this goal in the forefront when completing this section. in the LCAP development process and the broader public understand how the LEA engaged stakeholders and the impact of that engagement. LEAs are encouraged to This section is designed to reflect how stakeholder engagement influenced the decisions reflected in the adopted LCAP. The goal is to allow stakeholders that participated

Statute and regulations specify the stakeholder groups that school districts and COEs must consult when developing the LCAP: teachers, principals, administrators, other school personnel, local bargaining units of the LEA, parents, and students. Before adopting the LCAP, school districts and COEs must share it with the Parent Advisory advisory groups, etc.), to facilitate alignment between schoolsite and district-level goals and actions be shared with, and LEAs should request input from, schoolsite-level advisory groups, as applicable (e.g., schoolsite councils, English Learner Advisory Councils, student from these committees. School districts and COEs must also consult with the special education local plan area administrator(s) when developing the LCAP. Statute Committee and, if applicable, to its English Learner Parent Advisory Committee. The superintendent is required by statute to respond in writing to the comments received requires charter schools to consult with teachers, principals, administrators, other school personnel, parents, and students in developing the LCAP. The LCAP should also

be found under Resources on the following web page of the CDE's website: https://www.cde.ca.gov/re/lc/ Information and resources that support effective stakeholder engagement, define student consultation, and provide the requirements for advisory group composition, can

## Requirements and Instructions

requirements for stakeholder engagement in the LCAP development process Below is an excerpt from the 2018–19 Guide for Annual Audits of K–12 Local Education Agencies and State Compliance Reporting, which is provided to highlight the legal

## **Local Control and Accountability Plan:**

For county offices of education and school districts only, verify the LEA:

- a Presented the local control and accountability plan to the parent advisory committee in accordance with Education Code section 52062(a)(1) or 52068(a)(1), as appropriate
- ಶ If applicable, presented the local control and accountability plan to the English learner parent advisory committee, in accordance with Education Code section 52062(a)(2) or 52068(a)(2), as appropriate
- ೦ control and accountability plan in accordance with Education Code section 52062(a)(3) or 52068(a)(3), as appropriate. Notified members of the public of the opportunity to submit comments regarding specific actions and expenditures proposed to be included in the local
- <u>a</u> Held at least one public hearing in accordance with Education Code section 52062(b)(1) or 52068(b)(1), as appropriate
- <u>е</u> appropriate Adopted the local control and accountability plan in a public meeting in accordance with Education Code section 52062(b)(2) or 52068(b)(2), as

**Prompt 1**: "A summary of the stakeholder process and how the stakeholder engagement was considered before finalizing the LCAP."

philosophical approach to stakeholder engagement. information about the timeline of the process and meetings or other engagement strategies with stakeholders. A response may also include information about an LEA's met its obligation to consult with all statutorily required stakeholder groups as applicable to the type of LEA. A sufficient response to this prompt must include general Describe the stakeholder engagement process used by the LEA to involve stakeholders in the development of the LCAP, including, at a minimum, describing how the LEA

**Prompt 2**: "A summary of the feedback provided by specific stakeholder groups."

emerged from an analysis of the feedback received from stakeholders Describe and summarize the stakeholder feedback provided by specific stakeholders. A sufficient response to this prompt will indicate ideas, trends, or inputs that

Prompt 3: "A description of the aspects of the LCAP that were influenced by specific stakeholder input.

not necessarily limited to: prioritized areas of focus within the LCAP. For the purposes of this prompt, "aspects" of an LCAP that may have been influenced by stakeholder input can include, but are response to Prompt 2. This may include a description of how the LEA prioritized stakeholder requests within the context of the budgetary resources available or otherwise development of the LCAP. The response must describe aspects of the LCAP that were influenced by or developed in response to the stakeholder feedback described in A sufficient response to this prompt will provide stakeholders and the public clear, specific information about how the stakeholder engagement process influenced the

- Inclusion of a goal or decision to pursue a Focus Goal (as described below)
- Inclusion of metrics other than the statutorily required metrics
- Determination of the desired outcome on one or more metrics
- Inclusion of performance by one or more student groups in the Measuring and Reporting Results subsection
- Inclusion of action(s) or a group of actions
- Elimination of action(s) or group of actions
- Changes to the level of proposed expenditures for one or more actions
- Inclusion of action(s) as contributing to increased or improved services for unduplicated services
- Determination of effectiveness of the specific actions to achieve the goal
- Determination of material differences in expenditures
- Determination of changes made to a goal for the ensuing LCAP year based on the annual update process
- Determination of challenges or successes in the implementation of actions

#### Goals and Actions

#### Purpose

strengths and areas for improvement highlighted by performance data and strategies and actions that could be pursued, the LEA decided to pursue this goal, and the alignment. The explanation for why the LEA included a goal is an opportunity for LEAs to clearly communicate to stakeholders and the public why, among the various LEA will know when it has accomplished the goal. A goal statement, associated metrics and expected outcomes, and the actions included in the goal should be in related metrics, expected outcomes, actions, and expenditures Well-developed goals will clearly communicate to stakeholders what the LEA plans to accomplish, what the LEA plans to do in order to accomplish the goal, and how the

actions to achieve such goals A well-developed goal can be focused on the performance relative to a metric or metrics for all students, a specific student group(s), narrowing performance gaps, or implementing programs or strategies expected to impact outcomes. LEAs should assess the performance of their student groups when developing goals and the related

## Requirements and Instructions

how to prioritize its goals within the LCAP. on the state and local indicators, including their locally collected and reported data for the local indicators that are included in the Dashboard in determining whether and LEAs should prioritize the goals, specific actions, and related expenditures included within the LCAP within one or more state priorities. LEAs should consider performance

In order to support prioritization of goals, the LCAP template provides LEAs with the option of developing three different kinds of goals

- Focus Goal: A Focus Goal is relatively more concentrated in scope and may focus on a fewer number of metrics to measure improvement. A Focus Goal statement will be time bound and make clear how the goal is to be measured
- Broad Goal: A Broad Goal is relatively less concentrated in its scope and may focus on improving performance across a wide range of metrics
- Maintenance of Progress Goal: A Maintenance of Progress Goal includes actions that may be ongoing without significant changes and allows an LEA to track performance on any metrics not addressed in the other goals of the LCAP

At a minimum, the LCAP must address all LCFF priorities and associated metrics.

#### Focus Goal(s)

be measured and the time frame according to which the LEA expects to achieve the goal that may require or benefit from a more specific and data intensive approach. The Focus Goal can explicitly reference the metric(s) by which achievement of the goal will Goal Description: The description provided for a Focus Goal must be specific, measurable, and time bound. An LEA develops a Focus Goal to address areas of need

other locally collected data. LEAs must describe how the LEA identified this goal for focused attention, including relevant consultation with stakeholders. LEAs are encouraged to promote transparency and understanding around the decision to pursue a focus goal Explanation of why the LEA has developed this goal: Explain why the LEA has chosen to prioritize this goal. An explanation must be based on Dashboard data Q

#### Broad Goal

expected measurable outcomes included for the goal. The goal description organizes the actions and expected outcomes in a cohesive and consistent manner. A goal measurable, there are many different metrics for measuring progress toward the goal description is specific enough to be measurable in either quantitative or qualitative terms. A broad goal is not as specific as a focus goal. While it is specific enough to be Goal Description: Describe what the LEA plans to achieve through the actions included in the goal. The description of a broad goal will be clearly aligned with the

**Explanation of why the LEA has developed this goal:** Explain why the LEA developed this goal and how the actions and metrics grouped together will help achieve the

# Maintenance of Progress Goal

section are those for which the LEA, in consultation with stakeholders, has determined to maintain actions and monitor progress while focusing implementation efforts on the actions covered by other goals in the LCAP of goal to address the state priorities and applicable metrics not addressed within the other goals in the LCAP. The state priorities and metrics to be addressed in this Goal Description: Describe how the LEA intends to maintain the progress made in the LCFF State Priorities not addressed by the other goals in the LCAP. Use this type

Explanation of why the LEA has developed this goal: Explain how the actions will sustain the progress exemplified by the related metrics

# Measuring and Reporting Results:

student groups, as appropriate, including expected outcomes that would reflect narrowing of any existing performance gaps. For each LCAP year, identify the metric(s) that the LEA will use to track progress toward the expected outcomes. LEAs are encouraged to identify metrics for specific

may use data as reported on the 2019 Dashboard for the baseline of a metric only if that data represents the most recent available (e.g. high school graduation rate). Include in the baseline column the most recent data associated with this metric available at the time of adoption of the LCAP for the first year of the three-year plan. LEAs

comparability purposes 24 LCAP is adopted (e.g. graduation rate, suspension rate), the most recent data available may include a point in time calculation taken each year on the same date for Using the most recent data available may involve reviewing data the LEA is preparing for submission to the California Longitudinal Pupil Achievement Data System (CALPADS) or data that the LEA has recently submitted to CALPADS. Because final 2020–2021 outcomes on some metrics may not be computable at the time the 2021–

The baseline data shall remain unchanged throughout the three-year LCAP.

Complete the table as follows:

- Metric: Indicate how progress is being measured using a metric.
- Baseline: Enter the baseline when completing the LCAP for 2021-22. As described above, the baseline is the most recent data associated with a metric. Indicate the school year to which the data applies, consistent with the instructions above
- with the instructions above Year 1 Outcome: When completing the LCAP for 2022-23, enter the most recent data available. Indicate the school year to which the data applies, consistent
- with the instructions above Year 2 Outcome: When completing the LCAP for 2023–24, enter the most recent data available. Indicate the school year to which the data applies, consistent
- with the instructions above. The 2024–25 LCAP will be the first year in the next three-year cycle. Completing this column will be part of the Annual Update for that Year 3 Outcome: When completing the LCAP for 2024–25, enter the most recent data available. Indicate the school year to which the data applies, consistent
- end of the 2023–24 LCAP year Desired Outcome for 2023-24: When completing the first year of the LCAP, enter the desired outcome for the relevant metric the LEA expects to achieve by the

Timeline for completing the "Measuring and Reporting Results" part of the Goal.

<b>€</b> Ω	in Enter information in this box when CAP completing the LCAP for <b>2024–25</b> . Leave blank until then.	Enter information in this box when completing the LCAP for <b>2023–24</b> . Leave blank until then.	Enter information in this box when completing the LCAP for 2022–23. Leave blank until then.	Enter information in this box when completing the LCAP for 2021–22.	Enter information in this box when completing the LCAP for <b>2021–22</b> .
Year 3 Outcome		Year 2 Outcome	Year 1 Outcome	Baseline	Metric

based on or reported through the relevant self-reflection tool for local indicators within the Dashboard academic content and performance standards), the LEA must identify a metric to use within the LCAP. For these state priorities, LEAs are encouraged to use metrics state priorities, in each LCAP year as applicable to the type of LEA. To the extent a state priority does not specify one or more metrics (e.g., implementation of state The metrics may be quantitative or qualitative; but at minimum, an LEA's LCAP must include goals that are measured using all of the applicable metrics for the related

Summary Section to address the requirements in California Code of Regulations, Title 5 [5 CCR] Section 15496(b) in the Increased or Improved Services Section of the an "N" for No. (Note: for each such action offered on an LEA-wide or schoolwide basis, the LEA will need to provide additional information in the Increased or Improved whether the action contributes to meeting the increase or improved services requirement as described in the Increased or Improved Services section using a "Y" for Yes or amount of expenditures associated with this action. Budgeted expenditures from specific fund sources will be provided in the summary expenditure tables. Indicate **Actions**: Enter the action number. Provide a short title for the action. This title will also appear in the expenditure tables. Provide a description of the action. Enter the total

specific actions in the LCAP related to, at a minimum, the language acquisition programs, as defined in EC Section 306, provided to students and professional development activities specific to English learners. Actions for English Learners: School districts, COEs, and charter schools that have a numerically significant English learner student subgroup must include

include specific actions in the LCAP designed to meet needs specific to Foster Youth students Actions for Foster Youth: School districts, COEs, and charter schools that have a numerically significant Foster Youth student subgroup are encouraged to

#### Goal Analysis:

#### Enter the LCAP Year

the prompts as instructed. Using actual annual measurable outcome data, including data from the Dashboard, analyze whether the planned actions were effective in achieving the goal. Respond to

Describe the overall implementation of the actions to achieve the articulated goal. Include a discussion of relevant challenges and successes experienced with the differs substantively from how it was described in the adopted LCAP implementation process. This must include any instance where the LEA did not implement a planned action or implemented a planned action in a manner that

- and a dollar-for-dollar accounting is not required Explain material differences between Budgeted Expenditures and Estimated Actual Expenditures. Minor variances in expenditures do not need to be addressed,
- increase transparency for stakeholders. LEAs are encouraged to use such an approach when goals include multiple actions and metrics that are not closely Grouping actions with metrics will allow for more robust analysis of whether the strategy the LEA is using to impact a specified set of metrics is working and group of actions within the goal in the context of performance on a single metric or group of specific metrics within the goal that are applicable to the action(s) to improve performance on all of the metrics associated with the goal. When responding to this prompt, LEAs may assess the effectiveness of a single action or Describe the effectiveness of the specific actions to achieve the articulated goal as measured by the LEA. In some cases, not all actions in a goal will be intended
- in the Dashboard or other local data, as applicable Describe any changes made to this goal, expected outcomes, metrics, or actions to achieve this goal as a result of this analysis and analysis of the data provided

# Increased or Improved Services for Foster Youth, English Learners, and Low-Income Students

#### urpose

A well-written Increased or Improved Services section provides stakeholders with a comprehensive description, within a single dedicated section, of how an LEA plans to increase or improved services for its unduplicated students as compared to all students and how LEA-wide or schoolwide actions identified for this purpose meet their ability to provide input. An LEA's description in this section must align with the actions included in the Goals and Actions section as contributing regulatory requirements. Descriptions provided should include sufficient detail yet be sufficiently succinct to promote a broader understanding of stakeholders to facilitate

# Requirements and Instructions

This section must be completed for each LCAP year

complete the section as required for the relevant LCAP year. Retain all prior year sections for each of the three years within the LCAP When developing the LCAP in year 2 or year 3, copy the "Increased or Improved Services" section and enter the appropriate LCAP year. Using the copy of the section,

services provided to all students in the LCAP year as calculated pursuant to 5 CCR Section 15496(a)(7) Percentage to Increase or Improve Services: Identify the percentage by which services for unduplicated pupils must be increased or improved as compared to the

apportioned on the basis of the number and concentration of unduplicated pupils for the LCAP year. Increased Apportionment based on the enrollment of Foster Youth, English Learners, and Low-Income Students: Specify the estimate of the amount of funds

#### Required Descriptions:

of foster youth, English learners, and low-income students were considered first, and (2) how these actions are effective in meeting the goals for these For each action being provided to an entire school, or across the entire school district or county office of education (COE), an explanation of (1) how the needs

the 2017–2020 LCAP, the LEA must determine whether or not the action was effective as expected, and this determination must reflect evidence of outcome data or actua For each action included in the Goals and Actions section as contributing to the increased or improved services requirement for unduplicated pupils and provided on an implementation to date. LEA-wide or schoolwide basis, the LEA must include an explanation consistent with 5 CCR Section 15496(b). For any such actions continued into the 2021–24 LCAP from

when the LEA explains how: Principally Directed and Effective: An LEA demonstrates how an action is principally directed towards and effective in meeting the LEA's goals for unduplicated students

- It considers the needs, conditions, or circumstances of its unduplicated pupils;
- The action, or aspect(s) of the action (including, for example, its design, content, methods, or location), is based on these considerations; and
- The action is intended to help achieve an expected measurable outcome of the associated goal

As such, the response provided in this section may rely on a needs assessment of unduplicated students

because enrolling students is not the same as serving students Conclusory statements that a service will help achieve an expected outcome for the goal, without an explicit connection or further explanation as to how, are not sufficient. Further, simply stating that an LEA has a high enrollment percentage of a specific student group or groups does not meet the increase or improve services standard

schoolwide actions to address this area of need in the following way For example, if an LEA determines that low-income students have a significantly lower attendance rate than the attendance rate for all students, it might justify LEA-wide or

After assessing the needs, conditions, and circumstances of our low-income students, we learned that the attendance rate of our low-income students is 7% lower than the attendance rate for all students. (Needs, Conditions, Circumstances [Principally Directed])

major causes of absenteeism, including lack of reliable transportation and food, as well as a school climate that does not emphasize the importance of attendance attendance rates. (Contributing Action(s)) Goal N, Actions X, Y, and Z provide additional transportation and nutritional resources as well as a districtwide educational campaign on the benefits of high In order to address this condition of our low-income students, we will develop and implement a new attendance program that is designed to address some of the

experiences of a socio-economically disadvantaged status, we expect that the attendance rate for our low-income students will increase significantly more than the because of the significantly lower attendance rate of low-income students, and because the actions meet needs most associated with the chronic stresses and average attendance rate of all other students. (Measurable Outcomes [Effective In]) These actions are being provided on an LEA-wide basis and we expect/hope that all students with less than a 100% attendance rate will benefit. However

schools, schoolwide and LEA-wide are considered to be synonymous principally directed to and effective in meeting its goals for unduplicated pupils in the state and any local priorities as described above. In the case of COEs and charter COEs and Charter Schools: Describe how actions included as contributing to meeting the increased or improved services requirement on an LEA-wide basis

## For School Districts Only:

# **Actions Provided on an LEA-Wide Basis:**

effective in meeting its goals for unduplicated pupils in the state and any local priorities as described above Unduplicated Percentage > 55%: For school districts with an unduplicated pupil percentage of 55% or more, describe how these actions are principally directed to and

effective in meeting its goals for unduplicated pupils in the state and any local priorities. Also describe how the actions are the most effective use of the funds to meet these goals for its unduplicated pupils. Provide the basis for this determination, including any alternatives considered, supporting research, experience, or educational Unduplicated Percentage < 55%: For school districts with an unduplicated pupil percentage of less than 55%, describe how these actions are principally directed to and

# Actions Provided on a Schoolwide Basis:

the funds on a schoolwide basis School Districts must identify in the description those actions being funded and provided on a schoolwide basis, and include the required description supporting the use of

unduplicated pupils in the state and any local priorities For schools with 40% or more enrollment of unduplicated pupils: Describe how these actions are principally directed to and effective in meeting its goals for its

and any local priorities principally directed to and how the actions are the most effective use of the funds to meet its goals for foster youth, English learners, and low-income students in the state For school districts expending funds on a schoolwide basis at a school with less than 40% enrollment of unduplicated pupils: Describe how these actions

"A description of how services for foster youth, English learners, and low-income students are being increased or improved by the percentage required."

improvement in services for unduplicated pupils as compared to the services the LEA provides to all students for the relevant LCAP year increased or improved services requirement. This description must address how these action(s) are expected to result in the required proportional increase or to grow services in quantity. Services are increased or improved by those actions in the LCAP that are included in the Goals and Actions section as contributing to the calculated as compared to the services provided for all students in the LCAP year. To improve services means to grow services in quality and to increase services means Consistent with the requirements of 5 CCR Section 15496, describe how services provided for unduplicated pupils are increased or improved by at least the percentage

#### **Expenditure Tables**

is entered into the Data Entry table. Do not enter data into the other tables. Complete the Data Entry table for each action in the LCAP. The information entered into this table will automatically populate the other Expenditure Tables. All information

The following expenditure tables are required to be included in the LCAP as adopted by the local governing board or governing body:

- Table 1: Actions
- Table 2: Total Expenditures
- Table 3: Contributing Expenditures
- Table 4: Annual Update Expenditures

The Data Entry table may be included in the LCAP as adopted by the local governing board or governing body, but is not required to be included

In the Data Entry table, provide the following information for each action in the LCAP for the relevant LCAP year:

- Goal #: Enter the LCAP Goal number for the action.
- Action #: Enter the action's number as indicated in the LCAP Goal.
- Action Title: Provide a title of the action.
- or groups Student Group(s): Indicate the student group or groups who will be the primary beneficiary of the action by entering "All", or by entering a specific student group

- included as contributing to meeting the increased or improved services Increased / Improved: Type "Yes" if the action is included as contributing to meeting the increased or improved services; OR, type "No" if the action is not
- If "Yes" is entered into the Contributing column, then complete the following columns:
- 0 upgrades the entire educational program of the LEA. An action that is schoolwide in scope upgrades the entire educational program of a single school. An action that is limited in its scope is an action that serves only one or more unduplicated student groups. Scope: The scope of an action may be LEA-wide (i.e. districtwide, countywide, or charterwide), schoolwide, or limited. An action that is LEA-wide in scope
- 0 unduplicated student groups for whom services are being increased or improved as compared to what all students receive Unduplicated Student Group(s): Regardless of scope, contributing actions serve one or more unduplicated student groups. Indicate one or more
- 0 Location: Identify the location where the action will be provided. If the action is provided to all schools within the LEA, the LEA must indicate "All Schools' If the action is provided to specific schools within the LEA or specific grade spans only, the LEA must enter "Specific Schools" or "Specific Grade Spans". Identify the individual school or a subset of schools or grade spans (e.g., all high schools or grades K-5), as appropriate.
- implemented. For example, an LEA might enter "1 Year", or "2 Years", or "6 Months Time Span: Enter "ongoing" if the action will be implemented for an indeterminate period of time. Otherwise, indicate the span of time for which the action will be
- Personnel Expense: This column will be automatically calculated based on information provided in the following columns:
- Total Personnel: Enter the total amount of personnel expenditures utilized to implement this action
- **Total Non-Personnel**: This amount will be automatically calculated.
- Transportation) i.e. base grant, grade span adjustment, supplemental grant, concentration grant, Targeted Instructional Improvement Block Grant, and Home-To-School **LCFF Funds**: Enter the total amount of LCFF funds utilized to implement this action, if any. LCFF funds include all funds that make up an LEA's total LCFF target
- Other State Funds: Enter the total amount of Other State Funds utilized to implement this action, if any.
- Local Funds: Enter the total amount of Local Funds utilized to implement this action, if any
- Federal Funds: Enter the total amount of Federal Funds utilized to implement this action, if any
- Total Funds: This amount is automatically calculated based on amounts entered in the previous four columns